# IoT Fundamentals: Networking Technologies, Protocols, and Use Cases for the Internet of Things

David Hanes, CCIE No. 3491 Gonzalo Salgueiro, CCIE No. 4541 Patrick Grossetete Robert Barton, CCIE No. 6660, CCDE No. 2013:6 Jerome Henry, CCIE No. 24750



800 East 96th Street

Indianapolis, Indiana 46240 USA

# IoT Fundamentals: Networking Technologies, Protocols, and Use Cases for the Internet of Things

David Hanes, CCIE No. 3491 Gonzalo Salgueiro, CCIE No. 4541 Patrick Grossetete Robert Barton, CCIE No. 6660, CCDE No. 2013:6 Jerome Henry, CCIE No. 24750

Copyright© 2017 Cisco Systems, Inc.

Published by: Cisco Press 800 East 96th Street Indianapolis, IN 46240 USA

All rights reserved. No part of this book may be reproduced or transmitted in any form or by any means, electronic or mechanical, including photocopying, recording, or by any information storage and retrieval system, without written permission from the publisher, except for the inclusion of brief quotations in a review.

Printed in the United States of America

First Printing June 2017

Library of Congress Control Number: 2017937632

ISBN-13: 978-1-58714-456-1

ISBN-10: 1-58714-456-5

# Warning and Disclaimer

This book is designed to provide information about the core technologies that make up the Internet of Things, IoT. Every effort has been made to make this book as complete and as accurate as possible, but no warranty or fitness is implied.

The information is provided on an "as is" basis. The authors, Cisco Press, and Cisco Systems, Inc. shall have neither liability nor responsibility to any person or entity with respect to any loss or damages arising from the information contained in this book or from the use of the discs or programs that may accompany it.

The opinions expressed in this book belong to the author and are not necessarily those of Cisco Systems, Inc.

# **Trademark Acknowledgments**

All terms mentioned in this book that are known to be trademarks or service marks have been appropriately capitalized. Cisco Press or Cisco Systems, Inc., cannot attest to the accuracy of this information. Use of a term in this book should not be regarded as affecting the validity of any trademark or service mark.

# Special Sales

For information about buying this title in bulk quantities, or for special sales opportunities (which may include electronic versions; custom cover designs; and content particular to your business, training goals, marketing focus, or branding interests), please contact our corporate sales department at corpsales@pearsoned.com or (800) 382-3419.

For government sales inquiries, please contact governmentsales@pearsoned.com.

For questions about sales outside the U.S., please contact intlcs@pearson.com.

# **Feedback Information**

At Cisco Press, our goal is to create in-depth technical books of the highest quality and value. Each book is crafted with care and precision, undergoing rigorous development that involves the unique expertise of members from the professional technical community.

Readers' feedback is a natural continuation of this process. If you have any comments regarding how we could improve the quality of this book, or otherwise alter it to better suit your needs, you can contact us through email at feedback@ciscopress.com. Please make sure to include the book title and ISBN in your message.

We greatly appreciate your assistance.

Editor-in-Chief: Mark Taub	Copy Editor: Kitty Wilson	
Product Line Manager: Brett Bartow	Technical Editors: Robb Henshaw, Samuel Pasquier	
Business Operation Manager, Cisco Press: Ronald Fligge Executive Editor: Mary Beth Ray	Editorial Assistant: Vanessa Evans	
	Cover Designer: Chuti Prasertsith	
	Composition: codeMantra	
Managing Editor: Sandra Schroeder	Indexer: Cheryl Lenser	
Development Editor: Eleanor Bru	Proofreader: Sasirekha Durairajan	
Project Editor: Mandie Frank	rooncader. Sastekna Duranajan	

...... cisco

Americas Headquarters Cisco Systems, Inc. San Jose, CA Asia Pacific Headquarters Cisco Systems (USA) Pte. Ltd. Singapore Europe Headquarters Cisco Systems International BV Amsterdam, The Netherlands

Cisco has more than 200 offices worldwide. Addresses, phone numbers, and fax numbers are listed on the Cisco Website at www.cisco.com/go/offices.

Gisco and the Cisco logo are trademarks or registered trademarks of Cisco and/or its affiliates in the U.S. and other countries. To view a list of Cisco trademarks, go to this URL: www.cisco.com/go/trademarks. Third party trademarks mentioned are the property of their respective owners. The use of the word partner on timply a partnership relationship between Cisco and any other company (110R)

# **About the Authors**

**David Hanes**, CCIE No. 3491, is a Technical Leader specializing in IoT and working in Cisco Technical Services as part of the Cloud Support Technical Assistance Center (TAC). With experience in the incubation of new technologies, he is currently leading the TAC support effort for Cisco's IoT cloud solutions. He also has technical expertise in the areas of collaboration and cognitive computing.

David has multiple patents issued and pending in the areas of IoT and collaboration. He is an active participant in the SIP Forum and in the IETF as an RFC contributor and author. David has written and contributed to various industry publications and white papers and is a coauthor of the Cisco Press book *Fax*, *Modem*, *and Text for IP Telephony*. He has spoken at industry and technical conferences worldwide and has been honored as a Hall of Fame speaker by Cisco Live.

Since joining Cisco in 1997, David has worked as a TAC engineer for the WAN, WAN Switching, and Multiservice Voice teams; as a team lead for the Multiservice Voice team; as an escalation engineer covering a variety of VoIP technologies; and as a field trial support engineer. Prior to working at Cisco, David was a systems engineer for Sprint, where he gained his first computer networking experience working on the Frame Relay and X.25 protocols. He holds a degree in electrical engineering from North Carolina State University.

**Gonzalo Salgueiro**, CCIE No. 4541, is a Principal Engineer in Technical Services, working on several emerging technologies and the services opportunities they offer. Gonzalo has spent more than 20 years at Cisco, establishing himself as a subject matter expert, innovator, and industry thought leader in various technologies, including Collaboration, ML/AI, Cloud, and IoT.

Gonzalo is an established member of numerous industry organizations and is a regular presenter and distinguished speaker at a variety of technical industry conferences and Cisco events around the world. He currently holds various industry leadership roles, including serving as a member of the Board of Directors of the SIP Forum, co-chair of the INSIPID and SIPBRANDY IETF working groups, member of the IoT Directorate in the IETF, and co-chair of the WebRTC Task Group, IPv6 Task Group, and FoIP Task Group in the SIP Forum. He is an active contributor to various industry organizations and standardization activities.

Gonzalo co-authored the Cisco Press book *Fax, Modem, and Text for IP Telephony*. He has also co-authored 24 IETF RFCs, 4 IEEE papers, 4 ITU contributions, and numerous industry and academic research papers on a variety of different technical topics. He is also coinventor of 65+ patents (issued and pending) and has contributed to various interop and open source development efforts. Gonzalo received a master's degree in physics from the University of Miami.

**Patrick Grossetete** is a Distinguished Engineer, Technical Marketing, working on field communication architecture and design (IEEE 802.15.4g/e RF, IEEE 1901.2a PLC, LoRaWAN, IPv6, 6LoWPAN, RPL, ...) in the Cisco Internet of Things Connected Group.

He joined Cisco through its acquisition of Arch Rock, where he was Director of Product Management and Customer Solutions, focusing on IPv6-based wireless sensor network technology for smart grid, energy, and environmental optimization applications.

Previously, Patrick led a product management team at Cisco, responsible for a suite of Cisco IOS software technologies, including IPv6 and IP Mobility. Patrick regularly speaks at conferences and industry events, including the IPv6 Forum, which he joined in 1999 as a Cisco representative. Patrick also acts as reviewer on European Commission–sponsored projects, including GEANT and ENVIROFI.

Patrick is coauthor of the books *Global IPv6 Strategies* and *Deploying IPv6 Networks*, published by Cisco Press, as well as several white papers, such as *Unified Field Area Network Architecture for Distribution Automation* (2014) and *IPv6 Architecture for Field Area Networks* (2012). In June 2003, he received the IPv6 Forum Internet Pioneer Award at the San Diego Summit, and he is an IPv6 Forum Fellow. Before his days at Cisco and Arch Rock, he worked at Digital Equipment Corporation as a consulting engineer and was involved with network design and deployment. He received a degree in computer science from the Control Data Institute, Paris, France.

**Rob Barton**, CCIE No. 6660 (R&S and Security), CCDE No. 2013:6, is a Principal Systems Engineer working in Cisco's Digital Transformation and Innovation organization. Rob is a registered professional engineer (P.Eng) and has worked in the IT industry for more than 20 years, the last 17 of which have been at Cisco. Rob graduated from the University of British Columbia with a degree in engineering physics, where he specialized in computer and radio communications. Rob's areas of interest include wireless communications, IPv6, IoT, and industrial control systems. Rob coauthored the Cisco Press book *End-to-End QoS*, 2nd edition. He resides in Vancouver, Canada, with his wife and two children.

Jerome Henry, CCIE No. 24750, is a Principal Engineer in the Enterprise Infrastructure and Solutions Group at Cisco systems. Jerome has more than 15 years' experience teaching technical Cisco courses in more than 15 countries and 4 languages, to audiences ranging from bachelor's degree students to networking professionals and Cisco internal system engineers. Focusing on his wireless and networking experience, Jerome joined Cisco in 2012. Before that time, he was consulted and taught heterogeneous networks and wireless integration with the European Airespace team, which was later acquired by Cisco to become their main wireless solution. He then spent several years with a Cisco Learning partner, developing networking courses and working on training materials for emerging technologies.

Jerome is a certified wireless networking expert (CWNE No. 45) and has developed multiple Cisco courses and authored several wireless books and video courses. Jerome is also a member of the IEEE, where he was elevated to Senior Member in 2013, and also participates with Wi-Fi Alliance working groups, with a strong focus on IoT and low power. With more than 10,000 hours in the classroom, Jerome was awarded the IT Training Award Best Instructor silver medal. He is based in Research Triangle Park, North Carolina.

# **Chapter Contributors**

The authors would like to thank the following people for their content contributions and industry expertise in the following chapters:

### Security (Chapter 7):

Robert Albach, Senior Product Manager, Cisco Industrial Security Portfolio

Rik Irons-McLean, Energy Solutions Architecture Lead, Cisco

#### Data Analytics (Chapter 8):

Brian Sak, CCIE No. 14441, Technical Solutions Architect, Big Data Analytics, Cisco

Kapil Bakshi, Distinguished Systems Engineer, Big Data and Cloud Computing, US Public Sector

#### Manufacturing (Chapter 9):

Brandon Lackey, Technology Entrepreneur and Co-Founder, DronePilots Network

Ted Grevers, Engineering Manager, Cisco IoT Vertical Solutions

### Oil and Gas (Chapter 10):

Willy Fotso Guifo, Senior Manager IoT Services, Global Business Lead for the Oil and Gas Vertical, Cisco

Dimitrios Tasidis, Solutions Architect, IoT Services Technical Lead for the Oil and Gas Vertical, Cisco

### Smart and Connected Cities (Chapter 12):

Munish Khetrapal, Director of Business Development, Smart + Connected Cities group, Cisco

Prachi Goel, Program Analyst, Smart + Connected Cities Solutions Management, Cisco

#### Mining (Chapter 14):

Lyle Tanner, Customer Solutions Architect, Cisco

### Public Safety (Chapter 15):

Kevin Holcomb, Technical Marketing Engineer, IoT Vertical Solutions, Cisco

Kevin McFadden, Vertical Solutions Architect, Cisco

# **About the Technical Reviewers**

**Robb Henshaw** is the head of Global Communications, IoT Cloud, at Cisco Jasper. Robb was previously the senior director of Global Communications for Jasper, a global IoT platform leader that was acquired by Cisco in March 2016. Prior to working at Jasper, Rob spent 15 years establishing and running global communications programs for mobile and wireless companies, including Airespace (acquired by Cisco), Proxim Wireless, and SugarSync (acquired by J2 Global).

**Samuel Pasquier** is head of Product Management for the IoT Connectivity portfolio in the Enterprise Networking Group (ENG) at Cisco. Based in San Jose, California, he is responsible for working closely with both the sales team and the engineering team to develop and execute the product strategy and roadmap for the entire IoT Connectivity portfolio, as well as the Cisco fog computing software solution (IOx).

Samuel has been with Cisco Systems since 2004. He spent six years on the Catalyst 6500 engineering team as a software technical leader. He designed, implemented, and sustained several key infrastructure features on the platform. Thanks to that previous experience, Samuel has a very deep understanding of software development and architecture. He was the product line manager for the Catalyst 6500/6800 and led the team of product managers that completed a full refresh of the Catalyst 6500 Portfolio with the launch of Catalyst 6800.

Prior to his current role, Samuel was leading the team of product managers defining the roadmap for the Catalyst Fixed Access Switches Portfolio (Catalyst 2960-X, 3750, 3650, and 3850).

Samuel holds a master's degree in computer science from *Ecole pour l'informatique et les techniques avancees* (EPITA) in France. He is a regular speaker at network industry events.

# **Dedications**

# From David Hanes:

To my loving wife, Holly, my best friend, inspiration, and biggest fan, whose unconditional love, support, and selflessness are the foundation for all the successes and achievements in my life, and to my amazing children, Haley, Hannah, and Kyle, who are true joys and blessings and ensure that my life never has a dull moment.

I would also like to dedicate this book to my wonderful parents—to my Dad for instilling in me a love of learning and always challenging me to push to new heights, and to my Mom for providing the encouragement and confidence to reach those heights.

# From Gonzalo Salgueiro:

This book is dedicated to my family. First and foremost, to my loving wife and best friend, Becky, who is my inspiration and makes every day a dream come true. It's always been you—then, now, and forever. To our four amazing children: Alejandro, Sofia, Gabriela, and Mateo. They fill my life with immeasurable joy, wonder, and purpose. I love you all.

I also dedicate this book to my parents, Alberto and Elena, who are my inspiration and to whom I owe everything for all that I am today. I simply don't have the words to express my eternal gratitude for all you have sacrificed and given on my behalf.

Finally, I dedicate this book to my grandmother, Nelida, whom we tragically lost this past year. Only recently have I realized the extent to which my life is filled with the fingerprints of her kindness and grace.

# From Patrick Grossetete:

To Mya and all new generations that will live with the Internet of Things.

# From Rob Barton:

First, I would like to dedicate this book to my beautiful wife, Loretta. You have been my biggest supporter and cheerleader and have taught me so much over the past 20 years. Without your unending encouragement (not to mention your extreme patience and will-ingness to share my time with another book project), this undertaking would never have happened. Thanks to your loving support, I find myself in a position where I can pass on what I have learned to the next generation of Internet engineers. 너무 사랑해요.

I also want to dedicate this book to my parents, Richard and Peggy. It's thanks to mom and dad that I began to develop my interest in science and engineering, beginning with my first Lego set when I was four years old, down to the many hours Dad and I spent discussing physics and calculus and watching *The Mechanical Universe* together when I was a teenager.

I love you all so much!

# From Jerome Henry:

This book is dedicated to my children, Ines and Hermes. Your curious minds stimulate my research every day.

# Acknowledgments

We would like to acknowledge the following people, who helped us complete this project.

Michael Boland: Michael, your suggestions and industry expertise in mining were an incredible asset in the development of this book. We truly appreciate your time, thoughtfulness, and clear suggestions!

Maik Seewald: Maik, you are a true Internet engineer! Your assistance and suggestions helped clarify the utilities industry's direction on standards and protocols, helping make our book as up-to-date as possible.

**Rick Geiger:** Rick, you are one of the top utility experts in the world. Thanks for your help and suggestions on the utilities chapter.

Ken Batke: Thanks for your contribution and guidance of the utilities section. Your feedback was much appreciated.

Mahyar Khosravi: Mahyar, thanks for lending us your expertise in the oil and gas industry and all the feedback and suggestions to the oil and gas chapter.

**Dave Cronberger:** Huge thanks go out to Dave for his excellent guidance and feedback on the book. Dave, you're never shy to tell someone the straightforward advice they need and bring them back on track. Your reviews and feedback on the manufacturing section were invaluable!

**Kyle Connor and Barb Rigel:** Thanks, Kyle and Barb, for your very thorough reviews and feedback on the transportation section. Your guidance and insights on the state of this quickly transforming industry were an incredible help to our team.

Eleanor Bru: Ellie was our development editor on this project, and it was an absolute pleasure working with her. Thanks for your dedication and patience and for making the review process go so well.

Mary Beth Ray: We'd also like to send out a big thanks to Mary Beth for keeping us on track and supporting us all the way through this challenging project and ensuring that we had everything we needed to bring the book to completion.

Mandie Frank: As our project editor, Mandie tied up all the loose ends and helped us put the finishing touches on this book. Thanks, Mandie, for all your help in guiding us to the finish line!

**Kitty Wilson:** As our copyeditor, we thank you for the long hours you contributed in making the final edits to our text. Your meticulous attention to detail is greatly appreciated.

We would also like to acknowledge our management teams for their unwavering support and understanding as we worked long hours to meet the many deadlines associated with a publication such as this.

David would like to give a special thanks to Marty Martinez, Rob Taylor, Jitendra Lal, and Shane Kirby, for their guidance and support.

Gonzalo would like to thank the TS leadership team, especially Marc Holloman, Marty Martinez, and Tom Berghoff. This book wouldn't have been possible without their unwavering encouragement, belief, and support.

Patrick thanks the product management and engineering team from the IoT Connected Business Unit for their support and tireless efforts in making IoT products real.

Jerome would like to give a special thanks to Matt MacPherson, for sharing his wisdom and vision on the convergence of enterprise, 5G, and IoT.

Rob would also like to express his thanks to his leadership team, including Dr. Rick Huijbregts and Bernadette Wightman, for their strong support and backing during this project. Your focus on innovation is at the heart of the digital transformation revolution and has inspired much of the wisdom woven throughout the pages of this book.

# **Contents at a Glance**

Foreword xxvi

Introduction xxviii

- Part I Introduction to IoT 1
- Chapter 1 What Is IoT? 3
- Chapter 2 IoT Network Architecture and Design 27
- Part II Engineering IoT Networks 73
- Chapter 3 Smart Objects: The "Things" in IoT 75
- Chapter 4 Connecting Smart Objects 95
- Chapter 5 IP as the IoT Network Layer 149
- Chapter 6 Application Protocols for IoT 177
- Chapter 7 Data and Analytics for IoT 205
- Chapter 8 Securing IoT 245
- Part III IoT in Industry 275
- Chapter 9 Manufacturing 277
- Chapter 10 Oil and Gas 309
- Chapter 11 Utilities 345
- Chapter 12 Smart and Connected Cities 385
- Chapter 13 Transportation 413
- Chapter 14 Mining 449
- Chapter 15 Public Safety 483

Index 517

# Contents

Foreword xxvi Introduction xxviii Part I Introduction to IoT 1 Chapter 1 What Is IoT? 3 Genesis of IoT 4 IoT and Digitization 6 IoT Impact 7 Connected Roadways 8 Connected Factory 12 Smart Connected Buildings 15 Smart Creatures 19 Convergence of IT and OT 21 IoT Challenges 23 Summary 24 References 24 Chapter 2 IoT Network Architecture and Design 27 Drivers Behind New Network Architectures 28 Scale 30 Security 31 Constrained Devices and Networks 32 Data 32 Legacy Device Support 32 Comparing IoT Architectures 33 The oneM2M IoT Standardized Architecture 33 The IoT World Forum (IoTWF) Standardized Architecture 35 Layer 1: Physical Devices and Controllers Layer 36 Layer 2: Connectivity Layer 36 Layer 3: Edge Computing Layer 37 Upper Layers: Layers 4–7 38 IT and OT Responsibilities in the IoT Reference Model 38 Additional IoT Reference Models 39 A Simplified IoT Architecture 40 The Core IoT Functional Stack 43 Layer 1: Things: Sensors and Actuators Layer 44 Layer 2: Communications Network Layer 46

	Access Network Sublayer 48 Gateways and Backhaul Sublayer 54 Network Transport Sublayer 56 IoT Network Management Sublayer 58 Layer 3: Applications and Analytics Layer 59 Analytics Versus Control Applications 59 Data Versus Network Analytics 60 Data Analytics Versus Business Benefits 61 Smart Services 62 IoT Data Management and Compute Stack 63 Fog Computing 65 Edge Computing 68 The Hierarchy of Edge, Fog, and Cloud 68 Summary 70 References 71	
Part II	Engineering IoT Networks 73	
Chapter 3	<ul> <li>Smart Objects: The "Things" in IoT 75</li> <li>Sensors, Actuators, and Smart Objects 76</li> <li>Sensors 76</li> <li>Actuators 81</li> <li>Micro-Electro-Mechanical Systems (MEMS) 83</li> <li>Smart Objects 84</li> <li>Smart Objects: A Definition 85</li> <li>Trends in Smart Objects 87</li> <li>Sensor Networks 87</li> <li>Wireless Sensor Networks (WSNs) 88</li> <li>Communication Protocols for Wireless Sensor Networks</li> <li>Summary 93</li> </ul>	92
Chapter 4	Connecting Smart Objects 95 Communications Criteria 96 Range 96 Frequency Bands 98 Power Consumption 101 Topology 102	

Data Rate and Throughput 104 Latency and Determinism 105 Overhead and Payload 106 IoT Access Technologies 107 IEEE 802.15.4 108 Standardization and Alliances 108 Physical Layer 113 MAC Layer 114 Topology 116 Security 116 Competitive Technologies 117 IEEE 802.15.4 Conclusions 118 IEEE 802.15.4g and 802.15.4e 118 Standardization and Alliances 119 Physical Layer 120 MAC Layer 121 Topology 123 Security 123 Competitive Technologies 124 IEEE 802.15.4g and 802.15.4e Conclusions 124 IEEE 1901.2a 124 Standardization and Alliances 125 Physical Layer 126 MAC Layer 127 Topology 128 Security 128 Competitive Technologies 129 IEEE 1901.2a Conclusions 129 IEEE 802.11ah 130 Standardization and Alliances 130 Physical Layer 131 MAC Layer 131 Topology 132 Security 133 Competitive Technologies 133 IEEE 802.11ab Conclusions 133

LoRaWAN 134 Standardization and Alliances 134 Physical Layer 135 MAC Layer 136 Topology 138 Security 139 Competitive Technologies 140 LoRaWAN Conclusions 141 NB-IoT and Other LTE Variations 142 Standardization and Alliances 142 LTE Cat 0 143 LTE-M 143 NB-IoT 144 Topology 146 Competitive Technologies 146 NB-IoT and Other LTE Variations Conclusions 146 Summary 146

### Chapter 5 IP as the IoT Network Layer 149

The Business Case for IP 150 The Key Advantages of Internet Protocol 150 Adoption or Adaptation of the Internet Protocol 152 The Need for Optimization 154 Constrained Nodes 155 Constrained Networks 156 IP Versions 157 Optimizing IP for IoT 159 From 6LoWPAN to 6Lo 159 Header Compression 161 Fragmentation 162 Mesh Addressing 163 Mesh-Under Versus Mesh-Over Routing 163 6Lo Working Group 164 6TiSCH 165 RPL 167 Objective Function (OF) 170 Rank 170

RPL Headers 170
Metrics 171
Authentication and Encryption on Constrained Nodes 173
ACE 173
DICE 173
Profiles and Compliances 174
Internet Protocol for Smart Objects (IPSO) Alliance 174
Wi-SUN Alliance 174
Thread 174
IPv6 Ready Logo 175
Summary 175

#### Chapter 6 Application Protocols for IoT 177

The Transport Layer 178
IoT Application Transport Methods 180

Application Layer Protocol Not Present 180
SCADA 182
A Little Background on SCADA 182
Adapting SCADA for IP 183
Tunneling Legacy SCADA over IP Networks 185
SCADA Protocol Translation 187
SCADA Transport over LLNs with MAP-T 188
Generic Web-Based Protocols 189
IoT Application Layer Protocols 191
CoAP 191
Message Queuing Telemetry Transport (MQTT) 196

### Chapter 7 Data and Analytics for IoT 205

An Introduction to Data Analytics for IoT 206 Structured Versus Unstructured Data 207 Data in Motion Versus Data at Rest 209 IoT Data Analytics Overview 209 IoT Data Analytics Challenges 211
Machine Learning 212 Machine Learning Overview 212 Supervised Learning 213 Unsupervised Learning 214

Neural Networks 215 Machine Learning and Getting Intelligence from Big Data 218 Predictive Analytics 220 Big Data Analytics Tools and Technology 220 Massively Parallel Processing Databases 222 NoSQL Databases 223 Hadoop 224 YARN 226 The Hadoop Ecosystem 227 Apache Kafka 227 Lambda Architecture 229 Edge Streaming Analytics 230 Comparing Big Data and Edge Analytics 231 Edge Analytics Core Functions 232 Distributed Analytics Systems 235 Network Analytics 236 Flexible NetFlow Architecture 238 FNF Components 239 Flexible NetFlow in Multiservice IoT Networks 241 Summary 242 References 243 Securing IoT 245 A Brief History of OT Security 246 Common Challenges in OT Security 249 Erosion of Network Architecture 249 Pervasive Legacy Systems 250 Insecure Operational Protocols 250 Modbus 251 DNP3 (Distributed Network Protocol) 252 ICCP (Inter-Control Center Communications Protocol) 252 OPC (OLE for Process Control) 252 International Electrotechnical Commission (IEC) Protocols 253 Other Protocols 253 Device Insecurity 254 Dependence on External Vendors 255 Security Knowledge 256

Chapter 8

	How IT and OT Security Practices and Systems Vary 256
	The Purdue Model for Control Hierarchy 257
	OT Network Characteristics Impacting Security 259
	Security Priorities: Integrity, Availability, and Confidentiality 261
	Security Focus 261
	Formal Risk Analysis Structures: OCTAVE and FAIR 262
	OCTAVE 262
	FAIR 265
	The Phased Application of Security in an Operational Environment 266
	Secured Network Infrastructure and Assets 266
	Deploying Dedicated Security Appliances 269
	Higher-Order Policy Convergence and Network Monitoring 272
	Summary 274
Part III	loT in Industry 275
Chapter 9	Manufacturing 277
	An Introduction to Connected Manufacturing 278
	An IoT Strategy for Connected Manufacturing 279
	Business Improvements Driven Through IoT 281
	An Architecture for the Connected Factory 282
	Industrial Automation and Control Systems Reference Model 282
	The CPwE Reference Model 284
	CPwE Resilient Network Design 286
	Resilient Ethernet Protocol (REP) 287
	Business Value of Resiliency in Converged Networks 289
	CPwE Wireless 289
	CPwE Wireless Network Architecture 290
	Real-Time Location System (RTLS) 292
	Industrial Automation Control Protocols 293
	EtherNet/IP and CIP 293
	PROFINET 294
	The PROFINET Architecture 296
	Media Redundancy Protocol (MRP) 297
	Modbus/TCP 298
	Connected Factory Security 299
	A Holistic Approach to Industrial Security 299
	Network Address Translation in the Factory 300

The Industrial DMZ 302 Factory Security Identity Services 303 Edge Computing in the Connected Factory 304 Connected Machines and Edge Computing 304 Summary 307 References 307

### Chapter 10 Oil and Gas 309

An Introduction to the Oil and Gas Industry 310 Defining Oil and Gas 310 The Oil and Gas Value Chain 313 Current Trends in the Oil and Gas Industry 314 Industry Key Challenges as Digitization Drivers 316 IoT and the Oil and Gas Industry 319 Improving Operational Efficiency 321 The Purdue Model for Control Hierarchy in Oil and Gas Networks 321 Oil and Gas Use Cases for IoT 323 The Connected Pipeline 324 The Connected Refinery 326 IoT Architectures for Oil and Gas 326 Control Room Networks for Oil and Gas 327 Wired Networks for Oil and Gas 328 Wireless Networks for Oil and Gas 328 Wireless Use Cases in the Oil and Gas Industry 332 Mobile Process Control Network Operator 332 Plant Turnaround 333 The Risk Control Framework for Cybersecurity in IoT 335 Securing the Oil and Gas PCN: Background 337 Securing the Oil and Gas PCN: Use Cases and Requirements 338 Real-Time Asset Inventory 338 Remote Access Control 339 Patch Management 340 Antivirus (AV) Management 341 Security Intelligence and Anomaly Detection 341 Data Analytics for Predictive Asset Monitoring 341 Summary 342 References 343

### Chapter 11 Utilities 345

An Introduction to the Power Utility Industry 347 The IT/OT Divide in Utilities 348 The GridBlocks Reference Model 350 GridBlocks: An 11-Tiered Reference Architecture 352 The Primary Substation GridBlock and Substation Automation 356 SCADA 357 IEC 61850: The Modernization of Substation Communication Standards 358 IEC 61850 Station Bus 359 IEC 61850 Process Bus 360 Migration to IEC 61850 361 Network Resiliency Protocols in the Substation 362 Parallel Redundancy Protocol 362 High-Availability Seamless Redundancy 363 System Control GridBlock: The Substation WAN 364 Defining Teleprotection 364 Distance Protection 364 Current Differential (87L) Protection 365 Designing a WAN for Teleprotection 367 The Field Area Network (FAN) GridBlock 369 Advanced Metering Infrastructure 371 Other Use Cases 373 Demand Response 374 Distribution Automation 375 Securing the Smart Grid 377 NERC CIP 378 Smart Grid Security Considerations 380 The Future of the Smart Grid 381 Summary 382 References 383 Chapter 12 Smart and Connected Cities 385 An IoT Strategy for Smarter Cities 386 Vertical IoT Needs for Smarter Cities 386 Global vs. Siloed Strategies 389 Smart City IoT Architecture 390 Street Layer 391

City Layer 394 Data Center Layer 395 Services Layer 397 On-Premises vs. Cloud 398 Smart City Security Architecture 398 Smart City Use-Case Examples 401 Connected Street Lighting 401 Connected Street Lighting Solution 401 Street Lighting Architecture 402 Smart Parking 404 Smart Parking Use Cases 404 Smart Parking Architecture 405 Smart Traffic Control 407 Smart Traffic Control Architecture 408 Smart Traffic Applications 408 Connected Environment 409 The Need for a Connected Environment 409 Connected Environment Architecture 410 Summary 411 References 412

#### Chapter 13 Transportation 413

Transportation and Transports 413 Transportation Challenges 415 Roadways 415 Mass Transit 416 Rail 417 Challenges for Transportation Operators and Users 418 IoT Use Cases for Transportation 420 Connected Cars 421 Connected Fleets 422 Infrastructure and Mass Transit 422 An IoT Architecture for Transportation 427 IoT Technologies for Roadways 427 Bluetooth 427 Cellular/LTE 428 An Introduction to DSRC and WAVE 428 DSRC/WAVE Protocol and Architecture 432

Connected Roadways Network Architecture 434 *Connected Fleet Architecture 436 Connected Roadways Security 439* Extending the Roadways IoT Architecture to Bus Mass Transit 440 *Mass Transit Security 441* Extending Bus IoT Architecture to Railways 442 *Connected Stations 446 Connected Train Security 447* Summary 447 References 448

#### Chapter 14 Mining 449

Mining Today and Its Challenges 451 Scale 451 Safety 455 Environment 455 Security 456 Volatile Markets 456 Challenges for IoT in Modern Mining 456 The OT Roles in Mining 456 Connectivity 457 An IoT Strategy for Mining 459 Improved Safety and Location Services 459 Driver Safety 460 Weather and Lightning 461 Slope Monitoring 461 Location Services 461 Hazardous Gas Detection 462 Environmental Monitoring 463 Improved Efficiencies 464 Improved Collaboration 465 IoT Security for Mining 466 An Architecture for IoT in Mining 467 IEEE 802.11 as the IoT Access Layer 468 802.11 Outdoor Wireless Mesh 468 802.11 Wireless Mesh Backhaul Considerations 470 Wi-Fi Clients 472 Antenna Considerations for Wireless Mesb 473

4G/LTE 474 Wireless in Underground Mining 475 Industrial Wireless 476 Isolated vs. Connected Mine Networks 476 Core Network Connectivity 478 Network Design Consideration for Mining Applications 479 Data Processing 480 Summary 481

### Chapter 15 Public Safety 483

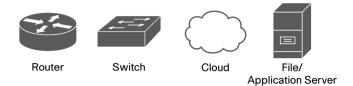
Overview of Public Safety 484 Public Safety Objects and Exchanges 484 Public and Private Partnership for Public Safety IoT 486 Public Safety Adoption of Technology and the IoT 488 An IoT Blueprint for Public Safety 489 Mission Continuum 489 Mission Fabric 490 Inter-agency Collaboration 491 Emergency Response IoT Architecture 493 Mobile Command Center 494 Network and Security Services 495 Compute and Applications Services 499 Mobile Vehicles: Land, Air, and Sea 501 Network and Security Services 502 Compute and Applications Services 504 IoT Public Safety Information Processing 506 School Bus Safety 508 Bus Location and Student Onboarding/Offboarding 508 Driver Behavior Reporting 510 Diagnostic Reporting 511 Video Surveillance 511 Student Wi-Fi 513 Push-to-Talk Communication 513 School Bus Safety Network Architecture 513 Summary 514 Reference 515 Index 517

# **Reader Services**

**Register your copy** at www.ciscopress.com/title/ISBN for convenient access to downloads, updates, and corrections as they become available. To start the registration process, go to www.ciscopress.com/register and log in or create an account.<sup>\*</sup> Enter the product ISBN 9781587144561 and click Submit. Once the process is complete, you will find any available bonus content under Registered Products.

\* Be sure to check the box saying that you would like to hear from us to receive exclusive discounts on future editions of this product.

# **Icons Used in This Book**



# **Command Syntax Conventions**

The conventions used to present command syntax in this book are the same conventions used in the IOS Command Reference. The Command Reference describes these conventions as follows:

- Boldface indicates commands and keywords that are entered literally as shown. In actual configuration examples and output (not general command syntax), boldface indicates commands that are manually input by the user (such as a show command).
- *Italic* indicates arguments for which you supply actual values.
- Vertical bars () separate alternative, mutually exclusive elements.
- Square brackets ([]) indicate an optional element.
- Braces ({ }) indicate a required choice.
- Braces within brackets ([{ }]) indicate a required choice within an optional element.

# Foreword

Greetings from the past. I am writing this foreword in what is for you the bygone technological era of February 2017. Back then (or now, to me), most cars still had human drivers. We still needed traffic lights, and most of those lights ran on timers, completely blind to the traffic on the streets. As I write this, most residential utility meters are mechanical, and utility workers have to walk from house to house to get readings. The vast majority of toasters can't tweet.

I joined Cisco in 2013 and became the company's Internet of Things leader in 2015. The scope and velocity of the technological change my team sees is immense—so much so that book forewords can have a short shelf life.

But we can prepare for the changes and opportunities that are coming at us. We will have to use different tools from the ones we used to build the current Internet. We need a rock-solid understanding of the fundamentals of the Internet of Things: Where we are today, the challenges we face, and where those opportunities lie. Cisco's most knowledgeable engineers and top technical talent wrote this book so we could build toward this future together.

# Where Things Are

I expect this book to be a useful tool for you, even if you don't pick it up until 2020, when the number of "Internet of Things" (if we still call it that) devices might have reached 50 billion, from a paltry 6.4 billion in 2016. Manufacturing plants will be smarter and more efficient than they've ever been, thanks to their capabilities to process, share, and react to sensor information and other data. Complex machines like cars will be comprehensively metered, down to the component level, with their massive data streams fanning out into vast analytics systems that serve life-safety, ecological, and financial services—and even the manufacturing plants that made them—in real time. The things will become so smart—tractors, teacups, tape measures—that the product companies will be transformed into services companies.

It will have been the biggest technology transition the world has ever seen.

Currently, the networking protocols to collect and collate and analyze and transmit that data are still evolving—fast. We have a robust and stable Internet, but it was built to connect people and general-purpose computers, not billions of highly specialized devices sending out constant streams of machine data.

Our global network is designed to mimic point-to-point connectivity, and it is, for the most part, neutral to the devices that connect to it and to the types of data they are designed to send and receive. Currently, several companies, including Cisco, are coming up with ways to add a layer of mediation between the billions of devices coming online and the data and analytical warehouses that will be the repositories of their data for business and other applications. (We call this layer "the edge," for now.)

Since a lot of the data and telemetry that devices create will need to be sent wirelessly, we're also doing what we can to improve the reliability and speed of data transfer, as well as to lower its latency and the power it takes to send each bit. There are several emerging wireless standards in this race. And in a few years, there will still be several—because different types of devices and applications will need different things from their wireless systems. Currently, the mobile carriers are the big players that are being joined by the largest consumers of data services, like the energy and transportation companies. The next few years are going to see a lot of competition and innovation as old and new companies compete to be the transporters of all this information.

We're also working to make sure that IoT devices themselves can strengthen the security of the networks they use. Right now (in your past), the network itself has very limited knowledge of what types of data it should be sending and what it should not be. Devices can get hijacked to attack other devices—or the network itself. By the time you read this, I am confident that this security problem along with other IoT challenges, such as scalability and interoperability issues, will be closer to getting solved. This book will help us get there. It is an educational resource that captures the fundamentals of IoT in a coherent and comprehensive manner. IoT is poised to change our world, and this book provides the necessary foundation for understanding and navigating the shifting IoT landscape.

# The Adoption Curve

From my vantage point in 2017, it's clear we have a lot of work ahead of us to make the Internet of Things into a fabric that all businesses can easily connect to. I'm sure it's going to get done, though. And soon. I know this because we're building the tools ourselves here at Cisco and because I talk all the time to business leaders and entrepreneurs who are betting their companies on IoT-powered processes.

Building IoT solutions, keeping them safe, making them inexpensive and maintainable, and processing and profiting from the data they generate are all enormous opportunities. My team's job is to make all these jobs easier for you, and it all starts with education—ours and yours.

- Rowan Trollope, SVP and GM of IoT and Applications Groups, Cisco

# Introduction

A major technology shift is happening in our world, and it is centered around the Internet of Things (IoT). The IoT is all about connecting the unconnected. Most of the objects in our current world are not connected to a computer network, but that paradigm is rapidly changing. Previously unconnected objects that are all around us are being provided with the ability to communicate with other objects and people, which in turn drives new services and efficiencies in our daily lives. This is the basic premise behind IoT and illustrates why some theorize that it will be as transformative as the Industrial Revolution.

We, the authors of this book, have decades of computer networking experience, much of it focused on IoT and related technologies. Our combined experience with IoT ranges from early product deployments and testing, to network design, to implementation, training, and troubleshooting. This experience allowed us to take a pragmatic approach to writing on this subject and distill the essential elements that form the foundation or fundamentals for this topic. This book embodies principal elements that you need for understanding IoT from both a technical perspective and an industry point of view.

This book leverages a three-part approach for teaching the fundamentals of IoT. Part I provides a high-level overview of IoT and what you need to know from a design perspective. Part II takes you through the technical building blocks of IoT, including the pertinent technologies and protocols. Finally, Part III steps you through common industry use cases so you can see how IoT is applied in the real world.

To successfully work in the IoT area, you must have a fundamental understanding of IoT principles and use cases. This book provides this knowledge in a logical format that makes it not only a great general resource for learning about IoT now but also a handy reference for more specific IoT questions you may have in the future.

# Who Should Read This Book?

This book was written for networking professionals looking for an authoritative and comprehensive introduction to the topic of IoT. It is focused on readers who have networking experience and are looking to master the essential concepts and technologies behind IoT and how they are applied, resulting in basic proficiency. Therefore, readers should have a basic understanding of computer networking concepts and be familiar with basic networking terminology. Readers may be advanced-level networking students or hold titles or positions such as network operator, administrator, and manager; network designer or architect; network engineer; network technician; network analyst or consultant; and network database administrator.

## How This Book Is Organized

### Part I, "Introduction to IoT"

Part 1 helps you make sense of the IoT word. This word has often been misused and can cover multiple realities. This first part of the book helps you understand what exactly IoT is and provides an overview of the landscape of smart objects, from those that control telescope mirrors with hundreds of actions per seconds, to those that send rust information once a month. This part also shows you how IoT networks are designed and constructed.

#### Chapter 1, "What Is IoT?"

This chapter provides an overview of the history and beginnings of IoT. This chapter also examines the convergence of operational technology (OT) and informational technology (IT) and provides a reference model to position IoT in the general network landscape.

#### Chapter 2, "IoT Network Architecture and Design"

Multiple standards and industry organizations have defined specific architectures for IoT, including ETSI/oneM2M and the IoT World Forum. This chapter compares those architectures and suggests a simplified model that can help you articulate the key functions of IoT without the need for vertical-specific elements. This chapter also guides you through the core IoT functional stack and the data infrastructure stack.

### Part II, "Engineering IoT Networks"

Once you understand the IoT landscape and the general principles of IoT networks, Part II takes a deep dive into IoT network engineering, from smart objects and the network that connects them to applications, data analytics, and security. This part covers in detail each layer of an IoT network and examines for each layer the protocols in place (those that have been there for a long time and new protocols that are gaining traction), use cases, and the different architectures that define an efficient IoT solution.

### Chapter 3, "Smart Objects: The 'Things' in IoT"

Smart objects can be of many types, from things you wear to things you install in walls, windows, bridges, trains, cars, or streetlights. This chapter guides you through the different types of smart objects, from those that simply record information to those that are programmed to perform actions in response to changes.

#### Chapter 4, "Connecting Smart Objects"

Once you deploy smart objects, they need to connect to the network. This chapter guides you through the different elements you need to understand to build a network for IoT: connection technologies, such as 802.15.4, 802.15g, 802.15e 1901.2a, 802.11ah, LoRaWAN, NB-IoT, and other LTE variations; wireless bands and ranges; power considerations; and topologies.

### Chapter 5, "IP as the IoT Network Layer"

Early IoT protocols did not rely on an OSI network layer. This chapter shows you how, as IoT networks now include millions of sensors, IP has become the protocol of choice for network connectivity. This chapter also details how IP was optimized, with enhancements like 6LoWPAN, 6TiSCH, and RPL, to adapt to the low-power and lossy networks (LLNs) where IoT usually operates.

## Chapter 6, "Application Protocols for IoT"

Smart objects need to communicate over the network with applications to report on environmental readings or receive information, configurations, and instructions. This chapter guides you through the different common application protocols, from MQTT, CoAP, and SCADA to generic and web-based protocols. This chapter also provides architecture recommendations to optimize your IoT network application and communication efficiency.

## Chapter 7, "Data and Analytics for IoT"

Somewhere in a data center or in the cloud, data coming from millions of sensors is analyzed and correlated with data coming from millions of others. *Big data* and *machine learning* are keywords in this world. This chapter details what big data is and how machine learning works, and it explains the tools used to make intelligence of large amount of data and to analyze in real time network flows and streams.

# Chapter 8, "Securing IoT"

Hacking an IoT smart object can provide very deep access into your network and data. This chapter explains the security practices for IT and OT and details how security is applied to an IoT environment. This chapter also describes tools to conduct a formal risk analysis on an IoT infrastructure.

# Part III, "IoT in Industry"

Once you know how to architect an IoT network, Part III helps you apply that knowledge to key industries that IoT is revolutionizing. For each of the seven verticals covered in this part, you will learn how IoT can be used and what IoT architecture is recommended to increase safety, operational efficiency, and user experience.

### Chapter 9, "Manufacturing"

Any gain in productivity can have a large impact on manufacturing, and IoT has introduced a very disruptive change in this world. This chapter explains connected manufacturing and data processing for this environment, and it details the architecture and components of a converged factory, including IACS and CPwE. This chapter also examines the process automation protocols, including EtherNet/IP, PROFINET, and Modbus/TCP.

#### Chapter 10, "Oil and Gas"

Oil and gas are among the most critical resources used by modern society. This chapter shows how IoT is massively leveraged in this vertical to improve operational efficiency. This chapter also addresses the sensitive topic of OT security and provides architectural recommendations for IoT in the oil and gas world.

#### Chapter 11, "Utilities"

Utility companies provide the services that run our cities, businesses, and entire economy. IoT in this vertical, and the ability to visualize and control energy consumption, is critical for the utility companies and also for end users. This chapter guides you through the GridBlocks reference model, the substation and control systems, and the FAN GridBlocks, to help you understand the smart grid and how IoT is used in this vertical.

#### Chapter 12, "Smart and Connected Cities"

Smart and connected cities include street lighting, smart parking, traffic optimization, waste collection and management, and smart environment. These various use cases are more and more being combined into organized citywide IoT solutions where data and smart objects serve multiple purposes. This chapter discusses the various IoT solutions for smart and connected cities.

### Chapter 13, "Transportation"

This chapter talks about roadways, rail, mass transit, and fleet management. You will learn how IoT is used to allow for communication between vehicles and the infrastructure through protocols like DSRC and WAVE and how IoT increases the efficiency and safety of the transportation infrastructure.

#### Chapter 14, "Mining"

The mining industry is often described as "gigantic vehicles moving gigantic volumes of material." IoT is becoming a key component in this world to maintain competiveness while ensuring safety. From self-driving haulers to radar-guided 350-metric-ton shovels, this chapter shows you the various use cases of IoT in mining. This chapter also suggests an architectural IoT strategy for deploying smart objects in an ever-changing and often extreme environment.

### Chapter 15, "Public Safety"

The primary objective of public safety organizations is to keep citizens, communities, and public spaces safe. These organizations have long been at the forefront of new technology adoption, and IoT has become a key component of their operations. This chapter describes the emergency response IoT architecture and details how public safety operators leverage IoT to better exchange information and leverage big data to respond more quickly and efficiently to emergencies.

# Chapter 8

# Securing IoT

It is often said that if World War III breaks out, it will be fought in cyberspace. As IoT brings more and more systems together under the umbrella of network connectivity, security has never been more important. From the electrical grid system that powers our world, to the lights that control the flow of traffic in a city, to the systems that keep airplanes flying in an organized and efficient way, security of the networks, devices, and the applications that use them is foundational and essential for all modern communications systems. Providing security in such a world is not easy. Security is among the very few, if not the only, technology disciplines that must operate with external forces continually working against desired outcomes. To further complicate matters, these external forces are able to leverage traditional technology as well as nontechnical methods (for example, physical security, operational processes, and so on) to meet their goals. With so many potential attack vectors, information and cybersecurity is a challenging, but engaging, topic that is of critical importance to technology vendors, enterprises, and service providers alike.

Information technology (IT) environments have faced active attacks and information security threats for many decades, and the incidents and lessons learned are well-known and documented. By contrast, operational technology (OT) environments were traditionally kept in silos and had only limited connection to other networks. Thus, the history of cyber attacks on OT systems is much shorter and has far fewer incidents documented. Therefore, the learning opportunities and the body of cataloged incidents with their corresponding mitigations are not as rich as in the IT world. Security in the OT world also addresses a wider scope than in the IT world. For example, in OT, the word *security* is almost synonymous with *safety*. In fact, many of the industrial security standards that form the foundation for industrial IoT security also incorporate equipment and personnel safety recommendations.

It is for these reasons that this chapter focuses on the core principles of securing OT environments. IT security is a vast domain with many books dedicated to its various aspects. An exhaustive treatment of the subject is simply not possible in one chapter, so we instead focus on OT security and the elements of IT security that are fundamental to OT security. In addition, the industry-specific chapters in Part III, "IoT in Industry," discuss the application of security to specific industry verticals.

This chapter provides a historical perspective of OT security, how it has evolved, and some of the common challenges it faces. It also details some of the key differences between securing IT and OT environments. Finally, this chapter explores a number of practical steps for creating a more secure industrial environment, including best practices in introducing modern IT network security into legacy industrial environments. It includes the following sections:

- A Brief History of OT Security: This section provides an overview of how OT environments have evolved and the impact that the evolution has had on securing operational networks.
- Common Challenges in OT Security: This section provides a synopsis of different security challenges in operational environments, including legacy systems and insecure protocols and assets.
- How IT and OT Security Practices and Systems Vary: This section provides a comparison between the security practices in enterprise IT environments and operational industrial environments.
- Formal Risk Analysis Structures: OCTAVE and FAIR: This section provides a holistic view of securing an operational environment and a risk assessment framework that includes the people, processes, and vendor ecosystem components that make up a control system.
- The Phased Application of Security in an Operational Environment: This section provides a description of a phased approach to introducing modern network security into largely preexisting legacy industrial networks.

# A Brief History of OT Security

To better understand the current situation in industrial environments, it is important to differentiate between assumptions and realities. Few topics in information technology inspire more fear, uncertainty, or doubt than cybersecurity. This chapter is therefore limited to incidents and data sources from official sources rather than public media reports or uncorroborated third-party accounts.

More than in most other sectors, cybersecurity incidents in industrial environments can result in physical consequences that can cause threats to human lives as well as damage to equipment, infrastructure, and the environment. While there are certainly traditional IT-related security threats in industrial environments, it is the physical manifestations and impacts of the OT security incidents that capture media attention and elicit broad-based public concern.

One example of a reported incident where physical damage was caused by a cybersecurity attack is the Stuxnet malware that damaged uranium enrichment systems

in Iran. Another example is an event that damaged a furnace in a German smelter. In both incidents, multiple steps led to the undesirable outcomes. Many of the security policies and mitigation procedures that were in place went unheeded; however, if properly implemented, they could have impeded or possibly stopped the attacks entirely. For example, Stuxnet is thought to have been deployed on USB memory sticks up to two years before it was finally identified and discovered.

In addition to physical damage, operational interruptions have occurred in OT environments due to cybersecurity incidents. For example, in 2000, the sewage control system of Maroochy Shire in Queensland, Australia, was accessed remotely, and it released 800,000 liters of sewage into the surrounding waterways. In 2015, the control systems of the Ukrainian power distribution operator Kyiv Oblenergo were remotely accessed by attackers, causing an outage that lasted several hours and resulted in days of degraded service for thousands of customers. In both cases, known mitigation techniques could have been applied to detect the attacks earlier or block the ability to hijack production systems and affect service.

Historically, attackers were skilled individuals with deep knowledge of technology and the systems they were attacking. However, as technology has advanced, tools have been created to make attacks much easier to carry out. To further complicate matters, these tools have become more broadly available and more easily obtainable. Compounding this problem, many of the legacy protocols used in IoT environments are many decades old, and there was no thought of security when they were first developed. This means that attackers with limited or no technical capabilities now have the potential to launch cyber attacks, greatly increasing the frequency of attacks and the overall threat to end operators. It is, however, a common misconception that attackers always have the advantage and that end operators lack effective defensive capabilities. An important advantage for operators is the fact that they are far more familiar with their environment and have a better understanding of their processes, and can thus leverage multiple technologies and capabilities to defend their networks against attack. This is critical as networks will continue to face ever-evolving and changing methods of attack that will be increasingly difficult to defend against and respond to.

Communication networks, both local and geographically dispersed, have been used in industrial environments for decades. For example, remote monitoring of substations in utilities and communications between semi-autonomous systems in manufacturing are long-standing examples of such OT networks. These OT-specific communication systems have typically been standalone and physically isolated from the traditional IT enterprise networks in the same companies. While it follows the traditional logic of "security through obscurity," this form of network compartmentalization has led to the independent evolution of IT and OT networks, with interconnections between the environments strictly segregated and monitored.

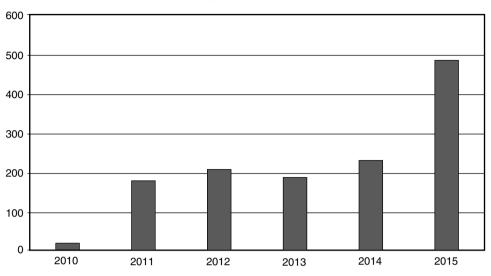
The isolation between industrial networks and the traditional IT business networks has been referred to as an "air gap," suggesting that there are no links between the two. While there are clearly examples of such extreme isolation in some industries, it is actually not an accurate description of most IoT networks today. Broadly speaking, there is a varying amount of interconnection between OT and IT network environments, and many interdependencies between the two influence the level of interconnection.

In addition to the policies, regulations, and governance imposed by the different industrial environments, there is also a certain amount of end-user preference and deployment-specific design that determines the degree of isolation between IT and OT environments. While some organizations continue to maintain strict separation, others are starting to allow certain elements of interconnection. One common example of this is the use of Ethernet and IP to transport control systems in industrial environments. As much as IT and OT networks are still operated and managed separately in a good portion of the world, the prevailing trend is to consolidate networks based on IT-centric technologies such as TCP/IP, Ethernet, and common APIs.

This evolution of ever-increasing IT technologies in the OT space comes with the benefits of increased accessibility and a larger base of skilled operators than with the nonstandard and proprietary communication methods in traditional industrial environments. The challenges associated with these well-known IT standards is that security vulnerabilities are more widely known, and abuse of those systems is often easier and occurs on a much larger scale. This accessibility and scale makes security a major concern, particularly because many systems and devices in the operational domain were never envisioned to run on a shared, open standards–based infrastructure, and they were not designed and developed with high levels of built-in security capabilities.

Projects in industrial environments are often capital intensive, with an expected life span that can be measured in decades. Unlike in IT-based enterprises, OT-deployed solutions commonly have no reason to change as they are designed to meet specific (and often single-use) functions, and have no requirements or incentives to be upgraded. A huge focus and priority in OT is system uptime and high availability, so changes are typically only made to fix faults or introduce new system capabilities in support of that goal. As a result, deployed OT systems often have slower development and upgrade cycles and can quickly become out of sync with traditional IT network environments. The outcome is that both OT technologies and the knowledge of those looking after those operational systems have progressed at a slower pace than their IT counterparts.

Most of the industrial control systems deployed today, their components, and the limited associated security elements were designed when adherence to published and open standards were rare. The proprietary nature of these systems meant that threats from the outside world were unlikely to occur and were rarely addressed. There has, however, been a growing trend whereby OT system vulnerabilities have been exposed and reported. This increase is depicted in Figure 8-1, which shows the history of vulnerability disclosures in industrial control systems (ICSs) since 2010. While the number of reports has been increasing over the past years, it is likely that there are still many others that are not reported or discovered.



#### **ICS Reported Vulnerabilities**

**Figure 8-1** History of Vulnerability Disclosures in Industrial Control Systems Since 2010 (US Industrial Control Systems Cyber Emergency Response Team (ICS-CERT) https://ics-cert.us-cert.gov).

Given the slow rate of change and extended upgrade cycles of most OT environments, the investment in security for industrial communication and compute technologies has historically lagged behind the investment in securing traditional IT enterprise environments.

#### **Common Challenges in OT Security**

The security challenges faced in IoT are by no means new and are not limited to specific industrial environments. The following sections discuss some of the common challenges faced in IoT.

#### **Erosion of Network Architecture**

Two of the major challenges in securing industrial environments have been initial design and ongoing maintenance. The initial design challenges arose from the concept that networks were safe due to physical separation from the enterprise with minimal or no connectivity to the outside world, and the assumption that attackers lacked sufficient knowledge to carry out security attacks. In many cases, the initial network design is sound and even follows well-defined industrial best practices and standards, such as the Purdue Model for Control Hierarchy that was introduced in Chapter 2, "IoT Network Architecture and Design." The challenge, and the biggest threat to network security, is standards and best practices either being misunderstood or the network being poorly maintained. In fact, from a security design perspective, it is better to know that communication paths are insecure than to not know the actual communication paths. It is more common that, over time, what may have been a solid design to begin with is eroded through ad hoc updates and individual changes to hardware and machinery without consideration for the broader network impact. This kind of organic growth has led to miscalculations of expanding networks and the introduction of wireless communication in a standalone fashion, without consideration of the impact to the original security design. These uncontrolled or poorly controlled OT network evolutions have, in many cases, over time led to weak or inadequate network and systems security.

There is a wide variety in secured network designs within and across different industries. For example, power utilities have a strong history of leveraging modern technologies for operational activities, and in North America there are regulatory requirements in place from regulatory authorities, such as North American Electric Reliability Corporation's (NERC's) Critical Infrastructure Protection (CIP), discussed in greater detail in Chapter 11, "Utilities"), to implement secure network connectivity and control with reasonably prescriptive actions. By contrast, in other industries, there are often no legislative requirements or compliance policies, which has resulted in widespread differences in security capabilities.

In many industries, the control systems consist of packages, skids, or components that are self-contained and may be integrated as semi-autonomous portions of the network. These packages may not be as fully or tightly integrated into the overall control system, network management tools, or security applications, resulting in potential risk.

#### **Pervasive Legacy Systems**

Due to the static nature and long lifecycles of equipment in industrial environments, many operational systems may be deemed legacy systems. For example, in a power utility environment, it is not uncommon to have racks of old mechanical equipment still operating alongside modern intelligent electronic devices (IEDs). In many cases, legacy components are not restricted to isolated network segments but have now been consolidated into the IT operational environment. From a security perspective, this is potentially dangerous as many devices may have historical vulnerabilities or weaknesses that have not been patched and updated, or it may be that patches are not even available due to the age of the equipment.

Beyond the endpoints, the communication infrastructure and shared centralized compute resources are often not built to comply with modern standards. In fact, their communication methods and protocols may be generations old and must be interoperable with the oldest operating entity in the communications path. This includes switches, routers, firewalls, wireless access points, servers, remote access systems, patch management, and network management tools. All of these may have exploitable vulnerabilities and must be protected.

#### **Insecure Operational Protocols**

Many industrial control protocols, particularly those that are serial based, were designed without inherent strong security requirements. Furthermore, their operation was often within an assumed secure network. In addition to any inherent weaknesses or vulnerabilities, their operational environment may not have been designed with secured access control in mind.

Industrial protocols, such as supervisory control and data acquisition (SCADA) (refer to Chapter 6, "Application Protocols for IoT"), particularly the older variants, suffer from common security issues. Three examples of this are a frequent lack of authentication between communication endpoints, no means of securing and protecting data at rest or in motion, and insufficient granularity of control to properly specify recipients or avoid default broadcast approaches. These may not be as critical in self-contained systems, but between zones or on longer network segments, such as a WAN (particularly a public WAN), they may be significant considerations.

The structure and operation of most of these protocols is often publicly available. While they may have been originated by a private firm, for the sake of interoperability, they are typically published for others to implement. Thus, it becomes a relatively simple matter to compromise the protocols themselves and introduce malicious actors that may use them to compromise control systems for either reconnaissance or attack purposes that could lead to undesirable impacts in normal system operation.

The following sections discuss some common industrial protocols and their respective security concerns. Note that many have serial, IP, or Ethernet-based versions, and the security challenges and vulnerabilities are different for the different variants.

#### Modbus

Modbus is commonly found in many industries, such as utilities and manufacturing environments, and has multiple variants (for example, serial, TCP/IP). It was created by the first programmable logic controller (PLC) vendor, Modicon, and has been in use since the 1970s. It is one of the most widely used protocols in industrial deployments, and its development is governed by the Modbus Organization. For more details on Modbus, refer to Chapter 6.

The security challenges that have existed with Modbus are not unusual. Authentication of communicating endpoints was not a default operation because it would allow an inappropriate source to send improper commands to the recipient. For example, for a message to reach its destination, nothing more than the proper Modbus address and function call (code) is necessary.

Some older and serial-based versions of Modbus communicate via broadcast. The ability to curb the broadcast function does not exist in some versions. There is potential for a recipient to act on a command that was not specifically targeting it. Furthermore, an attack could potentially impact unintended recipient devices, thus reducing the need to understand the details of the network topology.

Validation of the Modbus message content is also not performed by the initiating application. Instead, Modbus depends on the network stack to perform this function. This could open up the potential for protocol abuse in the system.

#### **DNP3 (Distributed Network Protocol)**

DNP3 is found in multiple deployment scenarios and industries. It is common in utilities and is also found in discrete and continuous process systems. Like many other ICS/SCADA protocols, it was intended for serial communication between controllers and simple IEDs. (For more detailed information on DNP3, refer to Chapter 6.)

There is an explicit "secure" version of DNP3, but there also remain many insecure implementations of DNP3 as well. DNP3 has placed great emphasis on the reliable delivery of messages. That emphasis, while normally highly desirable, has a specific weakness from a security perspective. In the case of DNP3, participants allow for unsolicited responses, which could trigger an undesired response. The missing security element here is the ability to establish trust in the system's state and thus the ability to trust the veracity of the information being presented. This is akin to the security flaws presented by Gratuitous ARP messages in Ethernet networks, which has been addressed by Dynamic ARP Inspection (DAI) in modern Ethernet switches.

#### ICCP (Inter-Control Center Communications Protocol)

ICCP is a common control protocol in utilities across North America that is frequently used to communicate between utilities. Given that it must traverse the boundaries between different networks, it holds an extra level of exposure and risk that could expose a utility to cyber attack.

Unlike other control protocols, ICCP was designed from inception to work across a WAN. Despite this role, initial versions of ICCP had several significant gaps in the area of security. One key vulnerability is that the system did not require authentication for communication. Second, encryption across the protocol was not enabled as a default condition, thus exposing connections to man-in-the-middle (MITM) and replay attacks.

#### OPC (OLE for Process Control)

OPC is based on the Microsoft interoperability methodology Object Linking and Embedding (OLE). This is an example where an IT standard used within the IT domain and personal computers has been leveraged for use as a control protocol across an industrial network.

In industrial control networks, OPC is limited to operation at the higher levels of the control space, with a dependence on Windows-based platforms. Concerns around OPC begin with the operating system on which it operates. Many of the Windows devices in the operational space are old, not fully patched, and at risk due to a plethora of well-known vulnerabilities. The dependence on OPC may reinforce that dependence. While newer versions of OPC have enhanced security capabilities, they have also opened up new communications modes, which have both positive and negative security potential.

Of particular concern with OPC is the dependence on the Remote Procedure Call (RPC) protocol, which creates two classes of exposure. The first requires you to clearly understand the many vulnerabilities associated with RPC, and the second requires you to identify the level of risk these vulnerabilities bring to a specific network.

#### International Electrotechnical Commission (IEC) Protocols

The IEC 61850 standard was created to allow vendor-agnostic engineering of power utility systems, which would, in turn, allow interoperability between vendors and standardized communication protocols. Three message types were initially defined: MMS (Manufacturing Message Specification), GOOSE (Generic Object Oriented Substation Event), and SV (Sampled Values). Web services was a fourth protocol that was added later. Here we provide a short summary of each, but for more information on IEC protocols, see Chapter 11:

- MMS (61850-8.1): MMS is a client/server protocol that leverages TCP/IP and operates at Layer 3. It provides the same functionality as other SCADA protocols, such as IEC 60870 and Modbus.
- GOOSE (61850-8.1): GOOSE is a Layer 2 protocol that operates via multicast over Ethernet. It allows IEDs to exchange data "horizontally," between bays and between substations, especially for interlocking, measurement, and tripping signals.
- SV (61850-9-2): SV is a Layer 2 protocol that operates via multicast over Ethernet. It carries voltage and current samples, typically on the process bus, but it can also flow over the station bus.

Both GOOSE and SV operate via a publisher/subscriber model, with no reliability mechanism to ensure that data has been received.

IEC 61850 has several known security deficiencies that could be leveraged by skilled attackers to compromise a control system. Authentication is embedded in MMS, but it is based on clear-text passwords, and authentication is not available in GOOSE or SV. Firmware is typically not signed, which means there is no way to verify its authenticity or integrity. GOOSE and SV have limited message integrity, which makes it relatively easy to impersonate a publisher.

When the standard was first released, there was minimal security capability in these protocols, but this is being addressed by IEC 62351 with the introduction of well-known IT-based security measures, such as certificate exchange.

IEC 60870 is widely used for SCADA telecontrol in Europe, particularly in the power utility industry, and for widely geographically dispersed control systems. Part 5 of the standard outlines the communication profiles used between endpoints to exchange telecontrol messages. 60870-5-101 is the serial implementation profile, 60870-5-104 is the IP implementation profile, and 60870-5-103 is used for protection equipment. Again, in the early iterations of IEC 60870-5, security was lacking. This is now being addressed by IEC 62351, with the 60870-5-7 security extensions work, applicable to 60870-101 and 60870-104.

#### **Other Protocols**

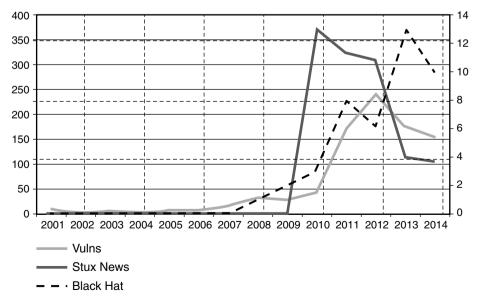
At times, discussions about the security of industrial systems are decidedly focused on industrial control protocols as if they were the sum total of what would be observed or considered. This assumption is narrow-minded and problematic on many levels. In fact,

it is highly recommended that a security practitioner passively identify all aspects of the traffic traversing the network prior to implementing any kind of controls or security measures therein. Of particular importance are proper accounting, handling, and understanding of the most basic protocols, transport mechanisms, and foundational elements of any network, including ARP, UDP, TCP, IP, and SNMP.

Some specialized environments may also have other background control protocols. For example, many IoT networks reach all the way to the individual sensors, so protocols such as Constrained Application Protocol (CoAP) (see Chapter 6) and Datagram Transport Layer Security (DTLS) are used, and have to be considered separately from a security perspective.

#### **Device Insecurity**

Beyond the communications protocols that are used and the installation base of legacy systems, control and communication elements themselves have a history of vulnerabilities. As mentioned earlier in this chapter (see Figure 8-1), prior to 2010, the security community paid little attention to industrial compute, and as a result, OT systems have not gone through the same "trial by fire" as IT systems. Figure 8-2 shows this graphically by simply overlaying the count of industrial security topics presented at the Black Hat security conference with the number of vulnerabilities reported for industrial control systems. The correlation between presentations on the subject of OT security at Black Hat and the number of vulnerabilities discovered is obvious, including the associated slowing of discoveries.



**Figure 8-2** Correlation of Industrial Black Hat Presentations with Discovered Industrial Vulnerabilities (US Industrial Control Systems Cyber Emergency Response Team (ICS-CERT) https://ics-cert.us-cert.gov).

To understand the nature of the device insecurity, it is important to review the history of what vulnerabilities were discovered and what types of devices were affected. A review of the time period 2000 to 2010 reveals that the bulk of discoveries were at the higher levels of the operational network, including control systems trusted to operate plants, transmission systems, oil pipelines, or whatever critical function is in use.

It is not difficult to understand why such systems are frequently found vulnerable. First, many of the systems utilize software packages that can be easily downloaded and worked against. Second, they operate on common hardware and standard operating systems, such as Microsoft Windows. Third, Windows and the components used within those applications are well known to traditionally IT-focused security researchers. There is little need to develop new tools or techniques when those that have long been in place are sufficiently adequate to breach the target's defenses. For example, Stuxnet, the most famous of the industrial compute-based attacks, was initially successful because it was able to exploit a previously unknown vulnerability in Windows.

The ICS vendor community is also lagging behind IT counterparts with regard to security capabilities and practices, as well as cooperation with third-party security researchers. That said, this situation is beginning to get significant industry focus and is improving through a number of recent initiatives designed to formally address security vulnerability and system testing in the industrial environment. While there are some formal standards, such as ISO/IEC 15408 (Common Criteria), ISO/IEC 19790, and a few others, there remain few formal security testing entities. Beyond formal testing, there is little regulatory enforcement of common criteria that address device security testing.

It was not too long ago that the security research community was viewed as a threat, rather than as a valued and often free service to expose potential dangers. While the situation has improved, operational efforts still significantly lag behind IT-based initiatives, such as bug bounty reward programs and advanced vulnerability preparation programs, along the lines of something like the Microsoft Active Protections Program (MAPP). To go a step further, in the industrial realm, there aren't even parallels to the laws that protect individuals' private data. While many states and countries require notification if an individual's personal and financial data is possibly exposed, outside the electrical utility industry, very few laws require the reporting of incidents that may have put lives at risk.

#### **Dependence on External Vendors**

While modern IT environments may be outsourcing business operations or relegating certain processing or storage functions to the cloud, it is less common for the original equipment manufacturers of the IT hardware assets to be required to operate the equipment. However, that level of vendor dependence is not uncommon in some industrial spaces.

Direct and on-demand access to critical systems on the plant floor or in the field are sometimes written directly into contracts or are required for valid product warranties. This has clear benefits in many industries as it allows vendors to remotely manage and monitor equipment and to proactively alert the customer if problems are beginning to creep in. While contracts may be written to describe equipment monitoring and management requirements with explicit statements of what type of access is required and under what conditions, they generally fail to address questions of shared liability for security breaches or processes to ensure communication security.

Such vendor dependence and control are not limited to remote access. Onsite management of non-employees that are to be granted compute and network access are also required, but again, control conditions and shared responsibility statements are yet to be observed.

#### Security Knowledge

In the industrial operations space, the technical investment is primarily in connectivity and compute. It has seen far less investment in security relative to its IT counterpart. According to the research firm Infonetics, the industrial firewall market in 2015 was only approximately 4% the size of the overall firewall market.

Another relevant challenge in terms of OT security expertise is the comparatively higher age of the industrial workforce. According to a study by the US Bureau of Labor, in North America the average age gap between manufacturing workers and other non-farm workers doubled between 2000 and 2012, and the trend shows no sign of reversing. Simultaneously, new connectivity technologies are being introduced in OT industrial environments that require up-to-date skills, such as TCP/IP, Ethernet, and wireless that are quickly replacing serial-based legacy technologies. The rapid expansion of extended communications networks and the need for an industrial controls-aware workforce creates an equally serious gap in security awareness.

This gap in OT security knowledge is actively being addressed. Education for industrial security environments has grown steadily, particularly in the electrical utility space, where regulations such as NERC CIP (CIP 004) and IEC 62351 (01) require ongoing training.

Due to the importance of security in the industrial space, all likely attack surfaces are treated as unsafe. Unfortunately, considering the potential massive public impact of breaching these systems, there remains a healthy paranoia concerning the connection of IT-centric technologies and external connections, despite the massive amount of investment in security in these areas. Bringing industrial networks up to the latest and most secure levels is a slow process due to deep historical cultural and philosophical differences between OT and IT environments.

## How IT and OT Security Practices and Systems Vary

The differences between an enterprise IT environment and an industrial-focused OT deployment are important to understand because they have a direct impact on the security practice applied to them. Some of these areas are touched on briefly earlier in this chapter, and they are more explicitly discussed in the following sections.

#### The Purdue Model for Control Hierarchy

Regardless of where a security threat arises, it must be consistently and unequivocally treated. IT information is typically used to make business decisions, such as those in process optimization, whereas OT information is instead characteristically leveraged to make physical decisions, such as closing a valve, increasing pressure, and so on. Thus, the operational domain must also address physical safety and environmental factors as part of its security strategy—and this is not normally associated with the IT domain. Organizationally, IT and OT teams and tools have been historically separate, but this has begun to change, and they have started to converge, leading to more traditionally IT-centric solutions being introduced to support operational activities. For example, systems such as firewalls and intrusion prevention systems (IPS) are being used in IoT networks.

As the borders between traditionally separate OT and IT domains blur, they must align strategies and work more closely together to ensure end-to-end security. The types of devices that are found in industrial OT environments are typically much more highly optimized for tasks and industrial protocol-specific operation than their IT counterparts. Furthermore, their operational profile differs as well.

Industrial environments consist of both operational and enterprise domains. To understand the security and networking requirements for a control system, the use of a logical framework to describe the basic composition and function is needed. The Purdue Model for Control Hierarchy, introduced in Chapter 2, is the most widely used framework across industrial environments globally and is used in manufacturing, oil and gas, and many other industries. It segments devices and equipment by hierarchical function levels and areas and has been incorporated into the ISA99/IEC 62443 security standard, as shown in Figure 8-3. For additional detail on how the Purdue Model for Control Hierarchy is applied to the manufacturing and oil and gas industries, see Chapter 9, "Manufacturing," and Chapter 10, "Oil and Gas."

Enterprise Zone		Enterprise Network	Level 5
		Business Planning and Logistics Network	Level 4
DMZ		Demilitarized Zone — Shared Access	
Operations Support		Operations and Control	Level 3
	Process Control / SCADA Zone	Supervisory Control	Level 2
		Basic Control	Level 1
		Process	Level 0
Safety		Safety-Critical	

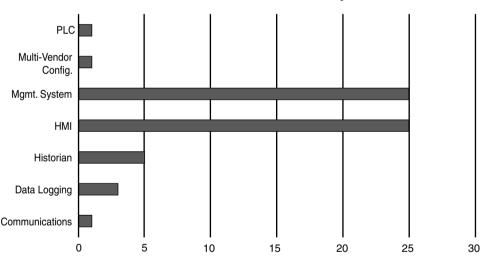
Figure 8-3 The Logical Framework Based on the Purdue Model for Control Hierarchy

This model identifies levels of operations and defines each level. The enterprise and operational domains are separated into different zones and kept in strict isolation via an industrial demilitarized zone (DMZ):

- Enterprise zone
  - Level 5: Enterprise network: Corporate-level applications such as Enterprise Resource Planning (ERP), Customer Relationship Management (CRM), document management, and services such as Internet access and VPN entry from the outside world exist at this level.
  - Level 4: Business planning and logistics network: The IT services exist at this level and may include scheduling systems, material flow applications, optimization and planning systems, and local IT services such as phone, email, printing, and security monitoring.
- Industrial demilitarized zone
  - DMZ: The DMZ provides a buffer zone where services and data can be shared between the operational and enterprise zones. It also allows for easy segmentation of organizational control. By default, no traffic should traverse the DMZ; everything should originate from or terminate on this area.
- Operational zone
  - Level 3: Operations and control: This level includes the functions involved in managing the workflows to produce the desired end products and for monitoring and controlling the entire operational system. This could include production scheduling, reliability assurance, systemwide control optimization, security management, network management, and potentially other required IT services, such as DHCP, DNS, and timing.
  - Level 2: Supervisory control: This level includes zone control rooms, controller status, control system network/application administration, and other control-related applications, such as human-machine interface (HMI) and historian.
  - Level 1: Basic control: At this level, controllers and IEDs, dedicated HMIs, and other applications may talk to each other to run part or all of the control function.
  - Level 0: Process: This is where devices such as sensors and actuators and machines such as drives, motors, and robots communicate with controllers or IEDs.
- Safety zone
  - Safety-critical: This level includes devices, sensors, and other equipment used to manage the safety functions of the control system.

One of the key advantages of designing an industrial network in structured levels, as with the Purdue model, is that it allows security to be correctly applied at each level and between levels. For example, IT networks typically reside at Levels 4 and 5 and use security principles common to IT networks. The lower levels are where the industrial systems and IoT networks reside. As shown in Figure 8-3, a DMZ resides between the IT and OT levels. Clearly, to protect the lower industrial layers, security technologies such as firewalls, proxy servers, and IPSs should be used to ensure that only authorized connections from trusted sources on expected ports are being used. At the DMZ, and, in fact, even between the lower levels, industrial firewalls that are capable of understanding the control protocols should be used to ensure the continuous operation of the OT network.

Although security vulnerabilities may potentially exist at each level of the model, it is clear that due to the amount of connectivity and sophistication of devices and systems, the higher levels have a greater chance of incursion due to the wider attack surface. This does not mean that lower levels are not as important from a security perspective; rather, it means that their attack surface is smaller, and if mitigation techniques are implemented properly, there is potentially less impact to the overall system. As shown in Figure 8-4, a review of published vulnerabilities associated with industrial security in 2011 shows that the assets at the higher levels of the framework had more detected vulnerabilities.



2011 Published Vulnerability Areas

**Figure 8-4** 2011 Industrial Security Report of Published Vulnerability Areas (US Industrial Control Systems Cyber Emergency Response Team (ICS-CERT) https://ics-cert.us-cert.gov).

#### **OT Network Characteristics Impacting Security**

While IT and OT networks are beginning to converge, they still maintain many divergent characteristics in terms of how they operate and the traffic they handle. These differences influence how they are treated in the context of a security strategy. For example, compare the nature of how traffic flows across IT and OT networks:

IT networks: In an IT environment, there are many diverse data flows. The communication data flows that emanate from a typical IT endpoint travel relatively far. They frequently traverse the network through layers of switches and eventually make their way to a set of local or remote servers, which they may connect to directly. Data in the form of email, file transfers, or print services will likely all make its way to the central data center, where it is responded to, or triggers actions in more local services, such as a printer. In the case of email or web browsing, the endpoint initiates actions that leave the confines of the enterprise network and potentially travel around the earth.

■ OT networks: By comparison, in an OT environment (Levels 0–3), there are typically two types of operational traffic. The first is local traffic that may be contained within a specific package or area to provide local monitoring and closed-loop control. This is the traffic that is used for real-time (or near-real-time) processes and does not need to leave the process control levels. The second type of traffic is used for monitoring and control of areas or zones or the overall system. SCADA traffic is a good example of this, where information about remote devices or summary information from a function is shared at a system level so that operators can understand how the overall system, or parts of it, are operating. They can then implement appropriate control commands based on this information.

When IT endpoints communicate, it is typically short and frequent conversations with many connections. The nature of the communications is open, and almost anybody can speak with anybody else, such as with email or browsing. Although there are clearly access controls, most of those controls are at the application level rather than the network level.

In an OT environment, endpoint communication is typically point-to-point, such as a SCADA master to SCADA slave, or uses multicast or broadcast, leveraging a publisher/ subscriber type of model. Communication could be TCP or UDP or neither (as in the case of PROFINET, discussed in Chapter 9, "Manufacturing").

Although network timing in the OT space typically mirrors that of the enterprise with NTP/SNTP used for device clocking against a master time source, a number of use cases require an extremely accurate clock source and extremely accurate time/synchronization distribution, as well as measurable and consistent latency/jitter. Some industrial applications require timing via IEEE 1588, PTP (Precision Time Protocol), so that information from source and destination can be accurately measured and compared at microsecond intervals with communication equipment introducing delays of no more than 50 nanoseconds. Jitter for the sending and receiving of information must also be minimized to ensure correct operation. By way of comparison, in the enterprise space, voice is often considered the highest-priority application, with a typical one-way delay of 150 milliseconds or more. In a number of operational environments for oil and gas, manufacturing, and power utilities, delay must be under 10 microseconds. Security attacks that cause delay, such as denial of service (DoS) attacks, can cause systems to malfunction purely by disrupting the timing mechanism.

IT networks are typically more mature and use up-to-date technologies. These mature modern networking practices are critical to meet the high degree of flexibility required in the IT environment. Virtual networking, virtual workspaces, and virtual servers are commonplace. It is likely that there are a wide variety of device types actively participating

in any given network at any one time. Flexible interoperability is thus critical. To achieve interoperability, there is usually minimal proprietary communication activity, and the emphasis is typically on open standards. The movement to IPv6 continues to progress, and higher-order network services, such as quality of service (QoS), are normal as well. Endpoints are not just promiscuous in their communications, but they operate a wide number of applications from a large number of diverse vendors. The open nature of these compute systems means a wide range of protocols are traversing the OT network.

Industrial networks often still rely on serial communication technologies or have mixed serial and Ethernet. This means that not only do many devices lack IP capabilities, but it is not even possible to monitor and secure the serial traffic in the same way you do for IP or Ethernet. In some environments, the network remains very static, meaning a baseline of traffic patterns can be built up and monitored for changes. In static environments, the visibility of devices, protocols, and traffic flows can be managed and secured more easily. However, there is a continued growth of mobile devices and ad hoc connectivity, especially in industries such as transportation and smart cities, as well as a rise in mobile fleet assets across a plethora of other industries. These dynamic and variable networks are much more difficult to baseline, monitor, and secure.

#### Security Priorities: Integrity, Availability, and Confidentiality

Security priorities are driven by the nature of the assets in each environment. In an IT realm, the most critical element and the target of attacks has been information. In an OT realm, the critical assets are the process participants: workers and equipment. Security priorities diverge based on those differences.

In the IT business world, there are legal, regulatory, and commercial obligations to protect data, especially data of individuals who may or may not be employed by the organization. This emphasis on privacy focuses on the confidentiality, integrity, and availability of the data—not necessarily on a system or a physical asset. The impact of losing a compute device is considered minimal compared to the information that it could hold or provide access to. By way of comparison, in the OT world, losing a device due to a security vulnerability means production stops, and the company cannot perform its basic operation. Loss of information stored on these devices is a lower concern, but there are certainly confidential data sets in the operating environment that may have economic impacts, such as formulations and processes.

In an operational space, the safety and continuity of the process participants is considered the most critical concern. Thus, the goal is the continued uptime of devices and the safety of the people who operate them. The result is to emphasize availability, integrity, and confidentiality. The impact of loss here extends even to loss of life.

#### Security Focus

Security focus is frequently driven by the history of security impacts that an organization has experienced. In an IT environment, the most painful experiences have typically been intrusion campaigns in which critical data is extracted or corrupted. The result has been a significant investment in capital goods and humanpower to reduce these external threats and minimize potential internal malevolent actors.

In the OT space, the history of loss due to external actors has not been as long, even though the potential for harm on a human scale is clearly significantly higher. The result is that the security events that have been experienced have come more from human error than external attacks. Interest and investment in industrial security have primarily been in the standard access control layers. Where OT has diverged, to some degree, is to emphasize the application layer control between the higher-level controller layer and the receiving operating layer. Later in this chapter you will learn more about the value and risks associated with this approach.

### Formal Risk Analysis Structures: OCTAVE and FAIR

Within the industrial environment, there are a number of standards, guidelines, and best practices available to help understand risk and how to mitigate it. IEC 62443 is the most commonly used standard globally across industrial verticals. It consists of a number of parts, including 62443-3-2 for risk assessments, and 62443-3-3 for foundational requirements used to secure the industrial environment from a networking and communications perspective. Also, ISO 27001 is widely used for organizational people, process, and information security management. In addition, the National Institute of Standards and Technology (NIST) provides a series of documents for critical infrastructure, such as the NIST Cybersecurity Framework (CSF). In the utilities domain, the North American Electric Reliability Corporation's (NERC's) Critical Infrastructure Protection (CIP) has legally binding guidelines for North American utilities, and IEC 62351 is the cybersecurity standard for power utilities.

The key for any industrial environment is that it needs to address security holistically and not just focus on technology. It must include people and processes, and it should include all the vendor ecosystem components that make up a control system.

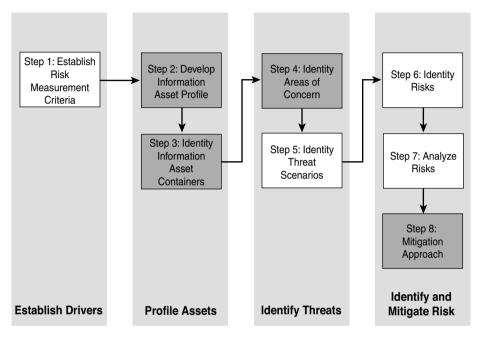
In this section, we present a brief review of two such risk assessment frameworks:

- OCTAVE (Operationally Critical Threat, Asset and Vulnerability Evaluation) from the Software Engineering Institute at Carnegie Mellon University
- FAIR (Factor Analysis of Information Risk) from The Open Group

These two systems work toward establishing a more secure environment but with two different approaches and sets of priorities. Knowledge of the environment is key to determining security risks and plays a key role in driving priorities.

#### OCTAVE

OCTAVE has undergone multiple iterations. The version this section focuses on is OCTAVE Allegro, which is intended to be a lightweight and less burdensome process to implement. Allegro assumes that a robust security team is not on standby or immediately at the ready to initiate a comprehensive security review. This approach and the assumptions it makes are quite appropriate, given that many operational technology areas are similarly lacking in security-focused human assets. Figure 8-5 illustrates the OCTAVE Allegro steps and phases.



**Figure 8-5** OCTAVE Allegro Steps and Phases (see https://blog.compass-security.com/ 2013/04/lean-risk-assessment-based-on-octave-allegro/).

The first step of the OCTAVE Allegro methodology is to establish a risk measurement criterion. OCTAVE provides a fairly simple means of doing this with an emphasis on impact, value, and measurement. The point of having a risk measurement criterion is that at any point in the later stages, prioritization can take place against the reference model. (While OCTAVE has more details to contribute, we suggest using the FAIR model, described next, for risk assessment.)

The second step is to develop an information asset profile. This profile is populated with assets, a prioritization of assets, attributes associated with each asset, including owners, custodians, people, explicit security requirements, and technology assets. It is important to stress the importance of process. Certainly, the need to protect information does not disappear, but operational safety and continuity are more critical.

Within this asset profile, process are multiple substages that complete the definition of the assets. Some of these are simply survey and reporting activities, such as identifying the asset and attributes associated with it, such as its owners, custodians, human actors with which it interacts, and the composition of its technology assets. There are, however, judgment-based attributes such as prioritization. Rather than simply assigning an arbitrary ranking, the system calls for a justification of the prioritization. With an understanding of the asset attributes, particularly the technical components, appropriate threat mitigation methods can be applied. With the application of risk assessment, the level of security investment can be aligned with that individual asset.

The third step is to identify information asset containers. Roughly speaking, this is the range of transports and possible locations where the information might reside. This references the compute elements and the networks by which they communicate. However, it can also mean physical manifestations such as hard copy documents or even the people who know the information. Note that the operable target here is information, which includes data from which the information is derived.

In OCTAVE, the emphasis is on the container level rather than the asset level. The value is to reduce potential inhibitors within the container for information operation. In the OT world, the emphasis is on reducing potential inhibitors in the containerized operational space. If there is some attribute of the information that is endemic to it, then the entire container operates with that attribute because the information is the defining element. In some cases this may not be true, even in IT environments. Discrete atomic-level data may become actionable information only if it is seen in the context of the rest of the data. Similarly, operational data taken without knowledge of the rest of the elements may not be of particular value either.

The fourth step is to identify areas of concern. At this point, we depart from a data flow, touch, and attribute focus to one where judgments are made through a mapping of security-related attributes to more business-focused use cases. At this stage, the analyst looks to risk profiles and delves into the previously mentioned risk analysis. It is no longer just facts, but there is also an element of creativity that can factor into the evaluation. History both within and outside the organization can contribute. References to similar operational use cases and incidents of security failures are reasonable associations.

Closely related is the fifth step, where threat scenarios are identified. Threats are broadly (and properly) identified as potential undesirable events. This definition means that results from both malevolent and accidental causes are viable threats. In the context of operational focus, this is a valuable consideration. It is at this point that an explicit identification of actors, motives, and outcomes occurs. These scenarios are described in threat trees to trace the path to undesired outcomes, which, in turn, can be associated with risk metrics.

At the sixth step risks are identified. Within OCTAVE, risk is the possibility of an undesired outcome. This is extended to focus on how the organization is impacted. For more focused analysis, this can be localized, but the potential impact to the organization could extend outside the boundaries of the operation.

The seventh step is risk analysis, with the effort placed on qualitative evaluation of the impacts of the risk. Here the risk measurement criteria defined in the first step are explicitly brought into the process.

Finally, mitigation is applied at the eighth step. There are three outputs or decisions to be taken at this stage. One may be to accept a risk and do nothing, other than document the

situation, potential outcomes, and reasons for accepting the risk. The second is to mitigate the risk with whatever control effort is required. By walking back through the threat scenarios to asset profiles, a pairing of compensating controls to mitigate those threat/ risk pairings should be discoverable and then implemented. The final possible action is to defer a decision, meaning risk is neither accepted nor mitigated. This may imply further research or activity, but it is not required by the process.

OCTAVE is a balanced information-focused process. What it offers in terms of discipline and largely unconstrained breadth, however, is offset by its lack of security specificity. There is an assumption that beyond these steps are seemingly means of identifying specific mitigations that can be mapped to the threats and risks exposed during the analysis process.

#### FAIR

FAIR (Factor Analysis of Information Risk) is a technical standard for risk definition from The Open Group. While information security is the focus, much as it is for OCTAVE, FAIR has clear applications within operational technology. Like OCTAVE, it also allows for non-malicious actors as a potential cause for harm, but it goes to greater lengths to emphasize the point. For many operational groups, it is a welcome acknowledgement of existing contingency planning. Unlike with OCTAVE, there is a significant emphasis on naming, with risk taxonomy definition as a very specific target.

FAIR places emphasis on both unambiguous definitions and the idea that risk and associated attributes are measurable. Measurable, quantifiable metrics are a key area of emphasis, which should lend itself well to an operational world with a richness of operational data.

At its base, FAIR has a definition of risk as the probable frequency and probable magnitude of loss. With this definition, a clear hierarchy of sub-elements emerges, with one side of the taxonomy focused on frequency and the other on magnitude.

Loss even frequency is the result of a threat agent acting on an asset with a resulting loss to the organization. This happens with a given frequency called the threat event frequency (TEF), in which a specified time window becomes a probability. There are multiple sub-attributes that define frequency of events, all of which can be understood with some form of measurable metric. Threat event frequencies are applied to a vulner-ability. *Vulnerability* here is not necessarily some compute asset weakness, but is more broadly defined as the probability that the targeted asset will fail as a result of the actions applied. There are further sub-attributes here as well.

The other side of the risk taxonomy is the probable loss magnitude (PLM), which begins to quantify the impacts, with the emphasis again being on measurable metrics. The FAIR specification makes it a point to emphasize how ephemeral some of these cost estimates can be, and this may indeed be the case when information security is the target of the discussion. Fortunately for the OT operator, a significant emphasis on operational efficiency and analysis makes understanding and quantifying costs much easier.

FAIR defines six forms of loss, four of them externally focused and two internally focused. Of particular value for operational teams are productivity and replacement loss. Response loss is also reasonably measured, with fines and judgments easy to measure but difficult to predict. Finally, competitive advantage and reputation are the least measurable.

**Note** The discussion of OCTAVE Allegro and FAIR is meant to give you a grounding in formal risk analysis processes. While there are others, both represent mechanics that can be applied in an OT environment.

#### The Phased Application of Security in an Operational Environment

It is a security practitioner's goal to safely secure the environment for which he or she is responsible. For an operational technologist, this process is different because the priorities and assets to be protected are highly differentiated from the better-known IT environment. The differences have been discussed at length in this chapter, but many of the processes used by IT security practitioners still have validity and can be used in an OT environment. If there is one key concept to grasp, it is that security for an IoT environment is an ongoing process in which steps forward can be taken, but there is no true finish line.

The following sections present a phased approach to introduce modern network security into largely preexisting legacy industrial networks.

#### Secured Network Infrastructure and Assets

Given that networks, compute, or operational elements in a typical IoT or industrial system have likely been in place for many years and given that the physical layout largely defines the operational process, this phased approach to introducing modern network security begins with very modest, non-intrusive steps.

As a first step, you need to analyze and secure the basic network design. Most automated process systems or even hierarchical energy distribution systems have a high degree of correlation between the network design and the operational design. It is a basic tenet of ISA99 and IEC 62443 that functions should be segmented into zones (cells) and that communication crossing the boundaries of those zones should be secured and controlled through the concept of conduits. In response to this, it is suggested that a security professional discover the state of his or her network and all communication channels.

Figure 8-6 illustrates inter-level security models and inter-zone conduits in the process control hierarchy.

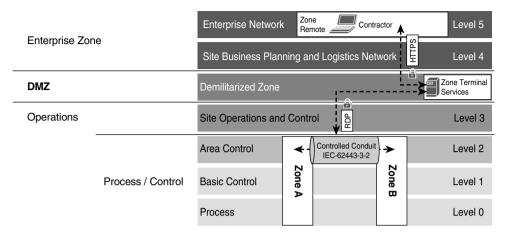


Figure 8-6 Security Between Levels and Zones in the Process Control Hierarchy Model

Normal network discovery processes can be highly problematic for older networking equipment. In fact, the discovery process in pursuit of improved safety, security, and operational state can result in degradation of all three. Given that condition, the network discovery process may require manual inspection of physical connections, starting from the highest accessible aggregation point and working all the way down to the last access layer. This discovery activity must include a search for wireless access points. For the sake of risk reduction, any on-wire network mapping should be done passively as much as possible.

It is fair to note that this prescribed process is much more likely to succeed in a smaller confined environment such as a plant floor. In geographically distributed environments, it may not be possible to trace the network, and in such cases, the long-haul connections may not be physical or may be carried by an outside communication provider. For those sections of the operational network, explicit partnering with other entities is required.

A side activity of this network tracing process is to note the connectivity state of the physical connections. This is not just an exercise to see what fiber or cables are in what ports but to observe the use or operational state of other physical connections, such as USB, SD card, alarm channel, serial, or other connections, at each network appliance. For more modern environments where updated networking devices and protocols are used, tools like NetFlow and IPFIX can also be used to discover the network communication paths.

As the network mapping reaches the aggregation point, it is worthwhile to continue to the connected asset level.

Normally, in an IT environment, the very first stage of discovery is focused on assets connected to the network. Assets remain critical, but from an efficiency and criticality perspective, it is generally recommended to find data paths into and between zones (cells) rather than the serial links between devices within a zone. One thing to continually be on the lookout for is the ever-dangerous, unsecured, and often undocumented convenience port. Any physical port that is not physically locked down or doesn't have an enforceable protection policy is an uncontrolled threat vector.

Once the network is physically mapped, the next step is to perform a connectivity analysis through the switch and router ARP tables and DHCP requests within the network infrastructure. This should help further illuminate connectivity, good or bad, that has occurred. Firewall and network infrastructure data can contribute to understanding what devices are talking to other devices and the traffic paths over which this is done.

At this stage, the network should be reasonably well understood and prepared for secure connectivity.

Modern networking equipment offers a rich set of access control and secured communications capabilities. Starting at the cell/zone level, it is important to ensure that there is a clear ingress/egress aggregation point for each zone. If your communications patterns are well identified, you can apply access control policies to manage who and what can enter those physical portions of the process. If you are not comfortable explicitly controlling the traffic, then begin with alert-only actions. With time, you should be confident enough in your knowledge to apply controls.

At upstream levels, consider traffic controls such as denial of service (DoS) protection, traffic normalization activities, and quality of service (QoS) controls (such as marking and black-holing or rate-limiting scavenger-class traffic). The goal here is to ensure that these aggregated traffic segments are carrying high-priority traffic without impediment.

Network infrastructure should also provide the ability to secure communications between zones via secured conduits (see Figure 8-6). The primary method is encrypted communications in the form of virtual private networks (VPNs). VPNs can come in multiple forms, such as site-to-site, which would be appropriate between a utility substation and a control center, or perhaps in cell-to-cell communications. Remote access controls can be established in more ad hoc situations and utilize the convenience of browserbased VPNs with Secure Sockets Layer (SSL)–based VPNs. If latency concerns are not particularly high, you can use Media Access Control Security (MACSec) hop-by-hop encryption to allow for potential controls and visibility at key junctions.

The next discovery phase should align with the software and configurations of the assets on the network. At this point, the rights and roles of the network administrator may be insufficient to access the required information. Certainly, the network infrastructure and its status are within the network admin's view, but the individual assets likely are not. At this point, organizational cooperation is required for success. For an experienced IT-based network practitioner, this is not an unusual situation. It is very common, especially in larger enterprises, to see a separation of responsibilities and controls between the communications transport and the assets to which they are connected. At the operations level, similar cooperation is required with those responsible for the maintenance of the OT assets.

There are reasonable sources of information describing the configuration state of OT assets. The control systems associated with the processes hold historical data describing what is connected and what those assets are doing. A review of historical data should

provide an idea of what assets are present and what operations are being performed on them, and it should identify such things as firmware updates and health status. The volume of data to analyze may be challenging, but if it is organized correctly, it would be valuable for understanding asset operation.

With an initial asset inventory completed, you can initiate a risk analysis based on the network and assets, and determine an initial scope of security needs.

#### **Deploying Dedicated Security Appliances**

The next stage is to expand the security footprint with focused security functionality. The goal is to provide visibility, safety, and security for traffic within the network. Visibility provides an understanding of application and communication behavior. With visibility, you can set policy actions that reflect the desired behaviors for inter-zone and conduit security.

While network elements can provide simplified views with connection histories or some kind of flow data, you get a true understanding when you look within the packets on the network. This level of visibility is typically achieved with deep packet inspection (DPI) technologies such as intrusion detection/prevention systems (IDS/IPS). These technologies can be used to detect many kinds of traffic of interest, from simply identifying what applications are speaking, to whether communications are being obfuscated, to whether exploits are targeting vulnerabilities, to passively identifying assets on the network.

With the goal of identifying assets, an IDS/IPS can detect what kind of assets are present on the network. Passive OS identification programs can capture patterns that expose the base operating systems and other applications communicating on the network. The organizationally unique identifier (OUI) in a captured MAC address, which could have come from ARP table exploration, is yet another means of exposure. Coupled with the physical and historical data mentioned before, this is a valuable tool to expand on the asset inventory without having to dangerously or intrusively prod critical systems.

Application-specific protocols are also detectable by IDS/IPS systems. For more IT-like applications, user agents are of value, but traditionally, combinations of port numbers and other protocol differentiators can contribute to identification. Some applications have behaviors that are found only in certain software releases. Knowledge of those differences can help to determine the software version being run on a particular asset.

Within applications and industrial protocols are well-defined commands and, often, associated parameter values. Again, an IDS/IPS can be configured to identify those commands and values to learn what actions are being taken and what associated settings are being changed.

All these actions can be done from a non-intrusive deployment scenario. Modern DPI implementations can work out-of-band from a span or tap. Viewing copies of packets has no impact on traffic performance or latency. It is easily the safest means of getting deep insight into the activities happening on a network.

Visibility and an understanding of network connectivity uncover the information necessary to initiate access control activity. Access control is typically achieved with access control lists (ACLs), which are available on practically all modern network equipment. For improved scalability, however, a dedicated firewall would be preferred. Providing strong segmentation and zone access control is the first step. Access control, however, is not just limited to the typical address and protocol identifiers. Modern firewalls have the ability to discern attributes associated with the user accessing the network, allowing controls to be placed on the "who" element also. In addition, access control can be aligned with applications and application behaviors. Equipped with the right toolset, a modern OT practitioner can ensure that only those operators in a certain user class can initiate any external commands to that particular asset.

Safety is a particular benefit as application controls can be managed at the cell/zone edge through an IDS/IPS. The same technologies that observe the who and what can also manage the values being passed to the target asset. For example, in a manufacturing scenario where a robot operates, there may be an area frequented by workers who are within the potential range of the robot's operation. The range is unique to the physical layout of the cell, and parameter changes could cause physical harm to a plant worker. With an IDS/IPS, the system can detect that a parameter value exceeds the safety range and act accordingly to ensure worker safety.

Safety and security are closely related linguistically (for example, in German, the same word, Sicherheit, can be used for both), but for a security practitioner, security is more commonly associated with threats. Threat identification and protection is a key attribute of IPSs using DPI.

Mature IPSs have thousands of threat identifiers, which address the complete range of asset types where remotely exploitable vulnerabilities are known. In some cases, the nature of the threat identifier is generic enough that it addresses a common technique without having to be associated with a particular application instance of the vulnerability type.

Placement priorities for dedicated security devices vary according to the security practitioner's perception of risk. If visibility is incomplete and concern dictates that further knowledge is necessary prior to creating a proactive defense, the security device should be placed where that gap is perceived. It is important to note that the process of gaining visibility or addressing risk is dynamic. Networks change, and as knowledge is gained, new priorities (either in the form of visible threats or a reduction of gaps) creates new points of emphasis. Given this dynamism, consider the idea that placement of a dedicated security device can change as well. In other words, just because you start with a device in one location does not mean you can't move it later to address security gaps.

Inevitably a decision must be made. Here we discuss some of the relative merits of different placement locations. Placement at the operational cell is likely the most fine-grained deployment scenario. By *fine-grained* we mean that it is the lowest portion of a network that gives network-based access to the lowest level of operational assets. As discussed earlier, the nature of the deployment—out-of-band or in-line—depends on the organization's comfort level for in-line operation and desire to actually exert control. In either case, the industrial security appliance should be attached directly to the switch, which denotes the access point into the cell. This location gives the greatest level of control for safety controls, visibility, and threats. If network design has properly segmented to a single zone entry point, then this is an optimal deployment location. For safety considerations, application control can be exerted to ensure that application changes will not allow for dangerous settings. Threats can be mitigated as they traverse the device, and traffic entering and exiting the cell can be made visible.

A particularly valuable function is enabled if a security device can terminate VPNs in addition to performing deep packet inspection. Secured communication, potentially from a vendor representative outside the organization, can be terminated at the ingress to the device and then inspected. The time cost of the termination would be similar to what would be done on the switch, and then inspection of what that remote user accessing the network is doing is viable. Naturally, any potential threat traffic can be halted as well.

If the zone/cell houses critical infrastructure and remote operation is requisite, a redundant high-availability configuration for both the network and security infrastructure is advised.

For the purposes of pure visibility, hanging off a mirror or span port from the switch would be optimal. For control capabilities, one must be in-line to truly act on undesired traffic. In most cases, the preferred location is upstream of the zone/cell access switch between the aggregation layer and the zone switch. It may be viable to have the security device between the zone assets and the zone access switch as well.

For broader, less detailed levels of control, placement of dedicated security devices upstream of the aggregation switches is the preferred approach. If the network has multiple zones going through the aggregation switch with mostly redundant functionality but with no communication between them, this may be a more efficient point of deployment.

At some point, a functional layer above the lowest zone layer becomes connected to the network, and there should be a device located between those functions and their OT charges in the zones/cells. At that next layer up, there may be HMIs or other lower-level operational tools. For safety considerations, a control point between that layer and the cell is valuable.

At the higher level of the network are a good number of higher-function assets, such as standard network elements (for example, directory servers, network monitoring tools, remote access plus proxy servers, print servers, security control elements). More operationally focused functionality involves elements such as engineering workstations and operations control applications. Depending on the diversity and network topologies at play, these operational structures could be replicated within their own subzones (subnets) at the same level. There may be justification for using a dedicated security device between the subzones, depending on the need to control access, but for the most part, this is a zone that needs controls placed above and below.

Below is where industrial awareness and, potentially, hardware ruggedization is more likely to be needed. With some amount of industrial traffic traversing this layer, a dedicated and security-aware tool would be advisable.

Above this highest level, a dedicated security device with IT-centric threat controls is recommended. If the applications hosted here are similar in nature to those found in IT environments (for example, Windows- or Linux-based applications), this requires common networking infrastructure, web-based access, and so on for proper visibility, control, and protection. Applying such controls to all ingress points (above and below) is important. There should be no assumptions made that an IT-centric threat can only emanate from the IT/enterprise layer above the DMZ. Attackers would not limit themselves to such thinking.

There is evidence that end-of-life OS and software components exist in operational environments. An all-too-common and unfortunate attribute of such systems is that further patching for security vulnerabilities is likely unavailable. To protect those systems after their official end-of-support date, the concept of a "virtual patch" layer may be possible. The idea is that protections for vulnerabilities can be applied through the network path by which these systems communicate. While this is not a substitute for keeping abreast of patching, it may be a mitigation approach that fits your organization's risk acceptance policy.

At the logical edge of the operational space is the DMZ (demilitarized zone)—a security boundary between two diverged compute realms. Assets in this area are meant to bridge communications in a secure fashion between the enterprise's IT realm and the industrial OT realm. Security should be applied both above and below this layer.

Before we leave the second phase of operational security, it is important to reemphasize that security, in whatever location, is an ongoing process. The policies applied and the knowledge gained should never stagnate. Conditions will inevitably change, so security deployments and sometimes networks themselves must change to adapt. Where you place your security enforcement products and the policies they employ must be ready to change with them.

#### Higher-Order Policy Convergence and Network Monitoring

So far we have focused on very basic concepts that are common and easily implemented by network engineering groups. Finding network professionals with experience performing such functions or even training those without prior experience is not difficult.

Another security practice that adds value to a networked industrial space is convergence, which is the adoption and integration of security across operational boundaries. This means coordinating security on both the IT and OT sides of the organization. Convergence of the IT and OT spaces is merging, or at least there is active coordination across formerly distinct IT and OT boundaries. From a security perspective, the value follows the argument that most new networking and compute technologies coming to the operations space were previously found and established in the IT space. It is expected to also be true that the practices and tools associated with those new technologies are likely to be more mature in the IT space. There are advanced enterprise-wide practices related to access control, threat detection, and many other security mechanisms that could benefit OT security. As stated earlier, the key is to adjust the approach to fit the target environment.

Several areas are more likely to require some kind of coordination across IT and OT environments. Two such areas are remote access and threat detection. For remote access, most large industrial organizations backhaul communication through the IT network. Some communications, such as email and web browsing, are obvious communication types that are likely to touch shared IT infrastructure. Often vendors or consultants who require some kind of remote access to OT assets also traverse the IT side of the network. Given this, it would be of significant value for an OT security practitioner to coordinate access control policies from the remote initiator across the Internet-facing security layers, through the core network, and to a handoff point at the industrial demarcation and deeper, toward the IoT assets. The use of common access controls and operational conditions eases and protects network assets to a greater degree than having divergent groups creating ad hoc methods. Using location information, participant device security stance, user identity, and access target attributes are all standard functions that modern access policy tools can make use of. Such sophistication is a relatively new practice in industrial environments, and so, if these functions are available, an OT security practitioner would benefit from coordination with his or her IT equivalents.

Network security monitoring (NSM) is a process of finding intruders in a network. It is achieved by collecting and analyzing indicators and warnings to prioritize and investigate incidents with the assumption that there is, in fact, an undesired presence.

The practice of NSM is not new, yet it is not implemented often or thoroughly enough even within reasonably mature and large organizations. There are many reasons for this underutilization, but lack of education and organizational patience are common reasons. To simplify the approach, there is a large amount of readily available data that, if reviewed, would expose the activities of an intruder.

It is important to note that NSM is inherently a process in which discovery occurs through the review of evidence and actions that have already happened. This is not meant to imply that it is a purely postmortem type of activity. If you recognize that intrusion activities are, much like security, an ongoing process, then you see that there is a similar set of stages that an attacker must go through. The tools deployed will slow that process and introduce opportunities to detect and thwart the attacker, but there is rarely a single event that represents an attack in its entirety. NSM is the discipline that will most likely discover the extent of the attack process and, in turn, define the scope for its remediation.

#### Summary

As industries modernize in pursuit of operational efficiencies, improved safety, and competitive agilities, they must do so securely. Modernization processes frequently initiate greater connectivity in the context of older and highly vulnerable OT assets and processes. Security is a process that must be applied throughout the lifecycle of that change and operation. To achieve security, an organization must be able to define risks and make informed choices about how best to address them.

Fortunately, much of what is available to minimize risks from threats is readily available. Network connectivity can be made secure with the right equipment and policies. Threats from unsafe practices, attacks, and remote access needs can be identified and controlled with dedicated industrial security appliances and practices. With time, there are opportunities to expand risk reduction through convergence and cooperation. Learning from the more extensive and mature security practices and tools in IT environments as well as coordinating layers of defense to protect critical industrial assets are key security enablers for operational environments.

# Index

### **Numbers**

3GPP (3rd Generation Partnership Project), 142–146
4G/LTE. *See* cellular technologies
6Lo working group, 164–165
6LoWPAN, 109

adaptation layers, 159–160
fragmentation, 162–163
header compression, 161–162
mesh addressing, 163–164

6TiSCH, 165–167
802.11ah, 56

### A

acceleration sensors, 77 access network sublayer (simplified IoT architectural model), 43, 48–54 access technologies cellular technologies, 142–146 *competitive technologies*, 146 *LTE Cat 0, 143 LTE-M, 143–144* 

NB-IoT, 144-145 standardization and alliances. 142 - 143topologies, 146 communications criteria constrained nodes, 103-104 constrained-node networks, 104-107 data rate and throughput, 104 - 105frequency bands, 98-101 latency, 105-106 overhead and payload sizes, 106-107 power sources, 101–102 range, 96–98 topologies, 102–103 IEEE 802.11ah, 130-133 competitive technologies, 133 MAC layer, 131–132 physical layer, 131 security, 133 standardization and alliances. 130-131 topologies, 132–133

IEEE 802.15.4, 108–118 competitive technologies, 117-118 MAC layer, 114–116 physical layer, 113–114 protocol stacks, 108–112 security, 116-117 topologies, 116 IEEE 1901.2a, 124-130 competitive technologies, 129 MAC layer, 127–128 physical layer, 126–127 security, 128–129 standardization and alliances. 125 - 126topologies, 128 IEEE802.15.4g/IEEE 802.15.4e, 118 - 124competitive technologies, 124 *MAC layer*, 121–123 physical layer, 120–121 security, 123 standardization and alliances. 119-120 topologies, 123 LoRaWAN, 134–142 competitive technologies, 140-141 MAC layer, 136–138 physical layer, 135–136 security, 139–140 standardization and alliances. 134 - 135topologies, 138–139 ACE (Authentication and Authorization for Constrained Environments) working group, 173 acid gas, 313

acoustic sensors, 78 actuators in agriculture, 83 classifications of, 82-83 MEMS devices, 83–84 sensors versus, 81-82, 83 Ad hoc On-Demand Distance Vector (AODV), 111 adaptation layers, 159-160 adaptation of IP adoption versus, 152–154 for SCADA, 183-185 adoption of IP, adaptation versus, 152 - 154advanced metering infrastructure (AMI), 371-372 **AES** (Advanced Encryption Standard), 116-117 agriculture actuators in. 83 sensors in, 78-79 AI (artificial intelligence) in machine learning, 212–213 air quality monitoring in smart cities, 409-411 airline industry, data generation of, 206 - 207alliances. See standardization AMI (advanced metering infrastructure), 371–372 analytic databases, 222-223 analytics applications. See also data analytics control applications versus, 59-60 data versus network analytics, 60–61 analytics processing unit (APU), core functions, 232-235 antennas

leaky coax, 475 for wireless mesh topologies, 473-474 antivirus (AV) management use case, 341 AODV (Ad hoc On-Demand Distance Vector), 111 Apache Flink, 228–229 Apache Kafka, 227–228 Apache Spark, 228 Apache Storm, 228–229 application and analytics layer (simplified IoT architectural model), 44, 59-63 application protocols, transport methods application layer protocol not present, 180-182 categories of, 180 CoAP, 191-196 MQTT, 196-203 SCADA, 182-189 web-based protocols, 189-191 applications layer IoT Reference Model. 38 oneM2M. 34 applications requirements in mining, 479 - 480APU (analytics processing unit), core functions, 232-235 architecture. See network architecture artificial intelligence (AI) in machine learning, 212-213 Ashton, Kevin, 4 asset inventory use case, 338-339 asset location tracking use case, 334-335 asset monitoring in oil and gas industry, 341-342

ATSM Standard E2213–03, 432
Authentication and Authorization for Constrained Environments (ACE) working group, 173
authentication on constrained nodes, 173
automobile racing, edge streaming analytics in, 230–231
AV (antivirus) management use case, 341
availability in OT security, 261

### В

backhaul. See gateways and backhaul network sublayer back-to-back links, 470 BACnet (Building Automation and Control Network), 16 balancing tier (GridBlocks), 353 BAS (building automation system), 16 Bell, Alexander Graham, 356 big data. See also data analytics challenge of, 23 characteristics of, 220-222 edge streaming analytics versus, 231 - 232Hadoop, 224-230 MPP databases, 222–223 NoSQL, 223-224 biosensors, 78 Bluetooth for roadways, 427–428 **Building Automation and Control** Network (BACnet), 16 building automation system (BAS), 16 buildings, sensors in, 15-19 buses. See mass transit; school bus safety

### C

cars

challenges in, 418-419 connected cars use case, 421-422 connected fleets use case, 422 data generation of, 11-12 self-driving, 8-9 sensors in, 9, 75 cellular technologies, 56, 142-146 competitive technologies, 146 LTE Cat 0, 143 LTE-M, 143–144 in mining, 474–475 NB-IoT, 144-145 for roadways, 428 standardization and alliances, 142 - 143topologies, 146 chemical sensors, 78 CIP (Common Industrial Protocol), 293-294 city layer in smart cities, 394–395 city planning. See smart cities cloud computing in data center layer (smart cities), 395 - 397on-premises versus, 398 relationship with fog and edge computing, 68-70 cluster star topologies, 52 cluster tree topologies, 52 CNG (compressed natural gas), 313 **CoAP** (Constrained Application Protocol), 58-59, 191-196 DICE working group, 173 message fields, 193

message types, 194–195 MOTT versus, 203 collaboration and processes layer (IoT Reference Model), 38 collaboration in mining, 465 Common Industrial Protocol (CIP), 293-294 communication protocols for WSNs, 92-93 communications criteria for smart object connections, 96 constrained nodes, 103-104 constrained-node networks, 104-107 data rate and throughput, 104–105 frequency bands, 98-101 latency, 105-106 overhead and payload sizes, 106-107 power sources, 101-102 range, 96-98 topologies, 102-103 communications network layer (simplified IoT architectural model), 43, 46-59. See also **IP** (Internet Protocol) access network sublayer, 48–54 gateways and backhaul network sublayer, 54-56 IoT network management sublayer, 58 - 59network transport sublayer, 56–58 competitive technologies for cellular technologies, 146 for IEEE 802.11ah wireless access technology, 133 for IEEE 802.15.4 wireless access technology, 117-118 for IEEE 1901.2a wired access technology, 129

for IEEE802.15.4g/IEEE 802.15.4e wireless access technologies, 124 for LoRaWAN wireless access technology, 140-141 compressed natural gas (CNG), 313 condensate, 313 confidentiality in OT security, 261 connected buildings use case, 15–19 connected cars use case, 421-422 connected environment use case, 409-411 connected factory use case, 12-15 business improvements, 281 challenges in, 13, 278 edge computing in, 304–306 IoT technologies in, 279 network architecture CPwE (Converged Plantwide Ethernet) reference model, 284 - 293IACS (Industrial Automation and Control Systems) reference model, 282–284 security, 299-304 identity services, 303-304 IDMZ (industrial demilitarized zone), 302-303 NAT (Network Address *Translation*), 300–302 software, ubiquity of, 279-281 connected fleets use case, 422 connected oil field use case, 323-324 connected pipeline use case, 324-325 connected refinery use case, 326 network architecture, 326–327 control room networks, 327 wired networks, 328 wireless networks, 328–332 connected roadways. See roadways

connected stations use case. 446-447 connected street lighting use case. 401-404 connecting smart objects access technologies cellular technologies, 142–146 IEEE 802.11ab, 130-133 *IEEE 802.15.4*, *108–118* IEEE 1901.2a, 124-130 IEEE802.15.4g/IEEE 802.15.4e, 118 - 124LoRaWAN, 134–142 communications criteria, 96 constrained nodes, 103-104 constrained-node networks. 104-107 data rate and throughput, 104-105 frequency bands, 98–101 latencv, 105-106 overhead and payload sizes, 106-107 power sources, 101–102 range, 96–98 topologies, 102–103 connections to IoT, statistics for, 7-8 connectivity challenges in mining, 457-459 connectivity layer (IoT Reference Model). 36-37. See also IP (Internet Protocol) Connectivity phase, 5 **Constrained Application Protocol** (CoAP), 58-59, 191-196 DICE working group, 173 message fields, 193 message types, 194–195 MQTT versus, 203

constrained nodes, 90 authentication and encryption, 173 classes of. 103-104 IP optimization, 155 constrained-node networks, 104–107. See also LLNs (low-power and lossy networks) authentication and encryption, 173 IP optimization, 156–157 constraints challenge of, 30, 32 RPL. 171-172 control applications, analytics applications versus, 59-60 control room networks in oil and gas industry, 327 conventional oil and natural gas, 310 **Converged Plantwide Ethernet** (CPwE) reference model, 284–286 resilient network design, 286–289 wireless networks, 289–293 convergence in security, 272-273 Core IoT Functional Stack. 43–63 application and analytics layer, 59 - 63communications network layer, 46 - 59access network sublayer, 48–54 gateways and backbaul network sublayer, 54–56 IoT network management sublayer, 58–59 network transport sublayer, 56-58 physical layer, 44-46 cows, sensors on, 19 **CPwE** (Converged Plantwide Ethernet) reference model, 284-286

resilient network design, 286–289 wireless networks, 289–293 CSMA/CA (Collision Sense Multiple Access/Collision Avoidance), 108 current differential protection, 364–365

### D

DAG (directed acyclic graph), 168-169 daisy-chaining links, 470 DASH7. 117-118 data abstraction layer (IoT Reference Model), 38 data accumulation layer (IoT Reference Model), 38 data aggregation in WSNs, 90-91 data analytics big data characteristics of, 220-222 Hadoop, 224–230 MPP databases, 222-223 NoSOL. 223-224 business benefits, 61-62 challenge of, 23, 30, 32, 206–207, 211 - 212data in motion versus data at rest. 209 distributed analytics systems, 235 - 236edge streaming analytics in automobile racing, 230–231 big data versus, 231–232 core functions, 232–235 machine learning, 212 artificial intelligence in, 212–213 IoT applications for, 218–220

neural networks, 215-218 supervised learning, 213-214 unsupervised learning, 214–215 in mining, 480–481 network analytics versus, 60-61 in oil and gas industry, 341-342 predictive analysis, 220 in public safety, 506-508 in smart cities, 386-387 structured versus unstructured data. 207 - 208types of results, 209-211 data at rest, 209 data brokers, 12, 181-182 data center layer in smart cities, 395-397 data in motion, 209 data management. See IoT Data Management and Compute Stack data rate of access technologies, 104-105 in LoRaWAN, 135-136 DataNodes, 225 dedicated security appliances, deploying, 269-272 dedicated short-range communication (DSRC), 54-55, 428-434 deep learning, 218 demand response use case, 372-375 demilitarized zone (DMZ), 272 IDMZ (industrial demilitarized zone), 302-303 descriptive data analysis, 210 destination-oriented directed acyclic graph (DODAG), 168-170 device insecurity, 254-255 device mounting factors for smart objects, 48

diagnostic data analysis, 210 in school bus safety, 511 DICE (DTLS in Constrained Environment) working group, 173 digital ceiling, 17-19 digitization defined. 6-7 in oil and gas industry benefits of, 319-321 challenges in, 316-319 directed acyclic graph (DAG), 168-169 discrete manufacturing, 281 distance protection, 363-365 distributed analytics systems, 235-236 **Distributed Network Protocol** (DNP3), 183-185, 252 distribution automation use case, 374-376 distribution stage (power utilities), 347 security, 378-380 distribution tiers (GridBlocks), 352 DMZ (demilitarized zone), 272 IDMZ (industrial demilitarized zone). 302 - 303**DNP3** (Distributed Network Protocol), 183-185, 252 DODAG (destination-oriented directed acyclic graph), 168–170 driver behavior monitoring in school bus safety, 510-511 driver safety in mining, 460-461 drivers of network architecture, 29-30 constraints, 32 data analytics, 32 legacy device support, 32-33 scale, 30 security, 31

dry gas, 313 DSRC (dedicated short-range communication), 54–55, 428–434 DTLS in Constrained Environment (DICE) working group, 173

### Ε

EBRs (enhanced beacon requests), 122 EBs (enhanced beacons), 122 economic impact of smart cities. 386-388 edge computing, 68 in connected factories, 304–306 relationship with fog and cloud computing, 68-70 edge computing layer (IoT Reference Model), 37-38 edge streaming analytics in automobile racing, 230–231 big data versus, 231-232 core functions, 232–235 Edison, Thomas, 356 efficiency in mining, 464-465 of smart services, 62-63 electric utilities. See utilities electrical actuators, 82 electromagnetic actuators, 83 electromechanical actuators, 82 emergency response IoT architecture, 493-494 mobile command center, 494-501 compute and applications services, 499-501 network and security services, 495-499 mobile vehicles (land, air, sea), 501-506

compute and applications services, 504-506 network and security services, 502-504 encryption on constrained nodes, 173 Enhanced Acknowledgement frame, 122 enhanced beacon requests (EBRs), 122 enhanced beacons (EBs), 122 environmental factors in mining, 455, 457–459 for smart objects, 46-47 environmental monitoring in mining, 463-464 **ERPS** (Ethernet Ring Protection Switching), 289 Ethernet. 56 EtherNet/IP. 293-294, 295 evolutionary phases of the Internet, 5 - 6examples CoAP URI format, 194 decoding temperature and relative humidity sensor data, 181 show wpan <interface> rpl tree command from Cisco CGR-1000, 172 **Extensible Messaging and Presence** (XMPP), 58, 190 external vendor dependence, 255-256

### F

factories. *See also* connected factory use case, sensors in, 13–14 FAIR (Factor Analysis of Information Risk), 265–266 FAN (field area network), 49 in utilities, 367–376 *advanced metering infrastructure (AMI)*, 371–372

benefits of, 370 demand response use case, 372-375 distribution automation use case. 374-376 security, 378-380 FFDs (full-function devices), 52 fleets challenges in, 419 network architecture, 436-439 use case, 422 Flexible NetFlow (FNF), 238–242 Flex-LSP, 368 Flink. 228–229 flow analytics benefits of. 238 Flexible NetFlow (FNF), 238-242 flow records, 240 flow sensors, 77 FNF (Flexible NetFlow), 238-242 FNF Exporter, 240 FNF Flow Monitor, 240 fog computing, 65–68 distributed analytics and, 236 relationship with cloud and edge computing, 68-70 in smart cities, 398 force sensors, 77 forwarding in 6TiSCH, 167 fossil fuels. See oil and gas industry Fragment Forwarding (FF), 167 fragmentation for 6LoWPAN, 162 - 163frameworks. See network architecture frequency bands of access technologies, 98-101 full mesh topologies, 54

full-function devices (FFDs), 52 future of smart grid, 381–382

### G

G3-PLC, 129 gas. See oil and gas industry gas monitoring, economic impact of, 387 gateways and backhaul network sublayer (simplified IoT architectural model), 44, 54-56 generation stage (power utilities), 347 global strategies for smart cities, 389-390 **GOOSE** (Generic Object Oriented Substation Event), 253, 359, 359-360 GridBlocks reference model, 350-352 FAN GridBlock, 367-376 advanced metering infrastructure (AMI), 371-372 benefits of, 370 demand response use case, 372-375 distribution automation use case, 374-376 primary substation GridBlock, 356-362 IEC 61850, 357-361 resilient network design, 362 SCADA, 356-358 system control GridBlock, 363–368 current differential protection, 364-365 distance protection, 363–365 WAN design, 365–368 tiers in, 352-356

### Η

Hadoop, 224-230 Hadoop ecosystem, 227-230 HAN (home area network), 49 hazardous gas detection in mining, 462 HDFS (Hadoop Distributed File System), 224 header compression for 6LoWPAN, 161-162 headers, RPL, 170-171 heavy oils, 311 **High-Availability Seamless** Redundancy (HSR), 362-363 history of IoT (Internet of Things), 4-6 of OT security, 246-249 of public safety technology adoption, 488-489 home area network (HAN), 49 HomePlug Alliance, 125–126 hop-by-hop scheduling, 166 HSR (High-Availability Seamless Redundancy), 362-363 HTTP, 58, 189-190 humidity sensors, 78 hydraulic actuators, 83

IACS (Industrial Automation and Control Systems) reference model, 282–284, 286–289
ICCP (Inter-Control Communications Protocol), 252
identity services in connected factories, 303–304
IDMZ (industrial demilitarized zone), 302–303 IDS/IPS (intrusion detection/ prevention systems), 269-270 **IEC** (International Electrotechnical Commission) protocols, 253 IEC 61850, 357-361 migration to, 361 process bus, 360-361 station bus, 359-360 IEEE 802.11 wireless mesh networks in mining, 468–474 in oil and gas industry, 328-329 IEEE 802.11ah wireless access technology, 130-133 competitive technologies, 133 MAC layer, 131–132 physical layer, 131 security, 133 standardization and alliances, 130 - 131topologies, 132-133 IEEE 802.15.4 wireless access technology, 108-118 competitive technologies, 117–118 MAC layer, 114-116 in mining, 476 in oil and gas industry, 329–332 physical layer, 113-114 protocol stacks, 108–112 security, 116-117 topologies, 116 IEEE 802.15.4e wireless access technology, 118-124 competitive technologies, 124 MAC layer, 121–123 physical layer, 120-121 security, 123 standardization and alliances, 119-120 topologies, 123

IEEE 802.15.4g wireless access technology, 118-124 competitive technologies, 124 MAC layer, 121–123 physical layer, 120-121 security, 123 standardization and alliances. 119-120 topologies, 123 IEEE 802.15.4u wireless access technology, 119 IEEE 802.15.4v wireless access technology, 119 IEEE 1901.2a wired access technology, 124-130 competitive technologies, 129 MAC layer, 127–128 physical layer, 126-127 security, 128-129 standardization and alliances, 125 - 126topologies, 128 IEEE P1556 standards, 432 IEEE P1609 standards. 432–433 IEs (information elements), 122 **IIRA** (Industrial Internet Reference Architecture), 40 IMA (Intersection Movement Assist), 10-11 Immersive Experiences phase, 5, 6 Industrial Automation and Control Systems (IACS) reference model, 282-284, 286-289 industrial demilitarized zone (IDMZ), 302-303 Industrial Internet Reference Architecture (IIRA), 40 industrial protocols CIP (Common Industrial Protocol), 293 - 294

EtherNet/IP, 293–294, 295 Modbus, 298 MRP (Media Redundancy Protocol), 297 - 298**PROFINET**, 294–296 security challenges, 250–254 Industrial Revolutions, 14 industrial security, 299-304 identity services, 303-304 IDMZ (industrial demilitarized zone), 302 - 303NAT (Network Address Translation), 300 - 302information elements (IEs), 122 information sharing in public safety, 485-486 inter-agency collaboration, 491–493 public-private partnership in, 486–487 information technology. See IT (information technology) inherited learning, 218 integrity in OT security, 261 intelligent devices. See smart objects intelligent nodes. See smart objects intelligent products. See smart objects intelligent things. See smart objects inter-agency collaboration, 491–493 interchange tier (GridBlocks), 353 **Inter-Control Communications** Protocol (ICCP), 252 International Electrotechnical Commission (IEC) protocols, 253 Internet, evolutionary phases of, 5–6 Internet of Everything (IoE), 7 Internet of Things. See IoT (Internet of Things) **Internet of Things-Architecture** (IoT-A), 40

Internet Protocol. See IP (Internet Protocol) **Internet Protocol for Smart Objects** (IPSO) Alliance, 174 interoperability, challenge of, 24 Intersection Movement Assist (IMA), 10 - 11intra-control center/intra-data center tier (GridBlocks), 352 intrusion detection/prevention systems (IDS/IPS), 269-270 IoE (Internet of Everything), 7 IoT (Internet of Things) challenges in, 23-24 digitization and, 6-7 history of, 4-6 impact of manufacturing industry, 12–15 smart connected buildings, 15 - 19smart creatures, 19-21 statistics. 7–8 transportation industry, 8-12 as Internet evolutionary phase, 5, 6 network architecture constraints of, 32 Core IoT Functional Stack, 43 - 63data analytics in, 32 drivers, 29-30 IIRA (Industrial Internet Reference Architecture), 40 IoT Data Management and Compute Stack, 63-70 IoT Reference Model, 35–39 IoT-A. 40 IT network architecture versus, 28 - 30legacy device support, 32–33

oneM2M. 33-35 Purdue Model for Control Hierarchy, 40. See also Purdue Model for Control Hierarchv scale of, 30 security of, 31 simplified IoT architecture, 40 - 43IoT Data Management and Compute Stack. 63-70 edge computing, 68 fog computing, 65–68 relationship among cloud, edge, fog computing, 68-70 IoT devices. See smart objects IoT network management sublayer (simplified IoT architectural model), 44, 58-59 IoT Reference Model, 35–39 IoT World Forum (IoTWF), 35-39 IoT-A (Internet of Things-Architecture), 40 IoTWF (IoT World Forum), 35-39 **IP** (Internet Protocol) adoption versus adaptation, 152-154 advantages of, 150-152 optimization, 154 6Lo working group, 164-165 6LoWPAN, 159-160 6TiSCH, 165-167 constrained nodes, 155 constrained-node networks, 156-157 fragmentation, 162-163 header compression, 161-162 mesh addressing, 163-164 RPL, 167-172 SCADA adaptation for, 183-185

tunneling SCADA over, 185–187 versions, 157-158 **IPSO (Internet Protocol for Smart Objects**) Alliance, 174 IPv6 Forwarding (6F), 167 IPv6 Ready Logo, 175 ISA100.11a, 109 IT (information technology) convergence with OT (operational technology), 21–22 device mounting factors, 48 environmental factors, 46–47 in mobile command center, 499-501 network architecture. IoT network architecture versus, 28-30 power sources, 48 responsibilities in IoT Reference Model. 38-39 in utilities, 348-350

# K

Kafka, 227–228

#### L

Lambda Architecture, 229–230 LAN (local area network), 50 last-mile connectivity, 153–154 latency of access technologies, 105–106 leaky coax, 475 legacy device support challenge of, 30, 32–33 security challenges, 250 licensed spectrum, 98–99, 467 lifecycle of mines, 450 light sensors, 78 lighting systems connected street lighting use case, 401-404 digital ceiling, 17–19 lightning monitoring in mining, 461 liquefied natural gas (LNG), 313 liquefied petroleum gas (LPG), 313 living things, sensors on, 19–21 LLNs (low-power and lossy networks), 104. See also constrained-node networks data rate and throughput, 104–105 IP optimization, 156-157 latency, 105-106 overhead and payload sizes, 106-107 SCADA transport with MAP-T, 188-189 LNG (liquefied natural gas), 313 local area network (LAN), 50 local learning, 218 location of bus in school bus safety, 508-509 location services in mining, 461–464 long range technologies, 98 LoRaWAN wireless access technology, 134-142 competitive technologies, 140–141 MAC layer, 136-138 physical layer, 135–136 security, 139-140 standardization and alliances, 134 - 135topologies, 138-139 low-power and lossy networks (LLNs). See LLNs (low-power and lossy networks) LPG (liquefied petroleum gas), 313 LPWA (Low-Power Wide-Area), 134, 140-141

LTE Cat 0, 143 LTE variations. *See* cellular technologies LTE-M, 143–144

#### Μ

M2M (machine-to-machine) communications, 33 MAC layer for IEEE 802.11ah wireless access technology, 131-132 for IEEE 802.15.4 wireless access technology, 114-116 for IEEE 1901.2a wired access technology, 127-128 for IEEE802.15.4g/IEEE 802.15.4e wireless access technologies, 121 - 123for LoRaWAN wireless access technology, 136-138 machine learning (ML), 212 artificial intelligence in, 212-213 IoT applications for, 218-220 neural networks, 215-218 supervised learning, 213-214 unsupervised learning, 214–215 machine-to-machine (M2M) communications, 33 MANET (mobile ad hoc network), 496 manufacturing industry connected factory use case, 12–15 business improvements, 281 challenges in, 13, 278 CPwE (Converged Plantwide Ethernet) reference model, 284 - 293edge computing in, 304–306

IACS (Industrial Automation and Control Systems) reference model, 282-284 IoT technologies in. 279 security, 299-304 software, ubiquity of, 279-281 industrial protocols CIP (Common Industrial Protocol), 293-294 EtherNet/IP. 293-294, 295 Modbus, 298 MRP (Media Redundancy Protocol), 297-298 **PROFINET**, 294–296 Manufacturing Message Specification (MMS), 253, 359 MapReduce, 224, 226-227 MAP-T (Mapping of Address and Port using Translation), 158, 188-189 market forces in mining, 456 mass transit, 414 challenges in, 416-417, 419-420 network architecture, 440-441 security, 441 South American bus example, 420 - 421use case, 422-427 massively parallel processing (MPP) databases, 222-223 master/slave relationships, 184 maximum transmission unit (MTU), 162 mechanical actuators, 82 Media Redundancy Protocol (MRP), 297-298 medium range technologies, 97-98 MEMS (micro-electro-mechanical systems), 83-84

Mesh Access Point (MAP), 470 mesh addressing for 6LoWPAN, 163-164 mesh topologies, 53-54, 102-103 for IEEE 802.15.4 wireless access technology, 116 for IEEE 1901.2a wired access technology, 128 for IEEE802.15.4g/IEEE 802.15.4e wireless access technologies, 123 in mining, 468-474 in oil and gas industry, 328-329 mesh-over, 116, 163-164 mesh-under, 116, 163-164 Message Queue Telemetry Transport (MQTT), 59, 196-203 CoAP versus, 203 message types, 198-199 QoS levels, 201–202 metrics, RPL, 171-172 microactuators, 83 micro-electro-mechanical systems (MEMS), 83-84 migration to IEC 61850, 361 mining industry challenges in connectivity, 457-459 environmental factors, 455, 457 - 459OT (operational technology) roles, 456-457 safety, 455 scale, 451-455 security, 456 volatile markets, 456 defined. 449-450 lifecycle of mines, 450 network architecture, 467–468

applications requirements, 479 - 480cellular technologies, 474–475 core network deployment, 478-479 data processing, 480-481 IEEE 802.11 wireless mesh networks, 468-474 IEEE 802.15.4 wireless access technology, 476 isolated versus connected networks, 476-478 in underground mining, 475 security, 466 use cases, 459 collaboration. 465 efficiency improvements, 464-465 location services, 461–464 safety, 459-461 mission continuum in public safety, 489-490 mission fabric in public safety, 490-491 mist computing, 68 MMS (Manufacturing Message Specification), 253, 359 mobile ad hoc network (MANET), 496 mobile command center in emergency response architecture, 494-501 compute and applications services, 499-501 network and security services, 495-499 mobile process control network operator use case, 332 mobile vehicles (land, air, sea) in emergency response architecture, 501-506

compute and applications services, 504 - 506network and security services, 502 - 504Modbus, 251, 298 motion sensors, 77 MPLS (Multiprotocol Label Switching), 365-368 **MPLS-TE (MPLS Traffic** Engineering), 368 **MPLS-TP (MPLS Transport** Profile), 367 MPP (massively parallel processing) databases, 222-223 MQTT (Message Queue Telemetry Transport), 59, 196-203 CoAP versus, 203 message types, 198–199 OoS levels. 201–202 MRP (Media Redundancy Protocol), 297-298 mTLS (mutual Transport Layer Security), 401 MTU (maximum transmission unit). 162 multipath fading, 108 Multiprotocol Label Switching (MPLS), 365-368 multiservice IoT networks, FNF in, 241 - 242mutual Transport Layer Security (mTLS), 401

## Ν

NameNodes, 225 NAN (neighborhood area network), 49, 369 nanoactuators, 83 NAT (Network Address Translation) in connected factories, 300-302 natural gas. See oil and gas industry natural gas liquids (NGL), 313 NB-IoT (Narrowband IoT), 142-146 **NB-PLC** (Narrowband Power Line Communication), 124–130 neighborhood area network (NAN), 49.369 neighbor-to-neighbor scheduling, 166 NERC CIP. 377-378 NetFlow cache, 240 Network Address Translation (NAT) in connected factories. 300–302 network analytics, 212, 236-238 data analytics versus, 60-61 Flexible NetFlow (FNF), 238–242 flow analytics, benefits of, 238 network architecture in connected factories CPwE (Converged Plantwide Ethernet) reference model, 284-293 IACS (Industrial Automation and Control Systems) reference model, 282–284 drivers, 29-30 constraints, 32 data analytics, 32 legacy device support, 32–33 scale, 30 security, 31 GridBlocks reference model (for utilities), 350-352 FAN GridBlock, 367-376 primary substation GridBlock, 356-362

system control GridBlock, 363-368 tiers in. 352-356 **IIRA** (Industrial Internet Reference Architecture), 40 IoT Reference Model, 35–39 IoT-A, 40 IT versus IoT network architectures. 28 - 30in mining, 467-468 applications requirements, 479-480 cellular technologies, 474-475 core network deployment, 478-479 data processing, 480-481 IEEE 802.11 wireless mesh networks, 468–474 *IEEE 802.15.4 wireless access* technology, 476 isolated versus connected networks, 476-478 underground mining, 475 in oil and gas industry, 326-327 control room networks, 327 wired networks, 328 wireless networks, 328-332 oneM2M, 33-35 for public safety, 489 inter-agency collaboration, 491-493 mission continuum, 489-490 mission fabric, 490-491 mobile command center, 495-499 mobile vehicles (land, air, sea), 502 - 504Purdue Model for Control Hierarchy, 40. See also Purdue Model for Control Hierarchy

in school bus safety, 513-514 security challenges in, 249-250 phased approach, 266-269 simplified IoT architecture Core IoT Functional Stack, 43 - 63IoT Data Management and Compute Stack, 63–70 overview of, 40-43 in smart cities, 390-391 *city layer*, 394–395 data center layer, 395-397 on-premises versus cloud, 398 services layer, 397-398 street layer, 391-394 in transportation industry, 427 fleets, 436–439 mass transit, 440-441 rail. 442–447 roadways, 427-439 network characteristics, OT security and. 259-261 network layer (oneM2M), 35. See also IP (Internet Protocol) network resiliency. See resilient network design network security monitoring (NSM), 273 network transport sublayer (simplified IoT architectural model), 44, 56-58. See also IP (Internet Protocol) Networked Economy phase, 5, 6 neural networks, 215-218 NGL (natural gas liquids), 313 NoSQL, 211, 223-224 NSM (network security monitoring), 273

# 0

OAuth. 401 objective function (OF), 170 occupancy sensors, 77 **OCTAVE** (Operationally Critical Threat, Asset and Vulnerability Evaluation), 262–265 office buildings. See buildings oil and gas industry benefits of IoT, 319-321 challenges in, 316-319 current trends, 314-316 data analytics in, 341-342 network architecture, 326–327 control room networks, 327 wired networks, 328 wireless networks, 328-332 Purdue Model for Control Hierarchy, 321-323 security reference architecture, 337-338 requirements, 337 risk control framework, 335-337 use cases, 338-341 terminology, 310-313 use cases connected oil field, 323-324 connected pipeline, 324-325 connected refinery, 326-332 wireless use cases, 332–335 value chain, 313-314 oil field use case, 323-324 oil sands. 311 oil shales, 311 oneM2M architecture, 33-35 on-premises, cloud computing versus, 398

**OPC (OLE for Process Control)**, 252 open systems, static systems versus, 61-62 operational technology. See OT (operational technology) **Operationally Critical Threat, Asset** and Vulnerability Evaluation (OCTAVE), 262-265 optimization in IP, 154 6Lo working group, 164-165 6LoWPAN, 159-160 6TiSCH, 165-167 constrained nodes, 155 constrained-node networks, 156–157 fragmentation, 162-163 header compression, 161–162 mesh addressing, 163–164 RPL. 167-172 OT (operational technology) convergence with IT (information technology), 21–22 device mounting factors, 48 environmental factors, 46-47 in mining, 456–457 in mobile command center, 499-501 power sources, 48 responsibilities in IoT Reference Model, 38-39 security device insecurity, 254-255 external vendor dependence, 255 - 256focus of, 261–262 bistory of, 246-249 industrial protocols, 250–254 lack of security knowledge, 256 legacy device support, 250 network architecture, erosion of, 249-250

network characteristics and, 259–261 phased approach, 266–273 priorities, 261 Purdue Model for Control Hierarchy, 257–259 risk assessment frameworks, 262–266 in utilities, 348–350 outstations, 184 overhead of access technologies, 106–107

#### Ρ

PAN (personal area network), 49 Parallel Redundancy Protocol (PRP), 361-362 parking. See smart parking partial mesh topologies, 54 passive defense, 341 patch management use case, 340 payload sizes of access technologies, 106 - 107PCNs (process control networks). See oil and gas industry peer-to-peer topologies, 52, 102-103 personal area network (PAN), 49 personnel safety use case, 334 phased approach to OT security, 266-273 physical layer. See also actuators; sensors; smart objects for IEEE 802.11ah wireless access technology, 131 for IEEE 802.15.4 wireless access technology, 113-114 for IEEE 1901.2a wired access technology, 126-127

for IEEE802.15.4g/IEEE 802.15.4e wireless access technologies, 120 - 121IoT Reference Model. 36 for LoRaWAN wireless access technology, 135-136 simplified IoT architectural model, 43.44-46 pipeline use case, 324-325 plant turnaround use case, 333 pneumatic actuators, 83 point-to-multipoint topologies, 52 point-to-point topologies, 51 population growth statistics for cities, 385-386 position sensors, 77 power sources of access technologies, 101-102 for smart objects, 48 power utilities. See utilities predictive analysis, 210, 220 predictive asset monitoring in oil and gas industry, 341-342 prescriptive analysis, 210 pressure sensors, 77 primary substation GridBlock, 356-362 IEC 61850, 357-361 migration to, 361 process bus, 360-361 station bus, 359-360 resilient network design, 362 SCADA, 356-358 **PRIME**, 129 priorities of OT security, 261 privacy, challenge of, 23 process bus, IEC 61850, 360-361 process control networks (PCNs). See oil and gas industry

process manufacturing, 281 **PROFINET** (Process Field Net), 294-296 prosumer tier (GridBlocks), 352 protection, 364 protocol stacks for IEEE 802.15.4 wireless access technology, 108 - 112protocol translation, 187-188 PRP (Parallel Redundancy Protocol), 361-362 public safety, 484 data analytics in, 506-508 emergency response IoT architecture, 493-494 mobile command center. 494 - 501mobile vehicles (land, air, sea), 501-506 framework for, 489 inter-agency collaboration, 491-493 mission continuum, 489–490 mission fabric, 490-491 history of technology adoption in, 488 - 489information sharing in, 485-486 public-private partnership in, 486 - 487school bus safety, 508 bus and student location, 508-509 diagnostic data analysis, 511 driver behavior monitoring, 510 - 511network architecture, 513–514 push-to-talk communication, 513 video surveillance, 511–513 Wi-Fi availability, 513

smart objects for, 484-485

public-private partnership in public safety, 486-487

Purdue Model for Control Hierarchy, 40, 257–259

in oil and gas industry, 321-323

push-to-talk communication in school bus safety, 513

## Q

QoS (quality of service) in MQTT, 201–202

## R

radiation sensors, 78 rail, 414 challenges in, 417-418, 420 connected stations, 446-447 network architecture, 442-447 security, 447 ranges, 48-51 of access technologies, 96-98 topologies versus, 54 rank, 170 real-time asset inventory use case, 338-339 real-time data analysis challenge of, 30 in public safety, 485-486 real-time location systems (RTLS), 14 in connected factories, 292-293 reduced-function devices (RFDs), 52 reference models. See network architecture refineries. See connected refinery use case

remote access control use case, 339 remote expert use case, 333-334 remote learning, 218 remote monitoring and scheduling management, 166 remote terminal units (RTUs), 186 **REP** (Resilient Ethernet Protocol), 287-289 resilient network design in connected factories, 286-289, 298 in smart cities, 394-395 in substation automation, 362 **REST** (representational state transfer), 190 RFC (Request for Comments), 159 RFDs (reduced-function devices), 52 risk assessment frameworks. 262–266 FAIR. 265–266 OCTAVE, 262-265 in oil and gas industry, 335–337 reference architecture, 337–338 requirements, 337 use cases, 338–341 roaches, sensors on, 19-20 road pricing, economic impact of, 388 roadways, 414 challenges in, 9–10, 415–416 network architecture, 427-439 Bluetooth, 427–428 cellular technologies, 428 DSRC/WAVE, 428-434 security, 439 use case, 8-12 RoLL (Routing over Low-Power and Lossy Networks) working group, 156 Root Access Point (RAP), 469–470

RPL (Routing Protocol for Low Power and Lossy Networks), 167–172
RTLS (real-time location systems), 14 in connected factories, 292–293
RTUs (remote terminal units), 186

### S

safety in mining, 455, 459-461 Sampled Values (SV), 253, 360 SANETs (sensor/actuator networks) advantages/disadvantages of wireless, 88 communication protocols, 92-93 defined. 87-88 WSNs (wireless sensor networks), 88-91 SCADA (supervisory control and data acquisition), 153, 182-189 adaptation for IP, 183–185 MAP-T. 188–189 protocol translation, 187–188 in substation automation, 356–358 tunneling over IP, 185–187 scale challenge of, 23, 29, 30 of mining operations, 451–455 scheduling in 6TiSCH, 166 school bus safety, 508 bus and student location, 508–509 diagnostic data analysis, 511 driver behavior monitoring, 510–511 network architecture, 513–514 push-to-talk communication, 513 video surveillance, 511–513 Wi-Fi availability, 513 sectorization, 132-133

security authentication and encryption on constrained nodes, 173 challenge of, 23, 29, 31 in connected factories, 299-304 identity services, 303-304 IDMZ (industrial demilitarized zone), 302-303 NAT (Network Address Translation), 300–302 for IEEE 802.11ah wireless access technology, 133 for IEEE 802.15.4 wireless access technology, 116-117 for IEEE 1901.2a wired access technology, 128–129 for IEEE802.15.4g/IEEE 802.15.4e wireless access technologies, 123 for LoRaWAN wireless access technology, 139-140 for mass transit, 441 in mining, 456, 466 in oil and gas industry reference architecture, 337-338 requirements, 337 risk control framework, 335-337 use cases, 338-341 OT security device insecurity, 254–255 external vendor dependence, 255-256 focus of, 261-262 *bistory of*, 246–249 industrial protocols, 250-254 lack of security knowledge, 256 legacy device support, 250 network architecture, erosion of, 249-250

network characteristics and. 259 - 261phased approach, 266–273 priorities, 261 Purdue Model for Control Hierarchy, 257-259 risk assessment frameworks, 262-266 in public safety mobile command center, 495-499 mobile vehicles (land, air, sea), 502 - 504for rail. 447 for roadways, 439 in smart cities, 398-401 in utilities. 376-377 distribution network. 378–380 NERC CIP. 377-378 security intelligence and anomaly detection use case, 341 self-driving cars, 8-9 semi-structured data, 208 sensor/actuator networks. See SANETs (sensor/actuator networks) sensors actuators versus, 81-82, 83 in agriculture, 78-79 for air quality monitoring, 410-411 application layer protocol not present, 180-182 in cars, 9, 75 classifications of, 44-45, 76-78 defined, 76 in factories, 13-14 on living things, 19-21 MEMS devices, 83-84

number of, 80 in office buildings, 15–19 in physical layer (simplified IoT architectural model), 44-46 for smart parking, 405-407 in smart phones, 79-80 in street layer (smart cities), 391-394 serial backhaul, 470 services layer in smart cities, 397-398 services layer (oneM2M), 34 shale oil, 311 short range technologies, 97 siloed strategies for smart cities, 389-390 Simple Object Access Protocol (SOAP), 190 simplified IoT architecture Core IoT Functional Stack, 43-63 access network sublayer, 48–54 application and analytics layer, 59 - 63communications network layer, 46-59 gateways and backhaul network sublayer, 54–56 IoT network management sublayer, 58-59 network transport sublayer, 56 - 58physical layer, 44–46 IoT Data Management and Compute Stack, 63–70 edge computing, 68 fog computing, 65–68 relationship among cloud, edge, fog computing, 68-70 overview of, 40-43 Six Sigma, 281

slope monitoring in mining, 461 smart buildings, economic impact of, 387 smart cities economic impact of, 386-388 global versus siloed strategies, 389-390 network architecture, 390-391 city layer, 394–395 data center layer, 395-397 on-premises versus cloud, 398 services layer, 397–398 street layer, 391-394 population growth statistics, 385–386 security, 398-401 use cases. See also public safety; transportation industry connected environment, 409-411 connected street lighting, 401-404 smart parking, 404-407 smart traffic control, 407–409 smart connected buildings use case, 15-19 smart creatures, 19-21 smart devices. See smart objects smart farming actuators in. 83 sensors in, 78-79 smart grid. See utilities smart material actuators, 83 smart meters, 371-372 smart objects. See also actuators; sensors access technologies cellular technologies, 142–146 IEEE 802.11ab, 130-133

IEEE 802.15.4, 108-118 IEEE 1901.2a, 124-130 IEEE802.15.4g/IEEE 802.15.4e, 118 - 124LoRaWAN, 134-142 characteristics of, 85-86 classifications of, 44-45 communications criteria, 96 constrained nodes, 103-104 constrained-node networks. 104-107 data rate and throughput, 104-105 frequency bands, 98-101 latency, 105-106 overhead and payload sizes, 106-107 power sources, 101–102 range, 96-98 topologies, 102-103 defined, 75, 84-85 device mounting factors, 48 environmental factors, 46-47 in physical layer (simplified IoT architectural model), 44-46 power sources, 48 for public safety, 484-485 trends in, 87 in WSNs, 88-91 smart parking, 404-407 economic impact of, 387 smart phones, sensors in, 79-80 smart sensors. See smart objects smart services, efficiency of, 62-63 smart things. See smart objects smart traffic control use case, 407-409. See also roadways **SOAP** (Simple Object Access Protocol), 190

software in connected factories, 279-281 sour gas, 313 South American bus example (mass transit), 420-421 Spark, 228 standardization cellular technologies, 142-143 IEEE 802.11ah wireless access technology, 130-131 IEEE 802.15.4 wireless access technology, 108–112 IEEE 1901.2a wired access technology, 125-126 IEEE802.15.4g/IEEE 802.15.4e wireless access technologies, 119-120 LoRaWAN wireless access technology, 134-135 star topologies, 52-53, 102-103 IEEE 802.11ah, 132 LoRaWAN, 138-139 static scheduling, 166 static systems, open systems versus, 61 - 62station bus, IEC 61850, 359-360 Storm, 228-229 street layer in smart cities, 391-394 structured data, 207-208 student onboarding/offboarding in school bus safety, 508-509 substation automation, 356-362 IEC 61850, 357-361 migration to, 361 process bus, 360-361 station bus, 359-360 resilient network design, 362 SCADA, 356-358 substation tier (GridBlocks), 353 substation WAN, 363-368

current differential protection, 364 - 365distance protection, 363-365 WAN design, 365-368 supervised learning, 213-214 supervisory control and data acquisition. See SCADA (supervisory control and data acquisition) SV (Sampled Values), 253, 360 symmetric keys, 116–117 synchrophasors, 359 system control GridBlock, 363-368 current differential protection, 364 - 365distance protection, 363-365 WAN design, 365–368 system control tier (GridBlocks), 352

# Т

TCP (Transmission Control Protocol), 178-179 technology adoption in public safety, 488-489 teleprotection, 363-368 current differential protection, 364 - 365distance protection, 363-365 WAN design, 365–368 temperature sensors, 78 things. See smart objects "things" layer. See physical layer **3rd Generation Partnership Project** (3GPP), 142-146 Thread, 109, 174–175 throughput of access technologies, 104 - 105tight oils, 311

**Time-Slotted Channel Hopping** (TSCH), 121 topologies, 51-54 of access technologies, 102-103 cellular technologies, 146 IEEE 802.11ab. 132–133 IEEE 802.15.4, 116 IEEE 1901.2a, 128 IEEE802.15.4g/IEEE 802.15.4e, 123 LoRaWAN, 138-139 ranges versus, 54 Track Forwarding (TF), 167 trains. See mass transit: rail Transmission Control Protocol (TCP), 178 - 179transmission stage (power utilities), 347 transport layer protocols, TCP versus UDP. 178-179 transport methods for application protocols application layer protocol not present, 180-182 categories of, 180 CoAP, 191-196 MQTT, 196-203 SCADA, 182-189 adaptation for IP, 183–185 MAP-T. 188-189 protocol translation, 187–188 tunneling over IP, 185–187 web-based protocols, 189-191 transportation industry. See also school bus safety mass transit challenges in, 416-417, 419 - 420network architecture, 440-441

rail. 442-447 security, 441 South American bus example, 420 - 421use case, 422-427 operator and user challenges, 418 - 420rail challenges in, 417-418, 420 security, 447 roadways challenges in, 9–10, 415–416 network architecture, 427-439 security, 439 use case, 8–12 smart traffic control use case, 407 - 409subsectors of, 413-415 use cases connected cars. 421–422 connected fleets, 422 mass transit, 422–427 trans-regional-trans-national tier (GridBlocks), 353 **TSCH** (Time-Slotted Channel Hopping), 121 tunneling SCADA over IP, 185-187

# U

ubiquitous things. *See* smart objects UDP (User Datagram Protocol), 178–179 unconventional oil and natural gas, 310 underground mining, wireless communications in, 475 unlicensed spectrum, 99, 467 unstructured data. 207-208 unsupervised learning, 214-215 urban development. See smart cities User Datagram Protocol (UDP), 178-179 utilities delivery stages, 347-348 future of smart grid, 381-382 GridBlocks reference model. 350 - 352FAN GridBlock, 367-376 primary substation GridBlock, 356-362 system control GridBlock. 363-368 tiers in. 352-356 importance of, 345 IT/OT challenges, 348-350 security, 376-377 distribution network, 378-380 NERC CIP. 377-378 utility tier (GridBlocks), 354

#### V

value chain in oil and gas industry, 313–314 variety in big data, 221 velocity in big data, 221 velocity sensors, 77 vendor dependence, 255–256 versions of IP, 157–158 video surveillance in school bus safety, 511–513 volatile markets in mining, 456 volume in big data, 221

## W

WAMCS (wide area measurement and control system) tier (GridBlocks), 356 water management, economic impact of, 387–388 WAVE (Wireless Access in Vehicular Environments), 428-434 weather monitoring in mining, 461 web-based protocols, 189-191 WebSocket, 58 wet gas, 313 WFNs (wireless field networks) in oil and gas industry, 329-332 wide area measurement and control system (WAMCS) tier (GridBlocks), 356 Wi-Fi, 56, 120 in CPwE, 289-293 IEEE 802.11ah, 130-133 in school bus safety, 513 Wi-Fi Alliance, 130–131 Wi-Fi HaLow, 130-131 WiMAX, 55, 56, 120 wired access technologies. See access technologies wired networks in oil and gas industry, 328 Wireless Access in Vehicular Environments (WAVE), 428-434 wireless access technologies. See access technologies wireless field networks (WFNs) in oil and gas industry, 329-332 wireless networks in mining, 467-468

applications requirements, 479-480 cellular technologies, 474-475 core network deployment, 478-479 data processing, 480-481 IEEE 802.11 wireless mesh networks, 468-474 IEEE 802.15.4 wireless access technology, 476 isolated versus connected networks, 476-478 underground mining, 475 in oil and gas industry, 328-332 wireless SANETs. See WSNs WirelessHART, 109 Wi-SUN Alliance, 120, 174, 374 Workgroup Bridge (WGB), 470 WSNs (wireless sensor networks), 88-91, 92-93

# X

XMPP (Extensible Messaging and Presence), 58, 190

### Y

YARN (Yet Another Resource Negotiator), 226–227

## Ζ

ZigBee, 109, 110–111, 153 ZigBee IP, 109, 112

# The Cisco Learning Network

The IT Community that helps you get Cisco Certified.



Be a Part of the Community



Prepare for Success



Interact with Professionals



Mentor, Share, Achieve

Join over 1 Million Members on the Cisco Learning Network, featuring powerful study resources like IT Training Videos, Study Groups and Certification Exam Topics.

Connect with us on social media at: cs.co/LearningatCisco-About



ciscolearningnetwork.com

..|...|.. cisco