

# Microsoft® Windows® 10



ONG.

Alan Wright

FREE SAMPLE CHAPTER

SHARE WITH OTHER















## Windows® 10 Absolute Beginner's Guide

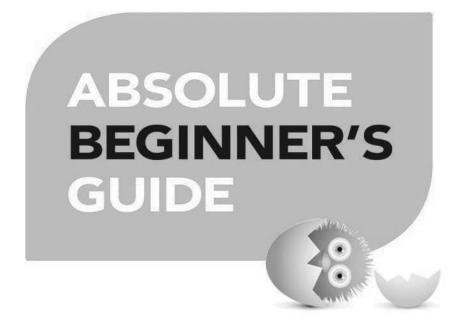
This book is part of Que's exciting new Content Update Program, which provides automatic content updates for major technology improvements!

- As Microsoft makes significant updates to Windows 10, sections of this book will be updated or new sections will be added to match the updates to the software.
- The updates will be delivered to you via a free Web Edition of this book, which can be accessed with any Internet connection.
- This means your purchase is protected from immediately outdated information!

For more information on Que's Content Update program, see the inside back cover or go to www.quepublishing.com/CUP.

If you have additional questions, please email our Customer Service department at informit@custhelp.com.

# Windows 10



Alan Wright



## Absolute Beginner's Guide to Windows 10

Copyright © 2016 by Que Publishing

All rights reserved. No part of this book shall be reproduced, stored in a retrieval system, or transmitted by any means, electronic, mechanical, photocopying, recording, or otherwise, without written permission from the publisher. No patent liability is assumed with respect to the use of the information contained herein. Although every precaution has been taken in the preparation of this book, the publisher and author assume no responsibility for errors or omissions. Nor is any liability assumed for damages resulting from the use of the information contained herein.

ISBN-13: 978-0-7897-5456-1 ISBN-10: 0-7897-5456-8

Library of Congress Control Number: 2015932056

Printed in the United States of America

First Printing: September 2015

#### **Trademarks**

All terms mentioned in this book that are known to be trademarks or service marks have been appropriately capitalized. Que Publishing cannot attest to the accuracy of this information. Use of a term in this book should not be regarded as affecting the validity of any trademark or service mark.

Windows is a registered trademark of Microsoft Corporation.

## Warning and Disclaimer

Every effort has been made to make this book as complete and as accurate as possible, but no warranty or fitness is implied. The information provided is on an "as is" basis. The author and the publisher shall have neither liability nor responsibility to any person or entity with respect to any loss or damages arising from the information contained in this book.

## Special Sales

For information about buying this title in bulk quantities, or for special sales opportunities (which may include electronic versions; custom cover designs; and content particular to your business, training goals, marketing focus, or branding interests), please contact our corporate sales department at corpsales@pearsoned.com or (800) 382-3419.

For government sales inquiries, please contact governmentsales@pearsoned.com.

For questions about sales outside the U.S., please contact international@pearsoned.com.

#### Editor-in-Chief

Greg Wiegand

#### **Executive Editor**

Rick Kughen

#### **Development Editor**

William Abner

#### **Managing Editor**

Sandra Schroeder

#### **Project Editor**

Seth Kerney

#### Copy Editor

Megan Wade-Taxter

#### Indexer

Erika Millen

#### Proofreader

Gill Editorial Services

#### **Technical Editor**

Karen Weinstein

#### **Publishing Coordinator**

Kristen Watterson

#### Interior Designer

Mark Shirar

#### Cover Designer

Matt Coleman

#### Compositor

Bumpy Design

## Contents at a Glance

	Introduction	1			
Part	I Getting Started		Part	III Being Productive	
1 2 3 4 5 6	Meet Windows 10	29 47 61 77	14 15 16	Browsing the Web	255 267 285
Part	Applications Your Windows 10 puter	109	21	Sharing Files and Printers File and Folder Basics Working with OneDrive	343 363
9 10 11	Tweaking Windows to Reflect Your Personality	149169183	23 24 25	Working with Photos in Windows Using Your Microsoft Account for Purchases	431 441 457
			BC: BC: BC:	V Online Bonus Content  1 These Are a Few of My Favorite Ap  2 Working with Other Windows Apps  3 Advanced File and Folder Manager  4 Keeping Your Computer Healthy  5 Resolving Common Problems	

## **Table of Contents**

What Is an Absolute Beginner? How This Book Is Organized	3
Special Bonus Content Online  Conventions Used in This Book	4
Conventions Used in This Book Selects and Selecting Special Elements Let Me Know What You Think  I Getting Started  1 Meet Windows 10 What's New in Windows 10. Starting Up Windows Signing In with an Existing Microsoft or Local Account Signing In to a New Windows 10 Device Introducing the Start Menu	
Selects and Selecting Special Elements  Let Me Know What You Think  I Getting Started  1 Meet Windows 10  What's New in Windows 10  Starting Up Windows Signing In with an Existing Microsoft or Local Account Signing In to a New Windows 10 Device  Introducing the Start Menu	4
I Getting Started  Meet Windows 10	4
1 Meet Windows 10 What's New in Windows 10 Starting Up Windows Signing In with an Existing Microsoft or Local Account Signing In to a New Windows 10 Device Introducing the Start Menu	5
What's New in Windows 10  Starting Up Windows  Signing In with an Existing Microsoft or Local Account.  Signing In to a New Windows 10 Device  Introducing the Start Menu	
Starting Up Windows Signing In with an Existing Microsoft or Local Account. Signing In to a New Windows 10 Device. Introducing the Start Menu	7
Signing In with an Existing Microsoft or Local Account	8
	11
Pinning an Application to the Start Menu Seeing Tiles That Are Offscreen	21 23
Using the Getting Started App	24
Exiting Windows Signing Out of Windows 10 Locking Windows 10 Putting Windows 10 to Sleep Shutting Down Your Windows 10 Computer	25 26 26
2 Interacting with Windows	29
Getting to Know the Windows 10 Interfaces  Working with Continuum and Tablet Mode  Using the Mouse in Windows 10  Using the Keyboard in Windows 10  Using Touch in Windows 10  Using the Touch Keyboard	30 32 33
Using Controls Window Button	

	Text Box	
	Switch	
	Drop-Down List	
	Combo Drop-Down List	
	Hamburger Menus	44
3	Optimizing the Start Menu	47
	Organizing All Those Tiles	
	Accessing the Context Menu of a Tile	
	Making a Tile Bigger or Smaller  Controlling Live Tiles	
	Moving a Tile	
	Show More Tiles	52
	Personalizing Tile Groups	
	Creating a Tile Group	
	Moving Tile Groups  Naming a Tile Group	
	Organizing the Navigation Menu of the Start Menu	
4	Introducing Windows Apps	
	Learning About Windows Apps	
	Shopping at the Windows StorePurchasing an App	
	Managing Your Windows Store Purchases	
	Uninstalling Apps	74
5	Working with Windows Apps	77
	Running Windows Store Apps	78
	Starting a Windows Store App	
	Stopping a Windows 10 App	
	Using Common Windows App Menu Tools	
	Managing Windows Apps	
	Choosing Default Apps  Managing Storage Options for Windows Apps	
6	Finding Your Way Around the Windows Desktop	
	Introducing the Desktop	
	Using the Desktop in Desktop Mode	91
	Using the Desktop in Tablet Mode	93
	Using Task View	94

Getting to Know Cortana156Setting Up Cortana157Using Cortana159Managing Cortana163

10	Configuring Input Device Settings	169
	The Control Panel or PC Settings?	170
	Setting Up Your Mouse or Touchpad	171
	Mouse Settings	
	Touchpad Settings	175
	Setting Up Your Keyboard	176
	Changing Keyboard Settings	176
	Personalize Language, Keyboard, and Date Formats	178
11	Configuring Display and Sound Settings	183
	Setting Up Your Display	184
	Understanding Resolution	184
	Setting Up Multiple Monitors	
	Make Things Bigger on Your Display	
	Adjusting Brightness	192
	Setting Up Sound	
	Setting Up Your Speakers	
	Managing Sound for Windows Events	197
12	Configuring Notifications and Advanced Settings	201
	Managing Notifications You Receive	202
	Ease of Access	207
	Managing Power Options	210
	A Simple Approach to Using Power Plans	
	Common Options Related to Power	
	The Manual Method to Manage Power Options	213
13	Connecting to Networks and the Internet	215
	Reviewing Important Internet Connection Basics	
	Learning About Internet Service Providers	
	Checking the Hardware Required to Connect	217
	Learning the Internet Connection Services Typically Available	
	Understanding Routers for Internet Connection Sharing	
	Understanding the Network Adapter	220
	Connecting to the Internet	221
	Connecting to a Wireless Network	
	Connecting Where Free Wi-Fi Is Advertised	
	Connecting to Pay-as-You-Go Wi-Fi	
	Connecting to a LAN/Wired Network	
	Connecting After You Restart Your Device	229 229

## **III Being Productive**

14	Browsing the Web	231
	Introducing Microsoft Edge Surfing the Web with Cortana Using Reading View Making Web Notes Using the New Tab	233 236 237
	Browsing the Web with Microsoft Edge  Entering the URL of a Site You Want to Visit.  Searching the Web  Following a Hyperlink  Working with Favorites  Using the Hub Pane  Working with Tabs	241 242 243 244 246
	Enhancing Your Browsing Experience Getting to Know Microsoft Edge Settings	
	Using Internet Explorer  Creating Shortcuts to Websites  Opening All Links in the Desktop Browser	252
15	Keeping Up with Your Contacts in the People App	255
	Introducing the People App	256
	Adding Contacts to the People App	258
	Managing Your Contacts  Locating Your Contacts  Modifying or Sharing a Contact  Filtering Contacts	262 262
16	Setting Up the Mail App	267
	Exploring the Mail App	268
	Setting Up Your Email Accounts	
	or IMAP Account Setting Up Your Exchange or Office 365 Account Manually Setting Up an Email Account Using Exchange, EAS, POP, or IMAP	273
	Managing Your Email Accounts  Managing Account Settings  Managing Account Options	278 278

17	Using the Mail App	285
	Reading Your Email  Replying to a Message  Filing a Message in a Folder  Deleting a Message  Forwarding a Message  Marking a Message as Unread	287 289 290
	Writing an Email Message  Addressing Your Message  Formatting Your Email Message  Attaching a Photo, File, Table, or Hyperlink to Your Message  Checking Spelling in Your Message	294 295 297
	Managing Your Inbox Pinning Accounts to the Start Menu Flagging Messages Printing Emails Future Improvements	299 300 301
18	Managing Your Calendar	305
	Starting the Calendar App  Controlling the Calendar View  Setting Calendar Colors	307
	Synchronizing with Other Calendars	311
	Adding Events to Your Calendar	
19	Sharing Your Windows Computer with Others	319
	Windows 10 Users and Account Basics	320
	Adding a New User with a Local Account	323
	Creating a PIN or Picture Password  Adding a PIN to Your Account  Adding a Picture Password to Your Account	329
	Making Changes to User Accounts  Changing a User's Type  Removing a User Account	332
	Maintaining Security	337

20	Sharing Files and Printers	343
	Networking with Homegroup	344
	Using the Windows Homegroup  Creating a Homegroup  Joining a Homegroup  Leaving a Homegroup  Troubleshooting Homegroup Connections	346 349 350
	Setting Up Sharing	
	Disabling Sharing for Specific Files or Folders Sharing Files and Folders Only with Specific Users	353
	Sharing Your Printer	356
	Seeing Stuff Shared by Others	360
21	File and Folder Basics	363
	Files and Folder Basics	364
	Exploring with File Explorer  Working with Quick Access  Working with Libraries  Navigating the Folder Tree  Customizing the Content Pane  Exploring the Preview and Details Pane  Folder Options	
22	Working with OneDrive	383
	Introducing OneDrive Setting Up OneDrive Adding Files to Your OneDrive Managing Your OneDrive Files Sharing a File on Your OneDrive	387 390
	Viewing OneDrive Status	394
	Configuring OneDrive Preferences Sync Settings with OneDrive Using OneDrive in the Photo App Using OneDrive with the Music App.	396 397
	Managing Metered Connections Considerations	400
	Troubleshooting OneDrive Issues	402

## IV Having Fun

23	Working with Photos in Windows	405
	Using the Photos App  Viewing Your Collection  Using Albums  Tweaking the Photos App with Settings	407 412
	Editing Your Photos	417
	Using the Camera App	
	Organizing the Pictures Library	
24	Using Your Microsoft Account for Purchases	431
	What Are Xbox Services?	432
	Purchasing with Your Microsoft Account  Managing Your Microsoft Account	
25	Having Fun with Movies and TV Shows	441
	Getting Started with the Movies & TV App  Navigating the Movies & TV App  Adding Your Videos to the Videos Library	442
	Playing Videos in the Movies & TV App	448
	Shopping for Videos  Making a Purchase  Renting a Selection	451
26	Enjoying Music	457
	Getting Started with the Groove Music App Learning What's Where in the Groove Music App	
	Adding Music to the Groove Music App  How to Link Your Music  How to Move Your Music  Using Album View	462 465
	Creating Playlists	469
	Purchasing Music	470
	Importing Music and Creating Music CDs Importing Music from a CD Creating a Music CD	474

27 Having Fun and Playing Games	479
Gaming with Windows 10	480
Understanding Xbox Live Services	481
Using the Xbox App	485
Index	491
V Online Bonus Content	
BC1 These Are a Few of My Favorite Apps	online
BC2 Working with Other Windows Apps	online
BC3 Advanced File and Folder Management	online
BC4 Keeping Your Computer Healthy	online
BC5 Resolving Common Problems	online

## About the Author

Alan Wright has worked professionally in and around IT for more than 10 years. He has provided enterprise-level support in the Detroit, Michigan, area and now focuses on developing training materials for computer users while continuing to provide software and hardware support for small business and residential users. He holds several certifications from CompTIA and Microsoft and enjoys working with technology and teaching others how they can make technology work for them as computers and tablets continue to evolve. Alan has been the technical editor on other books from Que Publishing, including *Using Windows 8*, and co-authored *Windows 8.1 Absolute Beginner's Guide*.

## **Dedication**

This book is dedicated to my patient and loving wife Pam, as well as our sons Joshua and Jonathan. They certainly had to share my attention with Windows 10 for several months while this book was in development.

## **Acknowledgments**

I want to acknowledge the hard work of the many Microsoft engineers who have worked miracles to get the initial Windows 10 technical preview to where it is today. The millions of Windows Insiders form another group that has undeniably influenced how Windows looks today, and I hope they continue to shape Windows in the years to come. The growing group of developers of apps for Windows deserve some love. Windows is only as good as the apps that we use each day. It has been exciting to see the changes and improvements that developers are bringing to the Windows ecosystem.

Finally, I would be remiss if I did not thank some of the great editors that have helped bring this book to completion. Bill, Karen, and Megan are just some of the extra hands that have helped shape this book. Their comments and suggestions have helped to create a publication that I am pretty happy with. Rick Kughen has been a great executive editor to work with; he has helped keep things in perspective even when deadlines and changes have created anxiety.

## We Want to Hear from You!

As the reader of this book, you are our most important critic and commentator. We value your opinion and want to know what we're doing right, what we could do better, what areas you'd like to see us publish in, and any other words of wisdom you're willing to pass our way.

We welcome your comments. You can email or write to let us know what you did or didn't like about this book—as well as what we can do to make our books better.

Please note that we cannot help you with technical problems related to the topic of this book.

When you write, please be sure to include this book's title and author as well as your name and email address. We will carefully review your comments and share them with the author and editors who worked on the book.

Email: feedback@quepublishing.com

Mail: Que Publishing

ATTN: Reader Feedback 800 East 96th Street Indianapolis, IN 46240 USA

## Reader Services

Visit our website and register this book at quepublishing.com/register for convenient access to any updates, downloads, or errata that might be available for this book.

## IN THIS INTRODUCTION

- What This Book Covers
- How This Book Is Organized
- Conventions for Menu Commands, Keyboard Shortcuts, and Mouse and Touch Screen Actions Used in This Book
- Special Elements Used to Call Your Attention to Notes,
   Tips, and Cautions
- How to Send the Author Your Feedback





I am delighted you are reading this introduction, whether you're considering buying this book or because you already own it. I know you'll find value reading it while you wrestle with this beast called Windows 10.

Windows 10 is just a few years removed from the Windows 8 operating system that really shook things up by introducing a modern, touch-oriented interface. Although Windows 8.1 improved on that design by adding features that improved the desktop experience, you will find Windows 10 to be a blend of the best features from its predecessors, including Windows 7.

Windows 10 is unique in that it has been designed and refined during a lengthy testing phase that benefited from feedback from millions of Windows Insiders who installed early versions of Windows 10 on an estimated 1.5 billion desktops, laptops, tablets, as well as virtual computers. This has resulted in new features and enhancements to existing apps and tools as well as improvements to the overall look and feel of the operating system. Microsoft has certainly encouraged and responded to this outsider input to ensure that the final product will be met with the welcome it deserves.

Microsoft has indicated that the reason this latest release of Windows skipped the expected "Windows 9" moniker is to emphasize the differences that set this operating system apart from its predecessors.

Windows 10 will power and unify computers, phones, gaming systems, and even new products such as the Surface Hub and Microsoft HoloLens. The user interface (UI) blends the Microsoft Modern design introduced in Windows 8 that features a minimal, consistent design and menus that are hidden until needed with familiar elements that have been a constant feature of Windows throughout its many iterations, like the start button and title bar.

Standard applications can be installed in Windows 10, or you can install apps made available through the Windows Store that are developed to leverage the Modern UI, making them attractive, engaging, and fast. Speed has been a priority that makes the Windows 10 start-up process much quicker; you might even wonder whether you really clicked Restart or you just imagined doing so.

Yep, for you beginners, that means there's a lot to learn about the new Windows environments. Good thing there's a book out there for the absolute beginner—am I right?

This book is intended to help you—whether you're new to Windows or just new to Windows 10—accomplish whatever it is you need or want to do during your personal or professional day. If you walk into the office and find your computer has been upgraded to Windows 10, you can read how to run (and where to find) your old programs. You can learn how to move around the system and how to work with your old files. You can also learn how to do those seemingly difficult administrative functions, such as setting up a printer or a second monitor.

If you have taken advantage of the opportunity to upgrade to Windows 10 from an older version of Windows or you find Windows 10 is loaded on a new computer you acquire for use at home, you can learn how to connect to all those social media networks, such as Facebook and Twitter. You can discover how to have fun with the photos you take and those that are shared with you. You can read how to buy and enjoy movies, music, and games. And for those times when work follows you home or your personal time is overrun by home business tasks, such as homework or creating a budget, you can learn how to be productive and efficient.

Microsoft has made a big deal about how Windows 10 can run on laptops, work-stations, tablets, and many other devices. Allowing for form-factor differences, the user interface is essentially identical on all devices with the exception of how you interact with it: mouse, keyboard, stylus, speech, or touch. This book will focus on the Windows for PCs experience regardless of the computer and tablet hardware you use. Although this book doesn't cover the unique capabilities of certain

models, such as the Lenovo Yoga Tablet 2, you can follow along with the lessons, how-tos, and explanations using whatever hardware you have.

The screenshots shown in this book come from a wide range of devices—some from small laptops, others from gigantic servers, and a few from tablets. Odds are you won't see a difference between them.

## What Is an Absolute Beginner?

The book is respectful of your level of expertise. You are probably either new to Windows or, especially, new to Windows 10. You probably can handle a mouse and a keyboard, but the book guides you from the moment your computer or tablet starts through all the most common functions you're likely to demand from it.

## How This Book Is Organized

The book follows a logical path, starting with the most basic information and getting into more specific topics in later chapters. Chapter names describe the type of information you will find, which will help you if you need to jump around in the book. For example, Chapter 13, "Connecting to Networks and the Internet," might be useful right away if you have a new device and cannot figure out why things are not connecting to the Internet. Feel free to read chapters and parts in any order you like. You might notice in the table of contents that there are four parts that group chapters according to broad categories:

- Part 1: Getting Started
- Part 2: Customizing Your Windows 10 Computer
- Part 3: Being Productive
- Part 4: Having Fun

If you are brand new to Windows, you will benefit from taking your time with the chapters composing the first part of this book. A detailed index is found in the back will be very useful if you're looking for content related to a specific command or feature.

Each chapter follows a standard format, but diversions from the format occur here and there. The first section in each chapter is a short list describing the things you can learn and do, along with a brief description and why the chapter is important. This short section also alerts you to any techniques you need to know to complete the tasks described in the chapter, as well as where in the book to find that guidance.

## **Special Bonus Content Online**

I am also pleased to let you know that registered owners of this book have access to five additional bonus chapters online, with more than 100 pages of additional information related to recommended apps, consideration of many default applications included with Windows 10, and additional information related to File Explorer, as well as two chapters aimed at keeping your computer healthy and resolving problems that might occur. Be sure to register your book and check out this additional online content!

## Conventions Used in This Book

This book is designed to be easy to understand. Even though Windows 10 might seem hard to learn, to help make your task of learning Windows simpler, instructions are formatted or written in a specific way to keep them consistent.

You will find numbered steps that you can follow to accomplish specific tasks. Useful illustrations and screenshots are carefully selected to help you recognize features or confirm that you are following steps correctly.

## Selects and Selecting

Windows asks you to do lots of things. You're asked to click here, choose that, press this, and enter those. Given that you might use a touch-driven tablet or a mouse and keyboard, some of the instructions in the book are streamlined to reduce confusion by settling, as often as possible, on using the word *select*. When you see *select*, you complete the most natural action for the thing you are asked to select, whether that's a click of the mouse or a finger tap of the screen.

Many references are made throughout the book to specific keyboard, mouse, or touch techniques that would be used to accomplish the same task. This is done to expose you to the various methods that are built in to Windows 10 and to make you aware of these alternative techniques that you might need if you are suddenly faced with a different device than you are used to. Touchscreen users can find countless sets of specific instructions to interact with Windows via touch whenever the gesture for doing so with a touchscreen device is not obvious or is notably different from doing so with a mouse.

Finally, although you can accomplish most tasks in Windows with a mouse or via touch, you can still do a lot with a keyboard that enables you to work faster than with a mouse or touch. With that in mind, I try to present keyboard shortcuts here and there throughout the book to expose you to time-saving techniques that can make you look like a computer guru with your friends.

## **Special Elements**

A few special tools employed in this book series emphasize certain points and concepts that might not be directly related to the topic discussed but are important enough to mention. These elements come in the form of Tips, Cautions, Notes, and Sidebars.



**NOTE** A Note is a useful piece of information that is not quite part of the core topic of the chapter or the section of the chapter where the note appears.



**TIP** A Tip is a useful piece of information that should help you get your work done a bit faster or a bit better in Windows 10.



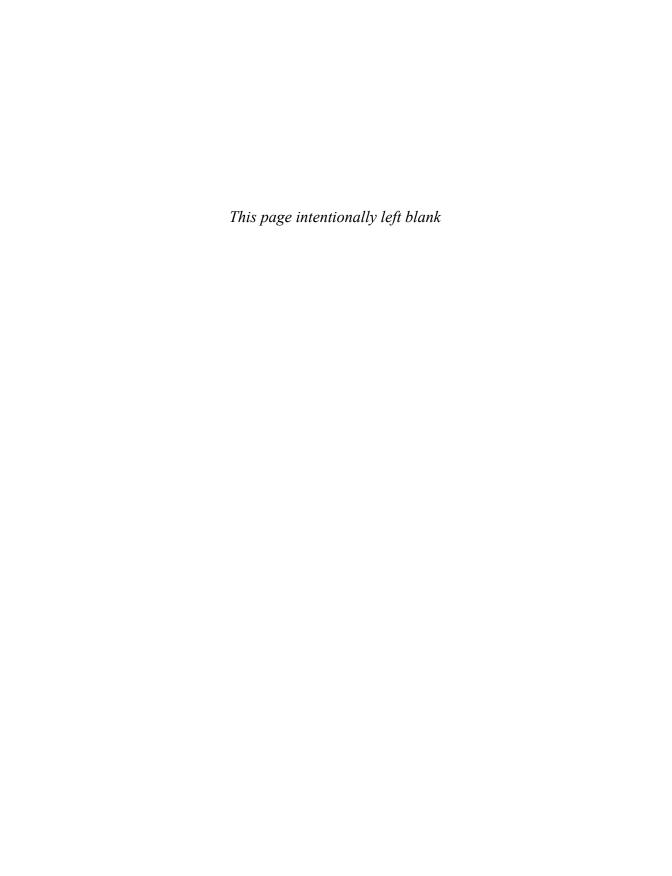
**CAUTION** A Caution appears if there is a particular pitfall you must avoid or if there's a chance of losing your data executing one of the procedures in the book.

#### **SIDEBAR**

Sidebars will point out additional information that might be slightly off-topic. It can be additional background information or other details that are good to know.

## Let Me Know What You Think

It is always nice to hear from readers, and I invite you to email me at alanlwright@outlook.com. I can't promise to respond to each email; however, I do promise to read each one. Your feedback and comments are welcome.



- Working with Tiles
- Resizing Tiles
- Using Groups in the Start Menu
- · Customizing the Navigation Menu

3



## OPTIMIZING THE START MENU

Because the Start menu serves as your dashboard to access the many features and applications contained within Windows 10, you should spend some time organizing and customizing how it looks. There are endless possibilities of tile arrangements using different tile sizes. You can also name organized groups of tiles, or applications, using logical labels.

## **Organizing All Those Tiles**

In Chapter 1, "Meet Windows 10," you had a quick introduction to the Start menu and became familiar with some basic features. By now you have no doubt begun to pin applications to your Start menu, and you might notice that it can become a free-for-all very quickly, as shown in Figure 3.1.

In this section you will find out how to change the look and feel of the Start menu while maintaining some order. The key to the Start menu is to make things easy to find without pinning so many applications that you are frustrated when hunting for an application.



#### FIGURE 3.1

The Start menu can begin to look like a random mess.



**NOTE** Refer to Chapter 1 for steps on how to pin applications to the Start menu.

## Accessing the Context Menu of a Tile

Before you change any tile's appearance or function, you need to open the context menu for that tile. This is different from selecting the tile and opening the application.

The context menu will vary a bit between Desktop applications and Windows apps such as the one shown in Figure 3.2. To open the context menu, do one of the following based on the device you use:

- Touch and hold a tile for a second or two until an ellipsis appears in the lower-right corner of the tile. Select the ellipsis to reveal the touch-friendly context menu.
- Use your left- and right- or up- and down-arrow keys to move across the Start menu. As you do so, a checkered border appears around tiles as you pass over them. Press the menu key when you have moved to the tile you want to select.
- Right-click the tile.



#### FIGURE 3.2

The context menu provides a few tools for organizing your tiles.

## Making a Tile Bigger or Smaller

With the context menu you can select the size for any tile. There are four sizes for Windows apps: large, wide, medium, and small (refer to Figure 3.2). Desktop applications that are pinned to the Start menu will offer only two size choices: small and medium. You might prefer smaller tiles to fit more tiles on the screen. Other tiles that have live tile capabilities will work better when a larger size is used. You also can use size to indicate priority or importance to your routine. For example, apps you use often, such as Calendar and Mail, might be represented by large tiles, and apps you use to pass the time, such as a social media app, could be represented with small tiles. The size of the tiles can be changed to suit your individual preference—there is no right or wrong tile size.

To change a tile's size, follow these steps:

- 1. Open the context menu for the tile using the methods outlined in the previous section.
- **2.** Select **Resize**. Choose from the size options indicated.
- As you make changes to tile sizes, the surrounding tiles will move to accommodate the new size. Figure 3.3 shows a mosaic composed of four different sizes.



#### FIGURE 3.3

Use different tile sizes to make certain tiles more prominent.

## Controlling Live Tiles

Many Windows apps are designed to provide updates, images, and information through the use of Live tiles. This can be distracting in some cases, and you can even feel that your Start menu has become too busy with so many tiles morphing and changing constantly.

Live tiles can be disabled very easily by following these steps:

- 1. Open the context menu for the tile using the methods outlined earlier in this chapter.
- **2.** Select **Turn Live Tile Off** (refer to Figure 3.2).

Live tiles are generally designed to display more content with larger sizes and usually will not function when set to the smallest size. Some Windows apps also include Live tile options within the app that can provide settings for transparency, images, or which information from the app will appear in the Live tile.

## Moving a Tile

You can reorganize the tiles on the Start menu as you like. No rules dictate where certain tiles should appear, so you can move a tile to whatever position you like.

To move a tile, do one of the following based on the device you use:

- Touch and hold on the tile to be moved, and immediately drag it to its new location.
- Click and drag the tile to its new location. Notice when you click and hold the tile that the other tiles dim and shrink slightly. Also notice how the other tiles on the Start menu seem to move out of the way and open an empty spot as you drag a tile across the screen (see Figure 3.4).



#### FIGURE 3.4

Moving a tile.

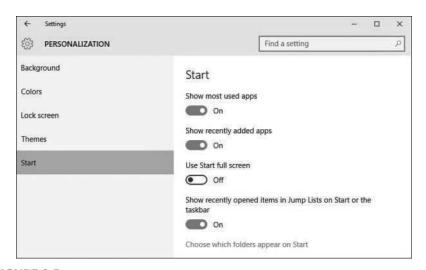
#### **Show More Tiles**

One result of pinning more tiles to your Start menu is that your screen can only display so many tiles at a time before you need to scroll down to see additional tiles you have pinned. This is especially noticeable on devices with smaller screens. For this reason, devices like tablets running in Tablet mode will display the Start menu full screen, and the navigation menu will be reduced to a hamburger menu icon.

Having larger screens, desktop and laptop computers will run in Desktop mode by default with a Start menu that takes up just a portion of the screen and an expanded navigation menu. You actually can manually change the size of the Start menu or make it full screen.

To show more tiles, follow these steps:

- 1. From the Start menu, hover your mouse cursor over one of the two edges of the Start menu. The cursor will turn into a two-sided adjustment arrow. Select the edge and drag it to reposition the size of the Start menu. The horizontal adjustment will depend on your screen resolution. Release the edge when it is in the correct position.
- 2. From the Start menu, select Settings to open the Settings app.
- 3. Select Personalization and then Start from the navigation pane.
- **4.** Under Start, slide the switch to On for **Use Start Full Screen**, as shown in Figure 3.5. The Start menu will now be full screen with a condensed navigation menu similar to Tablet mode.



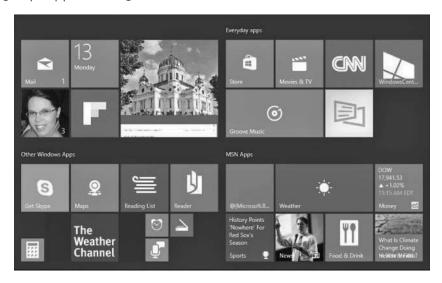
#### FIGURE 3.5

You can use a full-screen Start menu while in Desktop mode if that is what you want.

## Personalizing Tile Groups

Your collection of tiles is bound to grow as you install new programs and apps. You also can pin documents and web pages to the Start menu, so it's likely you will add many, many tiles to the Start menu in a short period of time. To help keep track of tiles and easily locate them, you can organize tiles into groups of your own design.

For example, you might create a group of tiles of all your photo-related applications. The groups are organized into columns on the Start menu. A wider margin separates one group from another. You can move your tile groups when you like, and you can place a name above each group. An example of a number of tile groups appears in Figure 3.6.



#### FIGURE 3.6

You can organize the tiles on the Start menu into groups.

## Creating a Tile Group

Tile groups, as the name implies, are tiles grouped into a collection where there isn't any separation by margins or blank space. Within these groups you can adjust tile size and where they appear within the group. Sometimes it is easier to break out particular tiles into a separate group so they are easier to find or to where they make more sense from an organizational standpoint. Windows puts its default tiles into somewhat logical groups, but they might not appeal to you.

To create a tile group, follow these steps:

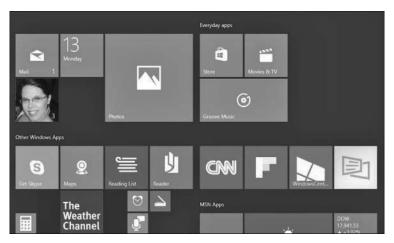
- 1. From the Start menu, select a tile and drag it to an area below a group or between two groups. Tiles will move and shift to allow you to add the tile to an existing group; however, you will drop it into a new group when you see a horizontal title bar appear for the new group name, as shown in Figure 3.7. Release the tile to create the group.
- 2. Drag additional tiles to the group.

Figure 3.8 shows that you have created a new group with several tiles separated by margins on either side.



#### FIGURE 3.7

Dragging a tile to create a new group.



#### FIGURE 3.8

A newly created group.

## Moving Tile Groups

You might want to change the order of your groups so that frequently accessed tiles require less scrolling or if you have changed your organizational structure.

To move a tile group, follow these steps:

- 1. From the Start menu, locate a tile group you would like to move.
- 2. Select the title bar, which currently might be an empty space above the group, and drag it to a new location in the Start menu. The group will condense to just the title bar for the group.
- **3.** As shown in Figure 3.9, groups will shift to make space for the group and a space holder will appear to indicate possible locations for the group. Release the group when you are satisfied.



#### FIGURE 3.9

By dragging the title bar of a group, you can easily rearrange tile groups.

## Naming a Tile Group

It might make sense for you to name your groups so you can easily locate your tiles, rather than trying to remember into which group you put a tile.

To label a tile group, follow these directions based on the device you use:

Select the title bar for a group you want to name. Your cursor will appear in a text field with the current name. If no name has yet been provided, it will simply say Name Group. Type the name of the group in the box that appears, as shown in Figure 3.10.

Tap and hold the title bar for a group you want to name. Your cursor will appear in a text field with the current name. If no name has yet been provided, it will simply say Name Group. Just like the step for using a mouse, type the name of the group in the box that appears, as shown in Figure 3.10.

You can repeat these steps for another group or click or tap anywhere on the screen to return to the normal Start menu.

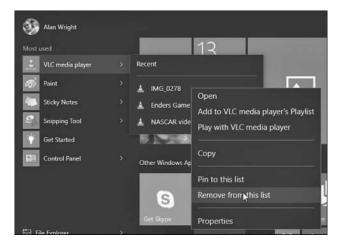


**FIGURE 3.10** 

You enter the name of the tile group in the text box that appears when you select the title bar for the group.

## Organizing the Navigation Menu of the Start Menu

The Start menu includes a customizable navigation menu that features your most frequently used apps by default. In turn, jump lists will appear for many apps in this list showing recent files or web pages accessed by the application. Some will appreciate the ability to remove items that appear in these lists. To remove an application from the Most Used list or from a jump list, simply right-click the item you want to remove and select **Remove from This List**, as shown in Figure 3.11. Notice that you can pin an item to a jump list as well.



#### **FIGURE 3.11**


You can remove items from lists that appear in the Start menu.

Some important settings are available that you can use to customize the navigation menu of the Start menu. They will influence what appears here.

To customize the navigation menu, follow these steps:

- 1. From the Start menu, select **Settings** to open the Settings app.
- 2. Select **Personalization** and then **Start** from the vertical navigation menu of the Settings app (refer to Figure 3.5).
- **3.** Under Start there are three switches that determine what can appear in the navigation menu:
  - Show Most Used Apps—This switch enables the Most Used list. Apps will appear and disappear from this list based on your usage. Turn this switch to Off to prevent this.
  - **Show Recently Added Apps**—This list will appear occasionally when you have installed new applications on your device.
  - Show Recently Opened Items in Jump Lists on Start or the Taskbar—
    This allows Windows to use jump lists that will list the most recently files that have been opened by an application. (Figure 3.11 shows an example of a Jump List for the VLC Media Player application.) If you want to disable the jump list feature for some reason, slide the switch Store and Display Recently Opened Items in Start and the Taskbar to Off. Notice that this will also prevent jump lists from working on the taskbar for pinned applications such as File Explorer.

4. Select the text Choose Which Folders Appear on Start to see a list of additional features that can be added to the navigation menu. The Settings app will shift its focus to the list shown in Figure 3.12. Permanently add shortcuts to the navigation menu immediately above the Start button using switches. Switch anything that you would like to see when opening the Start menu to On. (In Tablet mode you will still need to expand the hamburger menu, so you might prefer to pin these to the Start menu as a tile instead.) To see these changes take effect, you may need to sign out and then sign back in to your device.




**FIGURE 3.12** 

You can permanently add key shortcuts to the Start menu from the Settings app.

### THE ABSOLUTE MINIMUM

- You can customize the appearance of the tiles on the Start menu by changing their sizes and moving them around.
- Leverage the ability to pin apps so that applications are easy to locate on your Start menu.
- Change the size of your Start menu when in Desktop mode to show more apps and prevent the need to scroll when hunting for a tile.
- You can create new groups for tiles, add names to groups, or rearrange groups of tiles.
- Pin documents or websites within jump lists to keep them handy.
- Customize the navigation menu by adding folders that you often access.





# Index

Α	Yahoo! accounts, 271-272	users changing account type,
accessibility options, configuring, 207-209 accessing context menus for tiles, 48-49 OneDrive, 384 shared content, 360	local accounts, 10 creating, 18, 323-324 defined, 321 signing in, 11-14 Microsoft accounts, 10 benefits of, 321-322 creating, 17, 325-328 defined, 321 making purchases with,	332-333 local accounts, 323-324 Microsoft accounts, 325-328 picture passwords, 329-331 PINs, 328-329 videos to Videos Library, 445-447
account menu, 21 accounts account pictures, 143-145 administrator, 320-322 changing type of, 332-333 email accounts, configuring account options, 281-282 account settings, 278-281 compatible email services, 269-270 Exchange accounts, 273-274 Google accounts, 271-272 iCloud accounts, 271-272 manual setup, 275-277 Office 365 accounts,	ranaging, 436-438 signing in, 11-14 picture passwords, 329-331 PINs, 328-329 removing, 334-337 security fingerprint scanner, 337-338 screensavers, 338 two-step verification, 339-340 standard accounts, 320 syncing, 145-146 Xbox accounts, 482 Achievements (Xbox), 481, 487 Action Center, 8-9, 98-99 Actions menu (Microsoft Edge), 248-249	addresses email messages, addressing, 294-295 website addresses, entering, 241 Add Someone Else to This PC option, 324-325 Add This Folder to Music button (Groove Music), 463 administrators, 115-116, 320-322 Advanced Mailbox Settings (Mail app), 281 Advanced Settings (Microsoft Edge), 251 adware, 121 albums Groove Music, 459,
273-274 Outlook.com accounts, 271-272 overview, 270-271 pinning accounts to Start menu, 299-300	Activity Alerts (Xbox app), 487 Activity Feed (Xbox app), 485 adapters, network, 220-221 adding contacts to People app,	Album view (Groove Music), 466-468 Album view (Groove Music), 466-468 alternatives to passwords, 11
POP/IMAP accounts, 271-272	258-261 music to Groove Music app, 461-462	Always Download Full Message and Internet Images setting (Mail app), 280

Always Show Icons, Never Thumbnails option, 380
Always Show Menus option, 380
App Command bars, 81-82
applets, 170
applets, 170 applications. See also apps compared to apps, 65 definition of term, 111 Desktop applications closing, 118 compared to apps, 65 definition of term, 111 as Desktop apps, 111 installing, 120-121 pinning to taskbar, 116 removing, 121-122 running as administrator 115-116 saving shortcuts to Desktop, 116-117 security issues, 113 starting, 113-114 taskbar icons for, 114 Windows apps versus, 110-113 snapping in Desktop mode, 91-92 in Tablet mode, 93-94 switching to, 114 apps, 77, 88. See also individual apps (for example, Groove Music) all apps searching in Start menu, 21 showing in Start menu,
21-22
closing, 80
compared to Desktop applications, 65
configuring, 80-82
default apps, choosing,
83-84
default save locations, 86-87

Desktop apps, definition of, 111
features, 62-64
managing Windows Store
purchases, 71-73
overview, 61-62
pinning
to Start menu, 23 to taskbar, 103-105, 116
purchasing from Windows
Store, 66-71
removing
from jump lists, 56
from Most Used list, 56
running, 78-80
sending notifications to Lock screen from, 135-136
starting, 78-79
storage options, 84-86
uninstalling, 74-75
universal apps, 62
Apps & Features settings, 84-86
arranging
Desktop icons, 105-106 windows, 120
Artists option (Groove Music), 459
aspect ratio, 185
Aspect Ratio button (Movies & TV app), 450
attachments (email), 297-298
audible notifications, 205
audio. See sound
auto-complete typing, 21
autohiding taskbar, 21
Automatically Enhance My
Photos When They Can Be
Improved setting (Photos
app), 416
Auto-open Next Item option (Mail app), 292

#### В

background (Desktop), personalizing, 127-129 banner notifications clearing, 202 defined, 202 disabling, 203-205 settings, 203-206 Bcc (blind carbon copy), 294-295 Bing SafeSearch Settings, 154 biometrics, 11 blind carbon copy (Bcc), 294-295 Blur tool (Photos app), 421 brightness, screen, 192-195 browsers. See web browsers burning CDs, 476 buttons, 41 buying apps from Windows Store, 66-71 music, 470 with Groove Music Pass, 470-472 in Windows Store, 472-473 videos from Windows Store, 450-454 Buy More Storage option

# C

(OneDrive), 395

cable Internet connections, 218 Calendar app colors, 310 events, adding, 313-316 overview, 305-306 starting, 306-307

synchronizing with other calendars, 311-312 views, 307-309 customizing, 316-317	Clear Browsing Data option (Microsoft Edge), 251 clearing formatting in Mail app, 297	computer sharing, 319 accessing shared content, 360 configuring, 351-353
Day, 307-308 Week, 308-309	notifications, 202	disabling for specific files/ folders, 353
Work Week, 308	clicking-and-dragging mouse, 33	sharing only with specific
Camera app overview, 422	clicking mouse, 32	users, 354-356 user accounts, 320-322
recording video, 423	ClickLock, 172	administrators, 320 changing type of,
security, 424-425 Settings, 423-425	closing apps, 80	332-333
taking pictures, 422	Desktop applications, 118	fingerprint scanner, 337-338
viewing photos/videos, 423 carbon copy (Cc), 294-295	cloud storage with OneDrive accessing, 384	local accounts, 321-324
Cast to Device button (Movies & TV app), 449-450	anticipated improvements, 385	Microsoft accounts, 321-322, 325-328
Cc & Bcc option (Mail app),	configuring, 387-389 integrating with Music app,	picture passwords, 329-331
294 Cc (carbon copy), 294-295	398-399	PINs, 328-329 removing, 334-337
CDs, burning, 476	integrating with Photo app, 397-398	screensavers, 338
Change Mailbox Sync Settings (People app), 264	managing files, 390-392 managing metered	standard users, 320 two-step verification, 339-340
Change What You Are Sharing With The Homegroup link,	connections, 400-401 overview, 383-384	configuration. See also personalization
352	sharing files, 392-393 syncing settings, 396	accessibility options,
changing color scheme, 130-131	troubleshooting, 402-403	207-209 apps, 80-82
mouse pointers, 142-143	uploading files, 390 viewing available storage,	computer sharing, 351-353
screensaver, 338 themes, 139-140	394-396 when to use, 386-387	disabling for specific files/folders, 353
Desktop icons, 141	collections (Photos app),	sharing only with specific users, 354-356
mouse pointers, 142-143 sound settings, 140	viewing, 407-410	Cortana, 157-158
check boxes, 42-43	Color Boost tool (Photos app), 420	displays aspect ratio, 185
checking network connections, 220-221	color-correcting photos, 420	brightness, 192-195
Choose a Theme option	colors Calendar app, 310	DPI scaling, 190-191 multiple monitors,
(Microsoft Edge), 250	color scheme, changing,	187-189 overview, 183-184
Choose Where We Look for Music on This PC option	130-131 Groove Music app, 461	resolution, 184-187
(Groove Music), 462	combining contacts, 263	keyboard, 176 Mail app
circles (People), 256-257	combo drop-down lists, 44	compatible email services, 269-270

ISPs (Internet service

LAN/wired networks,

providers), 216

228-229

Exchange accounts, 273-274 Google accounts, 271-272 iCloud accounts, 271-272 manual setup, 275-277 Office 365 accounts, 273-274 Outlook.com accounts, 271-272 overview, 270-271 pinning accounts to Start menu, 299-300 POP/IMAP accounts, 271-272 Yahoo! accounts, 271-272 Yahoo! accounts, 271-272 mouse, 171-174 new Windows 10 devices, 15-19 notifications, 202-203, 206 OneDrive, 387-389 power options manually changing, 213 overview, 210 Power Options dialog box, 212 power plans, 193-195, 210-212 screensavers, 137-138 speakers, 195-197 touchpad, 175 Windows Search, 154-156 connections (homegroup), troubleshooting, 350-351	network adapters, 220-221 overview, 215-216, 221-222 routers, 220 service types, 217 cable, 218 dial-up, 219 DSL (digital subscriber line), 218-219 fiber, 218 sharing, 220 wireless networks, 222-225 free Wi-Fi, 225-226 pay-as-you-go Wi-Fi, 227-228  Connect (Xbox app), 488 contacts adding, 258-261 combining, 263 deleting, 263 editing, 262-263 filtering, 263-265 finding, 262 sharing, 263  Content pane (File Explorer), customizing, 375-377 context menus for tiles, accessing, 48-49 Continuum, 8, 30-32 Control Panel Date & Time settings, 176 mouse settings, 176 mouse settings, 171 overview, 170	notebook, managing, 163-164 overview, 156 reminders, creating, 161-162 settings, 164-167 Create a Homegroup command, 348 creating CDs, 476 contacts, 258-261 homegroups, 346-349 picture passwords, 329-331 PINs, 328-329 playlists, 469 reminders, 161-162 user accounts changing account type, 332-333 local accounts, 323-324 Microsoft accounts, 325-328 picture passwords, 329-331 PINs, 328-329 credit cards, adding to Microsoft account, 434 cropping photos, 418 Crop tool (Photos app), 418 Cursors folder, 143 customization. See personalization
connections (Internet)	Region & Language	D
checking, 220-221 connecting after restarting device, 229 connecting after upgrading to Windows 10, 229 hardware requirements, 217	settings, 178-179 touchpad settings, 175 copying photos, 409 Copy tool (Photos app), 409 Cortana, 8	data storage. See storage date formats, personalizing, 180-181 Date & Time settings, 180-181
naraware requirements, 217	33. 64114, 3	2 2 2 2 2 1 1 1 1 2 3 C C C 1 1 1 2 3 , 1 0 0 - 1 0 1

capabilities, 159-160

configuring, 157-158

Microsoft Edge integration,

disabling, 167

233-234

Day view (Calendar app),

Microsoft account, 434

debit cards, adding to

307-308

default apps, choosing, 83-84 web browser settings, 253	definition of term, 111 as Desktop apps, 111 installing, 120-121	multiple monitors, 187-189 overview, 183-184 resolution, 184-187
default save locations, managing, 86-87	pinning to taskbar, 116 removing, 121-122	Display Settings brightness, 192-195
Delete option People app, 263 Photos app, 409	running as administrator, 115-116 saving shortcuts to Desktop, 116-117	DPI scaling, 190-191 multiple displays, 187-189 resolution, 186-187
deleting contacts, 263	security issues, 113 starting, 113-114	Display the Full Path in the Title Bar option, 380
Desktop applications, 121-122 email messages, 290 photos, 409 user accounts, 334-337	taskbar icons for, 114 Windows apps versus, 110-113 Desktop apps, definition of, 111	documents sharing accessing shared content, 360 disabling for specific
Desktop, 19, 90 background, personalizing, 127-129 buttons, 41 check boxes, 42-43 combo drop-down lists, 44 Desktop mode	Desktop icons, 141  Desktop mode Peek tool, 92-93 snapping applications, 91-92 Tablet mode versus, 90	files/folders, 353 with homegroups, 351-353 with specific users, 354-356 switching to, 114 double-clicking mouse, 32
Peek tool, 92-93 snapping applications,	Task View, 94-96  Details pane (File Explorer),	double-click speed settings, 171
91-92 Tablet mode versus, 90 Task View, 94-96	377-378 devices, restarting, 229	Download Email from setting (Mail app), 280
drop-down lists, 43-44 hamburger menus, 44-45	dialog boxes, 170. See also specific dialog boxes	downloading Desktop applications, 113, 120-121
organizing, 105-106 saving to, 105	dial-up Internet service, 219 digital subscriber line (DSL),	Download New Email setting (Mail app), 280
shortcuts, saving, 116-117 switches, 43	218-219 DirecTV Internet service, 219	Downloads (Microsoft Edge), 247
Tablet mode, 93-94 taskbar	DirectX 12, 480	DPI scaling, 190-191
Action Center, 98-99 customizing, 100-102 list of features, 97 pinning apps, 103-105 Task View, 94-96 text boxes, 42	disabling Cortana, 167 file sharing, 353 live tiles, 50-51 notifications, 203-205 Quick Access, 369	drives, viewing contents of, 375-377 drop-down lists combo drop-down lists, 44 explained, 43-44
window management,	displaying. See showing	DSL (digital subscriber line), 218-219
118-120 windows, 40-41	displays, configuring aspect ratio, 185	
Desktop applications	brightness, 192-195	

DPI scaling, 190-191

closing, 118

compared to apps, 65

E	events  Calendar events, creating,	creating, 372 removing folders from,
EAS accounts, 275-277 Ease of Access, 207-209	313-316 Windows events, assigning sounds to, 197-198	372 viewing, 370 Navigation pane, 372-375
editing contacts, 262-263 photo albums, 413-415 photos, 417-421	Exchange accounts overview, 270 setting up	overview, 367-368 Preview pane, 377-378 Quick Access, 368-369
Edit option	with Mail app, 273-274 manual setup, 275-277	File Info tool (Photos app), 410 files
People app, 263 Photos app, 408	exiting  Desktop applications, 118	attaching to email, 297-298 OneDrive files
effects (Photos app), 420	homegroups, 350	managing, 390-392
email messages. See also Mail app addressing, 294-295 attachments, 297-298 deleting, 290	Windows 10, 24-25 locking, 26 shutting down, 27 signing out, 25-26 sleep mode, 26-27	sharing, 392-393 uploading, 390 overview, 364 saving to Desktop, 105 sharing
emoticons, 297	Explore option (Groove Music),	disabling for specific files/folders, 353
filing in folders, 289-290 flagging, 300-301 forwarding, 291	460 Express settings, 16	with specific users, 354-356
marking as unread, 291-292 printing, 301 reading, 286-287	F	system files, 364 user files, 364-365 video file formats, 448 viewing details, 378
replying to, 287-288 selecting, 290 spell checking, 298	F12 Developer Tools action (Microsoft Edge), 249	Filter Contact List setting (People app), 265
text formatting, 295-296 writing, 293-294	Favorites (Microsoft Edge), 244-246	filtering contacts, 263-265
emojis, adding to email messages, 297	Featured Collections (Windows	photos, 419 filters (Photos app), 419
emoticons, adding to email messages, 297	Store), 452 Featured Games (Xbox app), 485	Find and Fix Problems With Homegroup option, 350
Enabling the Fetch Your	fiber-optic Internet	finding. See searching
Files from Anywhere option (OneDrive), 390	connections, 218 File Explorer	Find on Page action (Microsoft Edge), 248
Enhance tool (Photos app), 418	adding to Start menu, 367	fingerprint scanner, 337-338
enhancing photos, 418	Content pane, 375-377 Details pane, 377-378	flagged emails view (Mail app), 303
entering website addresses, 241	folder options, 379-380 folder trees, 372-375	flagging email messages, 300-303
Ethernet cable, 217	launching, 367 libraries, 369-372 adding folders to, 372	Flicker Reduction (Camera app), 423

folders	gaming	F
adding to libraries, 372 Cursors, 143 File Explorer options, 380 filing email messages in, 289-290 folder options, 379-380	Game bar, 483-484 overview, 479-480 recommended requirements, 489 Xbox app, 485-489 Xbox Live services, 481-484	hamburger men Have Cortana A Microsoft Edg (Microsoft Edg
folder trees, navigating, 372-375 home folder, 365 overview, 364-367 pinning to taskbar, 104 removing from taskbar, 104 removing from libraries, 372 sharing disabling for specific files/folders, 353 with specific users, 354-356	gestures, 36 Get Movies & TV in Store command, 451 Get Social Apps feature (People app), 261 Get Started app, 24 Gmail, 270-272 Google email service, 270-272 graphics. See photos Groove Music app	HD (high definit Hibernate mode Hidden Files and option, 380 Hide All Proofin (Mail app), 298 Hide Empty Driv Hide Extensions Types option, Hide pointer wh
viewing contents, 375-377 following hyperlinks, 243-244	adding music, 461-462 Album view, 466-468	option (mouse Hide Proofing N
formatting email messages, 295-296 Forward command (Mail app), 287, 291	color themes, 461 creating playlists, 469 linking music, 462-465 moving music, 465 navigating, 459-460	Selected option 298 hiding taskbar, 2
forwarding email messages, 291	opening, 458 overview, 457-458	high definition ( History (Microsc
Framing Grid (Camera app), 423	purchasing music, 470 with Groove Music Pass,	home folder, 36 Homegroup bra
free Wi-Fi, connecting to, 225-226	470-472 in Windows Store, 472-473	(Navigation pa
Friends (Xbox app), 486 Full Screen button (Movies & TV app), 450	Groove Music Pass, 470-472 groups (tile), 53 creating, 53-54 moving, 55 naming, 55-56	benefits of, 3 computer sha accessing content, configurin disabling
G	Group Messages by	files/fele

Conversation (Mail app), 302

Game bar, 483-484

Gamerscore, 482

gamertags, 432, 481

Game DVR (Xbox app), 487

# Н

nus, 44-45, 81 ssist Me in e option ge), 251 tion), 185, 445 e, 210 d Folders g Marks option ves option, 380 s for Known File 380 nile typing ), 172 Marks in on (Mail app), 21 07 (HD), 185 oft Edge), 246 65 anch ane), 373 344-345 aring shared 360 g, 351-353 for specific files/folders, 353 sharing only with specific users, 354-356 creating, 346-349 explained, 345-346 joining, 349

leaving, 350

printer sharing, 356-359 size of, 344	interfaces Continuum, 30-32	J-K
troubleshooting, 350-351 home theater PC (HTPC), 344 Home (Xbox app), 486 hotspots, Wi-Fi. See Wi-Fi Hub pane (Microsoft Edge), 246-247 hyperlinks attaching to email, 297-298 following, 243-244	mouse, 32-33 physical keyboard, 33-35 Tablet mode, 30-32 touch, 35 gestures, 36 Touch keyboard, 37-39 interlaced screens, 185 Internet connections checking, 220-221 connecting after restarting device, 229 connecting after upgrading to Windows 10, 229	joining homegroups, 349 jump lists, 56, 116  keyboard     accessibility settings, 208     closing apps, 80     keyboard shortcuts, 34-35     physical keyboard, 33-35     settings, 176     Touch keyboard, 37-39  Keyboard Properties dialog box, 176
iCloud email overview, 270 setting up with Mail app, 271-272	hardware requirements, 217 ISPs (Internet service providers), 216 LAN/wired networks, 228-229	keyboard shortcuts, 34-35
icons, Desktop, 105-106, 114, 141 images. See photos IMAP accounts, setting up with Mail app, 271-272 manual setup, 275-277 importing contacts into People app, 260	metered connections, 400-401 network adapters, 220-221 overview, 215-216, 221-222 routers, 220 service types, 217 cable, 218 dial-up, 219 DSL (digital subscriber line), 218 fiber, 218	labeling. See naming language, personalizing, 178-179 LANs (local area networks), connecting to, 228-229 Last Night on TV category (Windows Store), 452 launching File Explorer, 367
music, 474-475 Improve Upload Speed by Uploading Files in Batches option (OneDrive), 392 input device settings keyboard, 176	satellite, 219 sharing, 220 wireless networks, 222-225 free Wi-Fi, 225-226 pay-as-you-go Wi-Fi, 227-228	LCD monitors, 185  Leave The Homegroup command, 350  leaving homegroups, 350  Let Me Use OneDrive to Fetch
mouse, 171-174 touchpad, 175 Insert tab (Mail app), 297 Install button (Windows Store), 69 installing Desktop applications,	Internet Explorer overview, 251-252 setting as default browser, 253 shortcuts to websites, creating, 252-253	Any of My Files on This PC option (OneDrive), 392 libraries, 346, 369-372 adding folders to, 372 creating, 372 Pictures organizing, 426
113, 120-121	Internet service providers (ISPs), 216 ISPs (Internet service	renaming photos, 426-428 removing folders from, 372

providers), 216

Videos Library, adding videos to, 445-447 viewing, 370  Libraries branch (Navigation pane), 373  Light tools (Photos app), 419  linking music, 462-465  Link option (People app), 263  links attaching to email, 297-298 following, 243-244  lists combo drop-down lists, 44 drop-down lists, 43-44  List view (Content pane), 376-377  live tiles, 19, 50-51  local accounts, 10 creating, 18, 323-324 signing in, 11-14  locating. See searching locking Windows 10, 26  Lock screen personalization app status, 135-136 picture, 131-132 screensavers, 137-138 slideshows, 133-134 timeout settings, 136 setting photos as, 410 signing in to Windows, 11-12	Exchange accounts, 273-274 Google accounts, 271-272 iCloud accounts, 271-272 manual setup, 275-277 Office 365 accounts, 273-274 Outlook.com accounts, 271-272 overview, 270-271 pinning accounts to Start menu, 299-300 POP/IMAP accounts, 271-272 Yahoo! accounts, 271-272 email messages addressing, 294-295 attachments, 297-298 deleting, 290 emoticons, 297 filing in folders, 289-290 flagging, 300-301 forwarding, 291 marking as unread, 291-292 printing, 301 reading, 286-287 replying to, 287-288 selecting, 290 spell checking, 298 text formatting, 295-296 writing, 293-294	managing contacts combining contacts, 263 deleting contacts, 263 editing contacts, 262-263 filtering contacts, 263-265 finding contacts, 262 sharing contacts, 263 Cortana notebook, 163-164 Mail app account options, 281-282 account settings, 278-281 overview, 278 metered connections, 400-401 Microsoft account, 436-438 notifications, 202-203, 206 OneDrive files, 390-392 power options manually changing, 213 overview, 210 Power Options dialog box, 212 power plans, 210-212 windows, 118-120 Windows Store purchases, 71-73 marking email as unread, 291-292 Mark Item As Read option (Mail app), 292
11-12 logging in. See signing in	future improvements, 302-303	(Mail app), 292 Mark Unread command (Mail
Loop button (Movies & TV app), 450	managing account options, 281-282 account settings,	app), 292 maximizing windows, 119 menus, hamburger menus,
Magnifier, 207	278-281 overview, 278 overview, 267-268, 285 Settings, 278-281 starting, 268	44-45 messages (email) addressing, 294-295 attachments, 297-298 deleting, 290 emoticons, 297
configuring compatible email services, 269-270	Manage Storage option (OneDrive), 394	filing in folders, 289-290

website addresses,

Microsoft Solitaire Collection,

entering, 241

480

flagging, 300-301 forwarding, 291 marking as unread, 291-292 printing, 301 reading, 286-287 replying to, 287-288 selecting, 290 spell checking, 298	million bits per second, Internet services, 218 minimizing windows, 119 mobile devices, support for, 30 modems, 217 Modern design, 62 modes, Tablet mode, 30-32	moving Desktop icons, 105-106 music, 465 tile groups, 55 tiles, 51 windows, 120 multiple desktops, 94-96 multiple monitors, configuring
text formatting, 295-296 writing, 293-294	modifying. See editing	187-189
Messages (Xbox app), 487 metered Internet connections, 400-401 Metro design, 62	monitors, configuring aspect ratio, 185 brightness, 192-195 DPI scaling, 190-191 multiple monitors, 187-189	adding, 461-462 Album view, 466-468 burning to CD, 476 importing, 474-475
Microsoft account, 10 creating, 17, 325-328 making purchases with, 433-436	overview, 183-184 resolution, 184-187 Most Used list, removing apps from, 56	linking, 462-465 moving, 465 playlists, 469 purchasing
managing, 436-438 signing in, 11-14	Motion setting (Mouse), 172 mouse, 32-33	in Windows Store, 472-473 with Groove Music Pass
Microsoft Design Language, 62 Microsoft Edge, 8, 232 Actions menu, 248-249 Cortana integration, 233-234 Downloads, 247 Favorites, 244-246	accessibility settings, 209 mouse pointers, changing, 142-143 primary/secondary buttons, 33 settings, 171-174 Mouse Properties dialog box, 142-143	470-472 sharing, 351-353 accessing shared content, 360 disabling for specific files/folders, 353 with specific users, 354-356
History, 246 Hub pane, 246-247 hyperlinks, following, 243-244	Move button (Game bar), 484 Move command (Mail app), 289	Music app, integrating with OneDrive, 398-399 My Games (Xbox app), 487
New Tab, 239-240	movies. See videos	
overview, 231-233 Reading List, 246 Reading View, 236-237 Settings, 250-251 Start tab, 240 tabbed browsing, 247-248 Web Notes, 237-238 web searches, 242-243	Movies & TV app adding videos to Videos Library, 445-447 buying videos, 450-454 navigating, 442-445 overview, 441-442 playing videos, 448-450 renting videos, 454	naming photos, 426-428 tile groups, 55-56 Narrator settings, 207

settings, 444-445

starting, 442 supported file formats, 448

navigating

folder trees, 372-375

Groove Music app, 459-460 Movies & TV app, 442-445

navigation menu, customizing, new features in Windows 10 configuring, 387-389 56-58 Get Started app, 24 integrating with Music app, list of, 8-9 398-399 Navigation pane (File integrating with Photo app, Explorer), 372-375 New InPrivate Window action 397-398 (Microsoft Edge), 248 network adapters, 220-221 managing files, 390-392 New Mail button (Mail app), Network branch (Navigation managing metered pane), 373 connections, 400-401 New Tab (Microsoft Edge), Network Connections dialog overview, 383-384 239-240 sharing files, 392-393 box, 221 syncing settings, 396 New Window action (Microsoft Network & Internet settings troubleshooting, 402-403 Edge), 248 Homegroup uploading files, 390 Change What You Are notebook (Cortana), managing, viewing available storage, Sharing With The 163-164 394-396 Homegroup, 352 notes, Web Notes, 237-238 when to use, 386-387 Create a Homegroup, Notification & Action Settings, OneGuide (Xbox app), 488 346-348 197-198 Find and Fix Problems opening notifications, 201 With Homegroup, 350 context menus for tiles, in Action Center, 98-99 Join Now, 349 48-49 audible notifications, 205 Leave The Homegroup, Control Panel, 171 banner notifications 350 Groove Music app, 458 clearing, 202 metered connections, 401 Movies & TV app, 442 defined, 202 People app, 257 networks disabling, 203-205 Photos app, 406 homegroups settings, 197-198, 203-206 benefits of, 344-345 Search, 150 sounds, 197-198 computer sharing, Open New Tabs with option suspending temporarily, 351-356, 360 (Microsoft Edge), 251 205 creating, 346-349 Open with Internet Explorer Now Playing option (Groove explained, 345-346 action (Microsoft Edge), 249 Music), 460 joining, 349 Open With tool leaving, 350 NVIDIA, 484 Microsoft Edge, 250 printer sharing, 356-359 Photos app, 409 size of, 344 troubleshooting, organizing. See also 350-351 personalization LANs (local area networks), Desktop, 105-106 228-229 Pictures library, 426 Offer to Save Passwords new device setup, 18 option (Microsoft Edge), 251 Outlook.com wireless overview, 269 Office 365 accounts, setting connecting to, 222-225 setting up with Mail app, up, 273-274 free Wi-Fi, 225-226 271-272 offscreen tiles, showing, 23, 52 pay-as-you-go Wi-Fi, OneDrive, 9 227-228 accessing, 384 new device setup, 15-19

anticipated improvements,

385

Р	Lock screen	with specific users,
passwords alternatives to, 11 picture passwords, 11 creating, 329-331 signing in to Windows, 14 signing in to Windows, 13 pay-as-you-go Wi-Fi, connecting to, 227-228 payment methods, adding to Microsoft account, 434 Peek tool, 92-93	app status, 135-136 picture, 131-132 screensavers, 137-138 slideshows, 133-134 timeout settings, 136 overview, 126-127 Start menu accessing tile context menus, 48-49 creating tile groups, 53-54 disabling live tiles, 50-51 moving tile groups, 55 moving tiles, 51 naming tile groups,	354-356 taking with Camera app, 422 viewing in Camera app, 423 in Photos app, 407-410 in Windows Photo Viewer, 411 Photos app albums, 412-415 integrating with OneDrive, 397-398 opening, 406 overview, 405-406 photo editing, 417-421
	55-56	settings, 415-417
People app adding contacts, 258-261 circles, 256-257 combining contacts, 263 deleting contacts, 263 editing contacts, 262-263 filtering contacts, 263-265 finding contacts, 262 Get Social Apps feature,	navigation menu, 56-58 resizing tiles, 49-50 viewing offscreen tiles, 52 taskbar, 100-102 themes, 139-140 Desktop icons, 141 mouse pointers, 142-143 sound settings, 140	viewing photos in, 407-410 picture passwords, 11 creating, 329-331 signing in to Windows, 14 pictures. See photos Pictures library organizing, 426 renaming photos, 426-428
261 overview, 255-256 sharing contacts, 263 starting, 257	photos account pictures, 143-145 albums, 412-415 attaching to email, 297-298	pinch gesture, 36 pinning apps
peripherals keyboard, 33-35 mouse, 32-33	copying, 409 deleting from Photos app, 409	to Start menu, 23, 367 to taskbar, 103-105, 116 email accounts to Start menu, 299-300
personal assistant. See Cortana	editing in Photos app,	folders to taskbar, 104
personalization account settings account pictures, 143-145 syncing, 145-146 Calendar view, 316-317 color scheme, 130-131 Content Pane (File Explorer), 375-377 date/time formats, 180-181 Desktop background, 127-129 language, 178-179	organizing in Pictures library, 426 printing, 409 renaming, 426-428 setting as Lock screen, 131-132, 410 sharing, 408 accessing shared content, 360 disabling for specific files/folders, 353 with homegroups, 351-353	shortcuts to Desktop, 116-117  PINs, 11 creating, 328-329 signing in to Windows, 14  Pin to Start action (Microsoft Edge), 249 pixelated appearance, 184 pixels, 184 playing videos, 448-450 playlists, creating, 469

Playlists option (Groove Music), 460
Play/Pause button (Movies & TV app), 450
pointers changing, 142-143 speed, 172
pointing mouse, 32
POP accounts manual setup, 275-277 setting up with Mail app, 271-272
powering off computer, 27
power options manually changing, 213 overview, 210 Power Options dialog box, 212 power plans, 193-195, 210-212
Power Options dialog box, 194, 212
power plans, 193-195, 210-212
power usage setting, 213
Press and Hold Camera Button (Camera app), 423
Preview pane (File Explorer), 377-378
primary button setting (mouse), 171
Print action (Microsoft Edge), 249
printers, sharing, 356-359
printing email messages, 301
photos, 409
Print tool (Photos app), 409
priority (email), 293
private networks, 18
problem solving homegroups, 350-351 OneDrive, 402-403

2

programs. See applications progressive scan screens, 185 public networks, new device setup, 18 purchasing apps from Windows Store, 66-71 with Microsoft account, 433-436 music in Windows Store, 472-473 with Groove Music Pass, 470-472 videos from Windows Store, 450-454

## O

Quick Access, 368-369 Quick Access branch (Navigation pane), 372 Quiet Hours, 198, 205 quitting Desktop applications, 118

# R

Radio option (Groove Music), 460 reading email messages, 286-287 Reading List (Microsoft Edge), 246 Reading option (Microsoft Edge), 251 Reading View (Microsoft Edge), 236-237 rearranging See also moving Desktop icons, 105-106 windows, 120

Recently Played section (Xbox app), 485 recording video, 423 Record That button (Game bar), 483 Red Eye tool (Photos app), 419 Region & Language settings, 178-179 reminders, creating, 161-162 removing apps from jump lists, 56 from Most Used list, 56 contacts, 263 Desktop applications, 121-122 folders from taskbar, 104 pinned applications from taskbar, 104 user accounts, 334-337 renaming. See naming renting videos from Windows Store, 454 Rent option (Windows Store), 454 Reply All command (Mail app), 287 Reply command (Mail app), replying to email messages, 287-288 resizing Start menu, 52 tiles, 49-50 windows, 119 resolution Camera app, 423 display resolution, 184-187 restarting devices, 229 Restore Previous Folder

Windows at Logon option,

restoring windows, 119

380

## 504 retouching photos

retouching photos, 419 Retouch tool (Photos app), 419 right-clicking-and-dragging mouse, 33 right-clicking mouse, 32 Rotate tool (Photos app), 409, 418 rotating photos, 409, 418 routers, 217, 220 running apps, 78-80 Desktop applications as administrator, 115-116	Search, 171 configuring, 154-156 opening, 150 result categories, 151-153 search queries, 151 searching all apps, 21 auto-complete typing, 21 contacts, 262 Groove Music, 459 web, 242-243 Windows Search, 171 configuring, 154-156 opening, 150 result categories, 151-153	Set as Lock Screen tool (Photos app), 410  Settings account settings pictures, 143-145 syncing, 145-146 Accounts account type, 332-333 local accounts, 323-324 Microsoft accounts, 325-328 removing, 334-337 sign-in options, 329-331, 338 Action Center, 98-99 Calendar app
	search queries, 151	accounts, adding,
S	security Camera app, 424-425	311-312 colors, 310
SafeSearch Settings, 154 sandbox, 65 satellite Internet service, 219 Save a Copy command (Photos app), 421 Save Form Entries option (Microsoft Edge), 251 saving email messages in folders, 289-290 to Desktop, 105, 116-117 scaling display, 190-191 screensavers, 137-138, 338 screens, configuring aspect ratio, 185 brightness, 192-195 DPI scaling, 190-191 multiple monitors, 187-189 overview, 183-184 resolution, 184-187 Screenshot button (Game bar),	Desktop applications, 113 passwords alternatives to, 11 signing in to Windows, 13 user accounts fingerprint scanner, 337-338 screensavers, 338 two-step verification, 339-340 selecting email messages, 290 Selective Focus (Photos app), 421 Select tool (Mail app), 290 Send command (Mail app), 288 services Internet connection, 217 cable, 218 dial-up, 219 DSL (digital subscriber line), 218-219	custom views, 317 Camera app, 423-425 Cortana, 164-167 Date & Time, 180-181 Default Apps, 253 Display brightness, 192-195 DPI scaling, 190-191 multiple displays, 187-189 resolution, 186-187 Ease of Access, 207-209 Homegroup Change What You Are Sharing With The Homegroup, 352 Create a Homegroup, 346-348 Find and Fix Problems With Homegroup, 350 Join Now, 349 Leave The Homegroup, 350 keyboard, 176
483 scroll wheel settings, 173	fiber, 218	Mail app, 278-281 Microsoft Edge, 250-251
•	Xbox services, 432	mouse, 171-174
SD video playback, 445		

Movies & TV app, 444-445 Notifications & Action, 197-198, 203-206 People app Change Mailbox Sync Settings, 264 Filter Contact List, 265 Personalization	disabling sharing for specific files/folders, 353 sharing only with specific users, 354-356 contacts, 263 Internet connections, 220 OneDrive files, 392-393	Sleep mode 26-27, 210 slideshows adding to Lock screen, 133-134 playing, 408 Slide Show tool (Photos app), 408
color scheme, 130-131 Desktop background,	photos, 408 printers, 356-359	smileys, adding to email messages, 297
127-129 Lock screen, 131-138 themes, 139-143 Photos app, 415-417 Power Options manually changing, 213 overview, 210	shortcuts keyboard shortcuts, 34-35 saving to Desktop, 116-117 shortcuts to websites, creating in Internet Explorer, 252-253	snapping applications in Desktop mode, 91-92 in Tablet mode, 93-94 Snap to setting, 172 software. See applications; apps
Power Options dialog box, 212 power plans, 210-212	Show Desktop button, 92-93 Show Hidden Icons button (OneDrive), 391	Songs option (Groove Music), 460 sound
Region & Language, 178-179 Search, 154-156 System Settings Apps & Features, 84-86	showing. See viewing  Show location of pointer when I press the CTRL key option (mouse), 172	adding to notifications, 197-198 music. See music speakers, 195-197 theme sound settings, 140
default apps, 83-84 Storage, 86-87 touchpad, 175	Show My Photos and Videos from OneDrive option, 398, 417	Sound dialog box, 140-141 speakers, 195-197
Windows Store, 72	Show Status Bar option, 380	Speaker Setup dialog box, 196
Xbox app, 488 Settings button (Game bar),	Show the Favorites Bar option (Microsoft Edge), 250	spell checking email messages, 298
484 setting up. See configuration	Show the Home Button option (Microsoft Edge), 251	Spelling button (Mail app), 298 standard users, 320
Share a OneDrive Link option	shutting down computer, 27	Start button, 19-20
(OneDrive), 393	signing into Windows 10, 321	starting
Share Contact option (People app), 263	with existing account, 11-14 fingerprint scanner, 338	apps, 78-79 Calendar app, 306-307
Share Network With My Contacts setting, 223-225	new device setup, 15-19 picture passwords, 330-331 PINs. 329	Desktop applications, 113-114
Share tool (Photos app), 408	signing out out of Windows	File Explorer, 367
sharing	10, 25-26	Groove Music app, 458 Mail app, 268
computers. See also user	signup.live.com, 322	Movies & TV app, 442
accounts accessing shared	size of homegroups, 344	People app, 257
content, 360 configuring, 351-353	SkyDrive. See OneDrive	Windows 10, 10

Start menu, 8, 19-21 all apps searching, 21 showing, 21-22 customizing, 48 accessing tile context menus, 48-49 creating tile groups, 53-54 disabling live tiles, 50-51 moving tile groups, 55 moving tiles, 51 naming tile groups, 55-56 navigation menu, 56-58 resizing tiles, 49-50 viewing offscreen tiles, 52 pinning items to, 23, 299-300, 367 showing, 21 tile groups creating, 53-54 moving, 55 naming, 55-56 tiles accessing context menu, 48-49 disabling live tiles, 50-51 moving, 51 resizing, 49-50 viewing offscreen tiles, 23, 52 Start OneDrive Automatically When I Sign In to Windows option (OneDrive), 392 Start Recording button (Game	storage OneDrive     accessing, 384     anticipated     improvements, 385     configuring, 387-389     integrating with Music     app, 398-399     integrating with Photo     app, 397-398     managing files, 390-392     managing metered     connections, 400-401     overview, 383-384     sharing files, 392-393     syncing settings, 396     troubleshooting,     402-403     uploading files, 390     viewing available     storage, 394-396     when to use, 386-387     storage options for     Windows apps, 84-86     Storage settings, 86-87 Store button (Xbox app), 487 straightening photos, 418 Straighten tool (Photos app),     418 stretch gesture, 36 surfing the web     default browser, setting,     253 Internet Explorer     overview, 251-252     setting as default	Hub pane, 246-247 hyperlinks, following, 243-244 New Tab, 239-240 overview, 232-233 Reading List, 246 Reading View, 236-237 Settings, 250-251 Start tab, 240 tabbed browsing, 247-248 Web Notes, 237-238 web searches, 242-243 website addresses, entering, 241 suspending notifications, 205 swiping, 36 switches, 43 switching applications in taskbar, 114 Tablet and Desktop modes, 90 syncing account settings, 145-146 Calendar app, 311-312 Mail app, 281 People app, 264 OneDrive, 396 Sync Your Settings option, 145 system files, 364 System Settings Apps & Features, 84-86 default apps, 83-84 Storage, 86-87 system tray. See notifications
bar), 484 Start tab (Microsoft Edge), 240	browser, 253 shortcuts to websites,	system day. See notifications
stopping	creating, 252-253 Microsoft Edge	Т
apps, 80	Actions menu, 248-249	
Desktop applications, 118		to la la a al la manuai a an /N/1 ann a a ft
Stop Sharing option, 353	Cortana integration, 233-234	tabbed browsing (Microsoft Edge), 247-248
	Downloads, 247 Favorites, 244-246 History, 246	tables, attaching to email, 297-298

Favorites, 244-246 History, 246

Tablet mode, 30-32 Desktop mode versus, 90	offscreen tiles, showing, 23, 52	U
snapping applications, 93-94 Task View, 95	resizing, 49-50 tile groups creating, 53-54	undoing changes Mail app, 297 Photos app, 421
tablet gestures, 36	moving, 55 naming, 55-56	Uninstall command, 75
taking photos, 422 tapping, 36 tapping-and-holding, 36	tilt shift focus effect (photos), 421 time formats, personalizing,	uninstalling apps, 74-75 Desktop applications,
taskbar Action Center, 98-99	180-181	121-122
autohiding, 21 customizing, 100-102	timeline (Movies & TV app), 449	universal apps, 62 Universal design, 62
Desktop application icons in, 114	timeout settings (Lock screen), 136	unpinning apps from taskbar, 104
list of features, 97 Peek tool, 92-93 pinning apps, 103-105, 116	toast notifications clearing, 202 defined, 202	upgrades to Windows 10, connecting to Internet after, 229
switching applications, 114 Task View, 9, 94-96	ching applications, 114 disabling, 203-205	uploading files to OneDrive, 390
tethering, 400	toolbars in application	URLs, entering, 241
text boxes, 42	installations, 121	Use Check Boxes to Select
text formatting in email messages, 295-296	Top Movie Rentals (Windows Store), 451	Items option, 380 Use Office to Sync Files Faster
text size, increasing, 190-191 themes changing, 139-140 Desktop icons, 141 Groove Music app, 461 mouse pointers, 142-143	touch interface, 35 closing apps, 80 Continuum, 30-32 gestures, 36 Tablet mode, 30-32 Touch keyboard, 37-39 touchpad settings, 175	(OneDrive), 392 user accounts, 320 adding local accounts, 323-324 Microsoft accounts, 325-328
sound settings, 140	Touch keyboard, 37-39	picture passwords, 329-331
This PC branch (Navigation pane), 373	transparency of windows, 92-93	PINs, 328-329 changing type of, 332-333
tile groups creating, 53-54 moving, 55 naming, 55-56 tiles, 19 context menus, accessing, 48-49 live tiles, disabling, 50-51 moving, 51	troubleshooting homegroups, 350-351 OneDrive, 402-403 TV shows. See videos	local accounts creating, 323-324 defined, 321 Microsoft accounts benefits of, 321-322 creating, 325-328 defined, 321 picture passwords, 329-331 PINs, 328-329
	typing, auto-complete, 21	
moving, 51		removing, 334-337

security fingerprint scanner, 337-338 screensavers, 338 two-step verification, 339-340 standard accounts, 320 user files, 364-365 Use Sharing Wizard option, 380	viewing all apps, 21-22 folder contents, 375-377 libraries, 370 offscreen tiles, 23, 52 OneDrive status, 394-396 photos in Camera app, 423 in Photos app, 407-410 in Windows Photo Viewer, 411 Start menu, 21 View Network Connections setting, 221 views (Calendar), 307-309	History, 246 Hub pane, 246-247 hyperlinks, following, 243-244 New Tab, 239-240 overview, 232-233 Reading List, 246 Reading View, 236-237 Settings, 250-251 Start tab, 240 tabbed browsing, 247-248 Web Notes, 237-238 web searches, 242-243 website addresses,
verifying user accounts, 339-340 videocards, 484	customizing, 316-317 Day view, 307-308 Week view, 308-309	entering, 241 Web Notes (Microsoft Edge), 237-238
Video policy (Xbox), 454	Work Week view, 308	web searches, 242-243
videos	View Sync Problems option (OneDrive), 402	website addresses, entering, 241
adding to Videos Library, 445-447	virtual desktops, 94-96	Week view (Calendar app),
buying, 450-454	Visibility setting (mouse), 172	308-309
playing Camera app, 423	volume button (Movies & TV app), 450	Welcome screen. See Lock screen
Movies & TV app, 448-450		When I Sign In drop-down list, 31
recording with Camera app, 423	W	When Photos Have Online
renting, 454 sharing accessing shared	waking from sleep mode,	Duplicates or Digital Negatives, Show Just One setting (Photos app), 416
content, 360 disabling for specific	26-27 web browsers	When Typing into List View option, 380
files/folders, 353	default browser, 253 Internet Explorer	Wi-Fi
with homegroups, 351-353 with specific users, 354-356 supported file formats, 448 Videos Library adding videos to, 445-447 supported file formats, 448	overview, 251-252 setting as default browser, 253 shortcuts to websites, creating, 252-253 Microsoft Edge Actions menu, 248-249 Cortana integration, 233-234 Downloads, 247 Favorites, 244-246	free Wi-Fi, 225-226 pay-as-you-go Wi-Fi, 227-228
		Wi-Fi Protected Setup (WPS) button, 224
		Win32 applications. See Desktop applications, 65
		windows explained, 40-41 managing, 118-120 transparency of, 92-93

Windows 8 design, 62 Windows apps. See apps Windows events, assigning sounds to, 197-198 Windows Hello, 11 Windows Media Player burning CDs, 476 importing music, 474-475 Windows Photo Viewer, 411 Windows Store apps, purchasing, 66-71 Desktop apps in, 111 managing Windows Store purchases, 71-73 music, purchasing, 472-473 Settings, 72 videos buying, 450-454 renting, 454 wireless antennae, 217 wireless networks connecting to, 222-225 free Wi-Fi, 225-226 pay-as-you-go Wi-Fi, 227-228 Work Week view (Calendar арр), 308 WPS (Wi-Fi Protected Setup) button, 224 writing email messages, 293-294

## X

Xbox
recommended
requirements, 489
Video policy, 454
Xbox accounts, 482
Xbox app, 485-489
Xbox Live services, 481-484
Xbox app, 485-489
Xbox button (Game bar), 483
Xbox Live services, 481-484
Xbox services, 432

#### Y-Z

Yahoo! email service overview, 270 setting up with Mail app, 271-272 Your Name setting (Mail app), 281 Your Video Library (Windows Store), 452 Zoom action (Microsoft Edge),

248