

Software Requirements Third Edition



Praise for this book

"Software Requirements, Third Edition, is the most valuable requirements guidance you will find. Wiegers and Beatty cover the entire landscape of practices that today's business analyst is expected to know. Whether you are a veteran of requirements specification or a novice on your first project, this is the book that needs to be on your desk or in your hands."

—Gary K. Evans, Agile Coach and Use Case Expert, Evanetics, Inc.

"It's a three-peat: Karl Wiegers and Joy Beatty score again with this third edition. From the first edition in 1999 through each successive edition, the guidance that *Software Requirements* provides has been the foundation of my requirements consulting practice. To beginning and experienced practitioners alike, I cannot recommend this book highly enough."

-Roxanne Miller, President, Requirements Quest

"The best book on requirements just got better! The third edition's range of new topics expands the project circumstances it covers. Using requirements in agile environments is perhaps the most significant, because everyone involved still needs to understand what a new system must do—and agile developers are now an audience who ought to have a good grasp of what's in this book."

—Stephen Withall, author of Software Requirement Patterns

"The third edition of *Software Requirements* is finally available—and it was worth waiting so long. Full of practical guidance, it helps readers identify many useful practices for their work. I particularly enjoy the examples and many hands-on solutions that can be easily implemented in real-life scenarios. A must-read, not only for requirements engineers and analysts but also for project managers."

—Dr. Christof Ebert, Managing Director, Vector Consulting Services

"Karl and Joy have updated one of the seminal works on software requirements, taking what was good and improving on it. This edition retains what made the previous versions must-have references for anyone working in this space and extends it to tackle the challenges faced in today's complex business and technology environment. Irrespective of the technology, business domain, methodology, or project type you are working in, this book will help you deliver better outcomes for your customers."

—Shane Hastie, Chief Knowledge Engineer, Software Education

"Karl Wiegers's and Joy Beatty's new book on requirements is an excellent addition to the literature. Requirements for large software applications are one of the most difficult business topics of the century. This new book will help to smooth out a very rough topic."

"Simply put, this book is both a must-read and a great reference for anyone working to define and manage software development projects. In today's modern software development world, too often sound requirements practices are set aside for the lure of "unencumbered" agile. Karl and Joy have detailed a progressive approach to managing requirements, and detailed how to accommodate the ever-changing approaches to delivering software."

—Mark Kulak, Software Development Director, Borland, a Micro Focus company

"I am so pleased to see the updated book on software requirements from Karl Wiegers and Joy Beatty. I especially like the latest topic on how to apply effective requirements practices to agile projects, because it is a service that our consultants are engaged in more and more these days. The practical guide and real examples of the many different requirement practices are invaluable."

—Doreen Evans, Managing Director of the Requirements and Business Analysis Practice for Robbins Gioia Inc.

"As an early adopter of Karl's classic book, *Software Requirements*, I have been eagerly awaiting his new edition—and it doesn't disappoint. Over the years, IT development has undergone a change of focus from large, new, 'green-field' projects towards adoption of ready-made off-the-shelf solutions and quick-release agile practices. In this latest edition, Karl and Joy explore the implications of these new developments on the requirements process, with invaluable recommendations based not on dogma but on what works, honed from their broad and deep experience in the field."

—Howard Podeswa, CEO, Noble Inc., and author of The Business Analyst's Handbook

"If you are looking for a practical guide into what software requirements are, how to craft them, and what to do with them, then look no further than *Software Requirements, Third Edition*. This usable and readable text walks you through exactly how to approach common requirements-related scenarios. The incorporation of multiple stories, case studies, anecdotes, and examples keeps it engaging to read."

—Laura Brandenburg, CBAP, Host at Bridging the Gap

"How do you make a good requirements read better? You add content like Karl and Joy did to address incorporating product vision, tackling agility issues, covering requirements reuse, tackling packaged and outsourced software, and addressing specific user classes. You could take an outside look inside of requirements to address process and risk issues and go beyond just capturing functionality."

—Donald J. Reifer, President, Reifer Consultants LLC

"This new edition keeps pace with the speed of business, both in deepening the foundation of the second edition and in bringing analysts down-to-earth how-to's for addressing the surge in agile development, using features to control scope, improving elicitation techniques, and expanding modeling. Wiegers and Beatty have put together a must-read for anyone in the profession."

-Keith Ellis, President and CEO, Enfocus Solutions Inc., and author of Business Analysis Benchmark



Software Requirements, Third Edition

Karl Wiegers and Joy Beatty

PUBLISHED BY Microsoft Press A Division of Microsoft Corporation One Microsoft Way Redmond, Washington 98052-6399

Copyright © 2013 Karl Wiegers and Seilevel

All rights reserved. No part of the contents of this book may be reproduced or transmitted in any form or by any means without the written permission of the publisher.

Library of Congress Control Number: 2013942928

ISBN: 978-0-7356-7966-5

Microsoft Press books are available through booksellers and distributors worldwide. If you need support related to this book, email Microsoft Press Book Support at mspinput@microsoft.com. Please tell us what you think of this book at http://www.microsoft.com/learning/booksurvey.

"Microsoft and the trademarks listed at http://www.microsoft.com/about/legal/en/us/IntellectualProperty/Trademarks/EN-US.aspx are trademarks of the Microsoft group of companies. All other marks are property of their respective owners."

The example companies, organizations, products, domain names, email addresses, logos, people, places, and events depicted herein are fictitious. No association with any real company, organization, product, domain name, email address, logo, person, place, or event is intended or should be inferred.

This book expresses the author's views and opinions. The information contained in this book is provided without any express, statutory, or implied warranties. Neither the authors, Microsoft Corporation, nor its resellers, or distributors will be held liable for any damages caused or alleged to be caused either directly or indirectly by this book.

Acquisitions Editor: Devon Musgrave

Developmental Editors: Devon Musgrave and Carol Dillingham

Project Editor: Carol Dillingham

Editorial Production: Christian Holdener, S4Carlisle Publishing Services

Copyeditor: Kathy Krause **Indexer:** Maureen Johnson **Cover:** Twist Creative • Seattle

For Chris, yet again. Eighth time's the charm.	
	—К.W.
For my parents, Bob and Joanne, for a lifetime of encourage	ement. —J.B.

Contents at a glance

	Introduction	XXV
	Acknowledgments	xxxi
PART I	SOFTWARE REQUIREMENTS: WHAT, WHY, AND WHO	
CHAPTER 1	The essential software requirement	3
CHAPTER 2	Requirements from the customer's perspective	25
CHAPTER 3	Good practices for requirements engineering	43
CHAPTER 4	The business analyst	61
PART II	REQUIREMENTS DEVELOPMENT	
CHAPTER 5	Establishing the business requirements	77
CHAPTER 6	Finding the voice of the user	101
CHAPTER 7	Requirements elicitation	119
CHAPTER 8	Understanding user requirements	143
CHAPTER 9	Playing by the rules	167
CHAPTER 10	Documenting the requirements	181
CHAPTER 11	Writing excellent requirements	203
CHAPTER 12	A picture is worth 1024 words	221
CHAPTER 13	Specifying data requirements	245
CHAPTER 14	Beyond functionality	261
CHAPTER 15	Risk reduction through prototyping	295
CHAPTER 16	First things first: Setting requirement priorities	313
CHAPTER 17	Validating the requirements	329
CHAPTER 18	Requirements reuse	351
CHAPTER 19	Beyond requirements development	365
PART III	REQUIREMENTS FOR SPECIFIC PROJECT CLASSES	
CHAPTER 20	Agile projects	383
CHAPTER 21	Enhancement and replacement projects	393
CHAPTER 22	Packaged solution projects	405
CHAPTER 23	Outsourced projects	415

CHAPTER 24	Business process automation projects	421
CHAPTER 25	Business analytics projects	427
CHAPTER 26	Embedded and other real-time systems projects	439
PART IV	REQUIREMENTS MANAGEMENT	
CHAPTER 27	Requirements management practices	457
CHAPTER 28	Change happens	471
CHAPTER 29	Links in the requirements chain	491
CHAPTER 30	Tools for requirements engineering	503
PART V	IMPLEMENTING REQUIREMENTS ENGINEERING	
CHAPTER 31	Improving your requirements processes	517
CHAPTER 32	Software requirements and risk management	537
	Epilogue	549
	Appendix A	551
	Appendix B	559
	Appendix C	575
	Glossary	597
	References	605
	Index	619

Contents

	Introduction	
	Acknowledgments	. XXXI
PART I	SOFTWARE REQUIREMENTS: WHAT, WHY, AND WHO)
Chapter 1	The essential software requirement	3
	Software requirements defined	5
	Some interpretations of "requirement"	6
	Levels and types of requirements	7
	Working with the three levels	12
	Product vs. project requirements	14
	Requirements development and management	15
	Requirements development	15
	Requirements management	17
	Every project has requirements	18
	When bad requirements happen to good people	19
	Insufficient user involvement	20
	Inaccurate planning	20
	Creeping user requirements	20
	Ambiguous requirements	21
	Gold plating	21
	Overlooked stakeholders	22
	Benefits from a high-quality requirements process	22
Chapter 2	Requirements from the customer's perspective	25
	The expectation gap	26
	Who is the customer?	27
	The customer-development partnership	29
	Requirements Bill of Rights for Software Customers	
	Requirements Bill of Responsibilities for Software Customers	

	Creating a culture that respects requirements	36
	Identifying decision makers	38
	Reaching agreement on requirements	38
	The requirements baseline	39
	What if you don't reach agreement?	40
	Agreeing on requirements on agile projects	41
Chapter 3	Good practices for requirements engineering	43
	A requirements development process framework	45
	Good practices: Requirements elicitation	48
	Good practices: Requirements analysis	50
	Good practices: Requirements specification	51
	Good practices: Requirements validation	52
	Good practices: Requirements management	53
	Good practices: Knowledge	54
	Good practices: Project management	56
	Getting started with new practices	57
Chapter 4	The business analyst	61
-	The business analyst role	62
	The business analyst's tasks	63
	Essential analyst skills	65
	Essential analyst knowledge	68
	The making of a business analyst	68
	The former user	68
	The former developer or tester	69
	The former (or concurrent) project manager	
	The subject matter expert	
	The rookie	71
	The analyst role on agile projects	71
	Creating a collaborative team	72

PART II REQUIREMENTS DEVELOPMENT

Chapter 5	Establishing the business requirements	77
	Defining business requirements	78
	Identifying desired business benefits	78
	Product vision and project scope	78
	Conflicting business requirements	80
	Vision and scope document	81
	1. Business requirements	83
	2. Scope and limitations	88
	3. Business context	90
	Scope representation techniques	92
	Context diagram	92
	Ecosystem map	
	Feature tree	
	Event list	96
	Keeping the scope in focus	
	Using business objectives to make scoping decisions	
	Assessing the impact of scope changes	
	Vision and scope on agile projects	98
	Using business objectives to determine completion	99
Chapter 6	Finding the voice of the user	101
	User classes	102
	Classifying users	102
	Identifying your user classes	105
	User personas	107
	Connecting with user representatives	108
	The product champion	109
	External product champions	110
	Product champion expectations	
	Multiple product champions	112

	Selling the product champion idea	113
	Product champion traps to avoid	114
	User representation on agile projects	115
	Resolving conflicting requirements	116
Chapter 7	Requirements elicitation	119
	Requirements elicitation techniques	121
	Interviews	121
	Workshops	122
	Focus groups	124
	Observations	
	Questionnaires	
	System interface analysis	
	User interface analysis	
	Document analysis	
	Planning elicitation on your project	129
	Preparing for elicitation	130
	Performing elicitation activities	132
	Following up after elicitation	134
	Organizing and sharing the notes	134
	Documenting open issues	135
	Classifying customer input	
	How do you know when you're done?	138
	Some cautions about elicitation	139
	Assumed and implied requirements	140
	Finding missing requirements	141
Chapter 8	Understanding user requirements	143
-	Use cases and user stories	144
	The use case approach	
	Use cases and usage scenarios	
	Identifying use cases	

	Exploring use cases	158
	Validating use cases	160
	Use cases and functional requirements	161
	Use case traps to avoid	163
	Benefits of usage-centric requirements	164
Chapter 9	Playing by the rules	167
	A business rules taxonomy	169
	Facts	170
	Constraints	170
	Action enablers	171
	Inferences	173
	Computations	173
	Atomic business rules	174
	Documenting business rules	175
	Discovering business rules	
	Business rules and requirements	178
	Tying everything together	180
Chapter 10	Documenting the requirements	181
	The software requirements specification	183
	Labeling requirements	186
	Dealing with incompleteness	
	User interfaces and the SRS	189
	A software requirements specification template	190
	1. Introduction	192
	2. Overall description	193
	3. System features	194
	4. Data requirements	195
	5. External interface requirements	196
	6. Quality attributes	197
	7. Internationalization and localization requirements	198
	8 [Other requirements]	199

	Appendix A: Glossary	
	Appendix B: Analysis models	
	Requirements specification on agile projects	
Chapter 11	Writing excellent requirements	203
	Characteristics of excellent requirements	203
	Characteristics of requirement statements	204
	Characteristics of requirements collections	205
	Guidelines for writing requirements	
	System or user perspective	
	Writing style	
	Level of detail	
	Representation techniques	
	Avoiding ambiguity	
	Avoiding incompleteness	
	Sample requirements, before and after	
Chapter 12	A picture is worth 1024 words	221
	Modeling the requirements	222
	From voice of the customer to analysis models	
	From voice of the customer to analysis models	
	From voice of the customer to analysis models	
	From voice of the customer to analysis models Selecting the right representations	
	From voice of the customer to analysis models Selecting the right representations Data flow diagram	
	From voice of the customer to analysis models Selecting the right representations Data flow diagram Swimlane diagram. State-transition diagram and state table	
	From voice of the customer to analysis models Selecting the right representations Data flow diagram Swimlane diagram. State-transition diagram and state table Dialog map.	
	From voice of the customer to analysis models Selecting the right representations Data flow diagram Swimlane diagram. State-transition diagram and state table Dialog map. Decision tables and decision trees.	
	From voice of the customer to analysis models Selecting the right representations Data flow diagram Swimlane diagram. State-transition diagram and state table Dialog map. Decision tables and decision trees. Event-response tables	

Chapter 13	Specifying data requirements	245
	Modeling data relationships	245
	The data dictionary	248
	Data analysis	251
	Specifying reports	252
	Eliciting reporting requirements	253
	Report specification considerations	254
	A report specification template	
	Dashboard reporting	257
Chapter 14	Beyond functionality	261
	Software quality attributes	262
	Exploring quality attributes	263
	Defining quality requirements	267
	External quality attributes	
	Internal quality attributes	281
	Specifying quality requirements with Planguage	287
	Quality attribute trade-offs.	288
	Implementing quality attribute requirements	290
	Constraints	
	Handling quality attributes on agile projects	293
Chapter 15	Risk reduction through prototyping	295
	Prototyping: What and why	296
	Mock-ups and proofs of concept	297
	Throwaway and evolutionary prototypes	298
	Paper and electronic prototypes	301
	Working with prototypes	303
	Prototype evaluation	306

	Risks of prototyping	308308309
Chapter 16	First things first: Setting requirement priorities	313
	Why prioritize requirements?	314
	Some prioritization pragmatics	315
	Games people play with priorities	316
	Some prioritization techniques	317
	In or out	318
	Pairwise comparison and rank ordering	318
	Three-level scale	
	MoSCoW	
	\$100	321
	Prioritization based on value, cost, and risk	322
Chapter 17	Validating the requirements	329
	Validation and verification	331
	Reviewing requirements	332
	The inspection process	333
	Defect checklist	338
	Requirements review tips	339
	Requirements review challenges	340
	Prototyping requirements	342
	Testing the requirements	342
	Validating requirements with acceptance criteria	347
	Acceptance criteria	347
	Accentance tests	348

Chapter 18	Requirements reuse	351
	Why reuse requirements?	352
	Dimensions of requirements reuse	352
	Extent of reuse	353
	Extent of modification	354
	Reuse mechanism	354
	Types of requirements information to reuse	355
	Common reuse scenarios	356
	Software product lines	356
	Reengineered and replacement systems	
	Other likely reuse opportunities	357
	Requirement patterns	358
	Tools to facilitate reuse	359
	Making requirements reusable	360
	Requirements reuse barriers and success factors	362
	Reuse barriers	362
	Reuse success factors	363
Chapter 19	Beyond requirements development	365
	Estimating requirements effort	366
	From requirements to project plans	369
	Estimating project size and effort from requirements \dots	370
	Requirements and scheduling	372
	From requirements to designs and code	373
	Architecture and allocation	
	Software design	
	User interface design	
	From requirements to tests	
	From requirements to success	379

PART III REQUIREMENTS FOR SPECIFIC PROJECT CLASSES

Chapter 20	Agile projects	383
	Limitations of the waterfall	
	The agile development approach	385
	Essential aspects of an agile approach to requirements	385
	Customer involvement	
	Documentation detail	386
	The backlog and prioritization	387
	Timing	387
	Epics, user stories, and features, oh my!	388
	Expect change	389
	Adapting requirements practices to agile projects	390
	Transitioning to agile: Now what?	390
Chapter 21	Enhancement and replacement projects	393
	Expected challenges	394
	Requirements techniques when there is an existing system	394
	Prioritizing by using business objectives	396
	Mind the gap	396
	Maintaining performance levels	397
	When old requirements don't exist	398
	Which requirements should you specify?	398
	How to discover the requirements of an existing system	400
	Encouraging new system adoption	401
	Can we iterate?	402
Chapter 22	Packaged solution projects	405
	Requirements for selecting packaged solutions	406
	Developing user requirements	406
	Considering business rules	407
	Identifying data needs	407

	Defining quality requirements	408
	Evaluating solutions	408
	Requirements for implementing packaged solutions	411
	Configuration requirements	
	Integration requirements	412
	Extension requirements	412
	Data requirements	
	Business process changes	413
	Common challenges with packaged solutions	413
Chapter 23	Outsourced projects	415
	Appropriate levels of requirements detail	416
	Acquirer-supplier interactions	418
	Change management	419
	Acceptance criteria	420
Chapter 24	Business process automation projects	421
	Modeling business processes	422
	Using current processes to derive requirements	423
	Designing future processes first	424
	Modeling business performance metrics	424
	Good practices for business process automation projects	426
Chapter 25	Business analytics projects	427
	Overview of business analytics projects	427
	Requirements development for business analytics projects	429
	Prioritizing work by using decisions	
	Defining how information will be used	431
	Specifying data needs	432
	Defining analyses that transform the data	435
	The evolutionary nature of analytics	436

Chapter 26	Embedded and other real-time systems projects	439
	System requirements, architecture, and allocation	440
	Modeling real-time systems	441
	Context diagram	442
	State-transition diagram	
	Event-response table	
	Architecture diagram.	
	Prototyping	
	Interfaces	
	Timing requirements	
	Quality attributes for embedded systems	449
	The challenges of embedded systems	453
PART IV	REQUIREMENTS MANAGEMENT	
Chapter 27	Requirements management practices	457
	Requirements management process	458
	The requirements baseline	459
	Requirements version control.	460
	Requirement attributes	462
	Tracking requirements status	464
	Resolving requirements issues	466
	Measuring requirements effort	467
	Managing requirements on agile projects	468
	Why manage requirements?	470
Chapter 28	Change happens	471
•	Why manage changes?	471
	Managing scope creep	
	1VIGITIG GLODE CICED	
	Change control policy	

	A change control process description	475
	1. Purpose and scope	476
	2. Roles and responsibilities	476
	3. Change request status	
	4. Entry criteria	478
	5. Tasks	478
	6. Exit criteria	
	7. Change control status reporting	
	Appendix: Attributes stored for each request	479
	The change control board	480
	CCB composition	
	CCB charter	
	Renegotiating commitments	
	Change control tools	
	Measuring change activity	483
	Change impact analysis	484
	Impact analysis procedure	484
	Impact analysis template	
	Change management on agile projects	488
Chapter 29	Links in the requirements chain	491
	Tracing requirements	491
	Motivations for tracing requirements	494
	The requirements traceability matrix	495
	Tools for requirements tracing	498
	A requirements tracing procedure	499
	Is requirements tracing feasible? Is it necessary?	501
Chapter 30	Tools for requirements engineering	503
	Requirements development tools	505
	Elicitation tools	
	Prototyping tools	505
	Modeling tools	506

	Requirements management tools	
	RM tool capabilities	
	Selecting and implementing a requirements tool	
	Setting up the tool and processes Facilitating user adoption	511
PART V	IMPLEMENTING REQUIREMENTS ENGINEERING	
Chapter 31	Improving your requirements processes	517
	How requirements relate to other project processes	518
	Requirements and various stakeholder groups	520
	Gaining commitment to change	521
	Fundamentals of software process improvement	522
	Root cause analysis	524
	The process improvement cycle	526
	Assess current practices	526
	Plan improvement actions	527
	Create, pilot, and roll out processes	
	Evaluate results	529
	Requirements engineering process assets	530
	Requirements development process assets	
	Requirements management process assets	532
	Are we there yet?	533
	Creating a requirements process improvement road map	535
Chapter 32	Software requirements and risk management	537
	Fundamentals of software risk management	538
	Elements of risk management	538
	Documenting project risks	539
	Planning for risk management	542

Requirements-related risks	542
Requirements elicitation	543
Requirements analysis	544
Requirements specification	545
Requirements validation	545
Requirements management	546
Risk management is your friend	546
Epilogue	549
Appendix A	551
Appendix B	559
Appendix C	575
Glossary	597
References	605
Index	619

Introduction

Despite decades of industry experience, many software organizations struggle to understand, document, and manage their product requirements. Inadequate user input, incomplete requirements, changing requirements, and misunderstood business objectives are major reasons why so many information technology projects are less than fully successful. Some software teams aren't proficient at eliciting requirements from customers and other sources. Customers often don't have the time or patience to participate in requirements activities. In many cases, project participants don't even agree on what a "requirement" is. As one writer observed, "Engineers would rather decipher the words to the Kingsmen's 1963 classic party song 'Louie Louie' than decipher customer requirements" (Peterson 2002).

The second edition of *Software Requirements* was published 10 years prior to this one. Ten years is a long time in the technology world. Many things have changed in that time, but others have not. Major requirements trends in the past decade include:

- The recognition of business analysis as a professional discipline and the rise of professional certifications and organizations, such as the International Institute of Business Analysis and the International Requirements Engineering Board.
- The maturing of tools both for managing requirements in a database and for assisting with requirements development activities such as prototyping, modeling, and simulation.
- The increased use of agile development methods and the evolution of techniques for handling requirements on agile projects.
- The increased use of visual models to represent requirements knowledge.

So, what *hasn't* changed? Two factors contribute to keeping this topic important and relevant. First, many undergraduate curricula in software engineering and computer science continue to underemphasize the importance of requirements engineering (which encompasses both requirements development and requirements management). And second, those of us in the software domain tend to be enamored with technical and process solutions to our challenges. We sometimes fail to appreciate that requirements elicitation—and much of software and systems project work in general—is primarily a human interaction challenge. No magical new techniques have come along to automate that, although various tools are available to help geographically separated people collaborate effectively.

We believe that the practices presented in the second edition for developing and managing requirements are still valid and applicable to a wide range of software projects. The creative business analyst, product manager, or product owner will thoughtfully adapt and scale the practices to best meet the needs of a particular situation. Newly added to this third edition are a chapter on handling requirements for agile projects and sections in numerous other chapters that describe how to apply and adapt the practices in those chapters to the agile development environment.

Software development involves at least as much communication as it does computing, yet both educational curricula and project activities often emphasize the computing over the communication aspect. This book offers dozens of tools to facilitate that communication and to help software practitioners, managers, marketers, and customers apply effective requirements engineering methods. The techniques presented here constitute a tool kit of mainstream "good practices," not exotic new techniques or an elaborate methodology that purports to solve all of your requirements problems. Numerous anecdotes and sidebars present stories—all true—that illustrate typical requirements-related experiences; you have likely had similar experiences. Look for the "true stories" icon, like the one to the left, next to real examples drawn from many project experiences.



Since the first edition of this book appeared in 1999, we have each worked on numerous projects and taught hundreds of classes on software requirements to people from companies and government agencies of all sizes and types. We've learned that these practices are useful on virtually any project: small projects and large, new development and enhancements, with local and distributed teams, and using traditional and agile development methods. The techniques apply to hardware and systems engineering projects, too, not just software projects. As with any other technical practice, you'll need to use good judgment and experience to learn how to make the methods work best for you. Think of these practices as tools to help ensure that you have effective conversations with the right people on your projects.

Benefits this book provides

Of all the software process improvements you could undertake, improved requirements practices are among the most beneficial. We describe practical, proven techniques that can help you to:

 Write high-quality requirements from the outset of a project, thereby minimizing rework and maximizing productivity.

- Deliver high-quality information systems and commercial products that achieve their business objectives.
- Manage scope creep and requirements changes to stay both on target and under control.
- Achieve higher customer satisfaction.
- Reduce maintenance, enhancement, and support costs.

Our objective is to help you improve the processes you use for eliciting and analyzing requirements, writing and validating requirements specifications, and managing the requirements throughout the software product development cycle. The techniques we describe are pragmatic and realistic. Both of us have used these very techniques many times, and we always get good results when we do.

Who should read this book

Anyone involved with defining or understanding the requirements for any system that contains software will find useful information here. The primary audience consists of individuals who serve as business analysts or requirements engineers on a development project, be they full-time specialists or other team members who sometimes fill the analyst role. A second audience includes the architects, designers, developers, testers, and other technical team members who must understand and satisfy user expectations and participate in the creation and review of effective requirements. Marketers and product managers who are charged with specifying the features and attributes that will make a product a commercial success will find these practices valuable. Project managers will learn how to plan and track the project's requirements activities and deal with requirements changes. Yet another audience is made up of stakeholders who participate in defining a product that meets their business, functional, and quality needs. This book will help end users, customers who procure or contract for software products, and numerous other stakeholders understand the importance of the requirements process and their roles in it.

Looking ahead

This book is organized into five parts. Part I, "Software requirements: What, why, and who," begins with some definitions. If you're on the technical side of the house, please share Chapter 2, on the customer-development partnership, with your key customers. Chapter 3 summarizes several dozen "good practices" for requirements development

and management, as well as an overall process framework for requirements development. The role of the business analyst (a role that also goes by many other names) is the subject of Chapter 4.

Part II, "Requirements development," begins with techniques for defining the project's business requirements. Other chapters in Part II address how to find appropriate customer representatives, elicit requirements from them, and document user requirements, business rules, functional requirements, data requirements, and nonfunctional requirements. Chapter 12 describes numerous visual models that represent the requirements from various perspectives to supplement natural-language text, and Chapter 15 addresses the use of prototypes to reduce risk. Other chapters in Part II present ways to prioritize, validate, and reuse requirements. Part II concludes by describing how requirements affect other aspects of project work.

New to this edition, Part III contains chapters that recommend the most effective requirements approaches for various specific classes of projects: agile projects developing products of any type, enhancement and replacement projects, projects that incorporate packaged solutions, outsourced projects, business process automation projects, business analytics projects, and embedded and other real-time systems.

The principles and practices of requirements management are the subject of Part IV, with emphasis on techniques for dealing with changing requirements. Chapter 29 describes how requirements tracing connects individual requirements both to their origins and to downstream development deliverables. Part IV concludes with a description of commercial tools that can enhance the way your teams conduct both requirements development and requirements management.

The final section of this book, Part V, "Implementing requirements engineering," helps you move from concepts to practice. Chapter 31 will help you incorporate new requirements techniques into your group's development process. Common requirements-related project risks are described in Chapter 32. The self-assessment in Appendix A can help you select areas that are ripe for improvement. Two other appendices present a requirements troubleshooting guide and several sample requirements documents so you can see how the pieces all fit together.

Case studies

To illustrate the methods described in this book, we have provided examples from several case studies based on actual projects, particularly a medium-sized information system called the Chemical Tracking System. Don't worry—you don't need to know anything about chemistry to understand this project. Sample discussions among

participants from the case studies are sprinkled throughout the book. No matter what kind of software your organization builds, you'll be able to relate to these dialogs.

From principles to practice

It's difficult to muster the energy needed for overcoming obstacles to change and putting new knowledge into action. As an aid for your journey to improved requirements, most chapters end with several "next steps," actions you can take to begin applying the contents of that chapter immediately. Various chapters offer suggested templates for requirements documents, a review checklist, a requirements prioritization spreadsheet, a change control process, and many other process assets. These items are available for downloading at the companion content website for this book:

http://aka.ms/SoftwareReq3E/files

Use them to jump-start your application of these techniques. Start with small improvements, but start today.

Some people will be reluctant to try new requirements techniques. Use this book to educate your peers, your customers, and your managers. Remind them of requirements-related problems encountered on previous projects, and discuss the potential benefits of trying some new approaches.

You don't need to launch a new development project to begin applying better requirements practices. Chapter 21 discusses ways to apply many of the techniques to enhancement and replacement projects. Implementing requirements practices incrementally is a low-risk process improvement approach that will prepare you for the next major project.

The goal of requirements development is to accumulate a set of requirements that are *good enough* to allow your team to proceed with design and construction of the next portion of the product at an acceptable level of risk. You need to devote enough attention to requirements to minimize the risks of rework, unacceptable products, and blown schedules. This book gives you the tools to get the right people to collaborate on developing the right requirements for the right product.

Errata & book support

We've made every effort to ensure the accuracy of this book and its companion content. Any errors that have been reported since this book was published are listed on our Microsoft Press site at:

http://aka.ms/SoftwareReq3E/errata

If you find an error that is not already listed, you can report it to us through the same page.

If you need additional support, email Microsoft Press Book Support at *mspinput@microsoft.com*.

Please note that product support for Microsoft software is not offered through the addresses above

We want to hear from you

At Microsoft Press, your satisfaction is our top priority, and your feedback our most valuable asset. Please tell us what you think of this book at:

http://aka.ms/tellpress

The survey is short, and we read every one of your comments and ideas. Thanks in advance for your input!

Stay in touch

Let's keep the conversation going! We're on Twitter: http://twitter.com/MicrosoftPress.

Acknowledgments

Writing a book like this is a team effort that goes far beyond the contributions from the two authors. A number of people took the time to review the full manuscript and offer countless suggestions for improvement; they have our deep gratitude. We especially appreciate the invaluable comments from Jim Brosseau, Joan Davis, Gary K. Evans, Joyce Grapes, Tina Heidenreich, Kelly Morrison Smith, and Dr. Joyce Statz. Additional review input was received from Kevin Brennan, Steven Davis, Anne Hartley, Emily Iem, Matt Leach, Jeannine McConnell, Yaaqub Mohamed, and John Parker. Certain individuals reviewed specific chapters or sections in their areas of expertise, often providing highly detailed comments. We thank Tanya Charbury, Mike Cohn, Dr. Alex Dean, Ellen Gottesdiener, Shane Hastie, James Hulgan, Dr. Phil Koopman, Mark Kulak, Shirley Sartin, Rob Siciliano, and Betsy Stockdale. We especially thank Roxanne Miller and Stephen Withall for their deep insights and generous participation.

We discussed aspects of the book's topics with many people, learning from their personal experiences and from resource materials they passed along to us. We appreciate such contributions from Jim Brosseau, Nanette Brown, Nigel Budd, Katherine Busey, Tanya Charbury, Jennifer Doyle, Gary Evans, Scott Francis, Sarah Gates, Dr. David Gelperin, Mark Kerin, Norm Kerth, Dr. Scott Meyers, John Parker, Kathy Reynolds, Bill Trosky, Dr. Ricardo Valerdi, and Dr. Ian Watson. We also thank the many people who let us share their anecdotes in our "true stories."

Numerous staff members at Seilevel contributed to the book. They reviewed specific sections, participated in quick opinion and experience surveys, shared blog material they had written, edited final chapters, drew figures, and helped us with operational issues of various sorts. We thank Ajay Badri, Jason Benfield, Anthony Chen, Kell Condon, Amber Davis, Jeremy Gorr, Joyce Grapes, John Jertson, Melanie Norrell, David Reinhardt, Betsy Stockdale, and Christine Wollmuth. Their work made ours easier. The editorial input from Candase Hokanson is greatly appreciated.

Thanks go to many people at Microsoft Press, including acquisitions editor Devon Musgrave, project editor Carol Dillingham, project editor Christian Holdener of S4Carlisle Publishing Services, copy editor Kathy Krause, proofreader Nicole Schlutt, indexer Maureen Johnson, compositor Sambasivam Sangaran, and production artists Balaganesan M., Srinivasan R., and Ganeshbabu G. Karl especially values his long-term relationship, and friendship, with Devon Musgrave and Ben Ryan.

The comments and questions from thousands of students in our requirements training classes over the years have been most helpful in stimulating our thinking about

requirements issues. Our consulting experiences and the thought-provoking questions we receive from readers have kept us in touch with what practitioners struggle with on a daily basis and helped us think through some of these difficult topics. Please share your own experiences with us at *karl@processimpact.com* or *joy.beatty@seilevel.com*.

As always, Karl would like to thank his wife, Chris Zambito. And as always, she was patient and good-humored throughout the process. Karl also thanks Joy for prompting him into working on this project and for her terrific contributions. Working with her was a lot of fun, and she added a great deal of value to the book. It was great to have someone to bounce ideas off, to help make difficult decisions, and to chew hard on draft chapters before we inflicted them on the reviewers.

Joy is particularly grateful to her husband, Tony Hamilton, for supporting her writing dreams so soon again; to her daughter, Skye, for making it easy to keep her daily priorities balanced; and to Sean and Estelle for being the center of her family fun times. Joy wants to extend a special thanks to all of the Seilevel employees who collaborate to push the software requirements field forward. She particularly wants to thank two colleagues and friends: Anthony Chen, whose support for her writing this book was paramount; and Rob Sparks, for his continued encouragement in such endeavors. Finally, Joy owes a great deal of gratitude to Karl for allowing her to join him in this co-authorship, teaching her something new every day, and being an absolute joy to work with!

Finding the voice of the user

Jeremy walked into the office of Ruth Gilbert, the director of the Drug Discovery Division at Contoso Pharmaceuticals. Ruth had asked the information technology team that supported Contoso's research organization to build a new application to help the research chemists accelerate their exploration for new drugs. Jeremy was assigned as the business analyst for the project. After introducing himself and discussing the project in broad terms, Jeremy said to Ruth, "I'd like to talk with some of your chemists to understand their requirements for the system. Who might be some good people to start with?"

Ruth replied, "I did that same job for five years before I became the division director three years ago. You don't really need to talk to any of my people; I can tell you everything you need to know about this project."

Jeremy was concerned. Scientific knowledge and technologies change quickly, so he wasn't sure if Ruth could adequately represent the current and future needs for users of this complex application. Perhaps there were some internal politics going on that weren't apparent and there was a good reason for Ruth to create a buffer between Jeremy and the actual users. After some discussion, though, it became clear that Ruth didn't want any of her people involved directly with the project.

"Okay," Jeremy agreed reluctantly. "Maybe I can start by doing some document analysis and bring questions I have to you. Can we set up a series of interviews for the next couple of weeks so I can understand the kinds of things you expect your scientists to be able to do with this new system?"

"Sorry, I'm swamped right now," Ruth told him. "I can give you a couple of hours in about three weeks to clarify things you're unsure about. Just go ahead and start writing the requirements. When we meet, then you can ask me any questions you still have. I hope that will let you get the ball rolling on this project."

If you share our conviction that customer involvement is a critical factor in delivering excellent software, you will ensure that the business analyst (BA) and project manager for your project will work hard to engage appropriate customer representatives from the outset. Success in software requirements, and hence in software development, depends on getting the voice of the user close to the ear of the developer. To find the voice of the user, take the following steps:

- Identify the different classes of users for your product.
- Select and work with individuals who represent each user class and other stakeholder groups.
- Agree on who the requirements decision makers are for your project.

101

Customer involvement is the best way to avoid the expectation gap described in Chapter 2, "Requirements from the customer's perspective," a mismatch between the product that customers expect to receive and what developers build. It's not enough simply to ask a few customers or their manager what they want once or twice and then start coding. If developers build exactly what customers initially request, they'll probably have to build it again because customers often don't know what they really need. In addition, the BAs might not be talking to the right people or asking the right questions.

The features that users present as their "wants" don't necessarily equate to the functionality they need to perform their tasks with the new product. To gain a more accurate view of user needs, the business analyst must collect a wide range of user input, analyze and clarify it, and specify just what needs to be built to let users do their jobs. The BA has the lead responsibility for recording the new system's necessary capabilities and properties and for communicating that information to other stakeholders. This is an iterative process that takes time. If you don't invest the time to achieve this shared understanding—this common vision of the intended product—the certain outcomes are rework, missed deadlines, cost overruns, and customer dissatisfaction.

User classes

People often talk about "the user" for a software system as though all users belong to a monolithic group with similar characteristics and needs. In reality, most products of any size appeal to a diversity of users with different expectations and goals. Rather than thinking of "the user" in singular, spend some time identifying the multiple user classes and their roles and privileges for your product.

Classifying users

Chapter 2 described many of the types of stakeholders that a project might have. As shown in Figure 6-1, a user class is a subset of the product's users, which is a subset of the product's customers, which is a subset of its stakeholders. An individual can belong to multiple user classes. For example, an application's administrator might also interact with it as an ordinary user at times. A product's users might differ—among other ways—in the following respects, and you can group users into a number of distinct user classes based on these sorts of differences:

- Their access privilege or security levels (such as ordinary user, guest user, administrator)
- The tasks they perform during their business operations
- The features they use
- The frequency with which they use the product
- Their application domain experience and computer systems expertise
- The platforms they will be using (desktop PCs, laptop PCs, tablets, smartphones, specialized devices)

- Their native language
- Whether they will interact with the system directly or indirectly

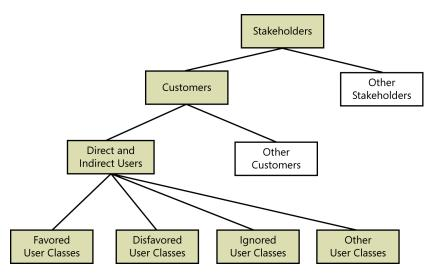


FIGURE 6-1 A hierarchy of stakeholders, customers, users, and user classes.



It's tempting to group users into classes based on their geographical location or the kind of company they work in. One company that creates software used in the banking industry initially considered distinguishing users based on whether they worked in a large commercial bank, a small commercial bank, a savings and loan institution, or a credit union. These distinctions really represent different market segments, though, not different user classes.

A better way to identify user classes is to think about the tasks that various users will perform with the system. All of those types of financial institutions will have tellers, employees who process loan applications, business bankers, and so forth. The individuals who perform such activities—whether they are job titles or simply roles—will have similar functional needs for the system across all of the financial institutions. Tellers all have to do more or less the same things, business bankers do more or less the same things, and so on. More logical user class names for a banking system therefore might include teller, loan officer, business banker, and branch manager. You might discover additional user classes by thinking of possible use cases, user stories, and process flows and who might perform them.

Certain user classes could be more important than others for a specific project. Favored user classes are those whose satisfaction is most closely aligned with achieving the project's business objectives. When resolving conflicts between requirements from different user classes or making priority decisions, favored user classes receive preferential treatment. This doesn't mean that the customers who are paying for the system (who might not be users at all) or those who have the most political clout should necessarily be favored. It's a matter of alignment with the business objectives.

Disfavored user classes are groups who aren't supposed to use the product for legal, security, or safety reasons (Gause and Lawrence 1999). You might build in features to deliberately make it hard for disfavored users to do things they aren't supposed to do. Examples include access security

mechanisms, user privilege levels, antimalware features (for non-human users), and usage logging. Locking a user's account after four unsuccessful login attempts protects against access by the disfavored user class of "user impersonators," albeit at the risk of inconveniencing forgetful legitimate users. If my bank doesn't recognize the computer I'm using, it sends me an email message with a one-time access code I have to enter before I can log on. This feature was implemented because of the disfavored user class of "people who might have stolen my banking information."

You might elect to ignore still other user classes. Yes, they will use the product, but you don't specifically build it to suit them. If there are any other groups of users that are neither favored, disfavored, nor ignored, they are of equal importance in defining the product's requirements.

Each user class will have its own set of requirements for the tasks that members of the class must perform. There could be some overlap between the needs of different user classes. Tellers, business bankers, and loan officers all might have to check a bank customer's account balance, for instance. Different user classes also could have different quality expectations, such as usability, that will drive user interface design choices. New or occasional users are concerned with how easy the system is to learn. Such users like menus, graphical user interfaces, uncluttered screen displays, wizards, and help screens. As users gain experience with the system, they become more interested in efficiency. They now value keyboard shortcuts, customization options, toolbars, and scripting facilities.

Trap Don't overlook indirect user classes. They won't use your application themselves, instead accessing its data or services through other applications or through reports. Your customer once removed is still your customer.

User classes need not be human beings. They could be software agents performing a service on behalf of a human user, such as bots. Software agents can scan networks for information about goods and services, assemble custom news feeds, process your incoming email, monitor physical systems and networks for problems or intrusions, or perform data mining. Internet agents that probe websites for vulnerabilities or to generate spam are a type of disfavored non-human user class. If you identify these sorts of disfavored user classes, you might specify certain requirements not to meet their needs but rather to thwart them. For instance, website tools such as CAPTCHA that validate whether a user is a human being attempt to block such disruptive access by "users" you want to keep out.

Remember, users are a subset of customers, which are a subset of stakeholders. You'll need to consider a much broader range of potential sources of requirements than just direct and indirect user classes. For instance, even though the development team members aren't end users of the system they're building, you need their input on internal quality attributes such as efficiency, modifiability, portability, and reusability, as described in Chapter 14, "Beyond functionality." One company found that every installation of their product was an expensive nightmare until they introduced an "installer" user class so they could focus on requirements such as the development of a customization architecture for their product. Look well beyond the obvious end users when you're trying to identify stakeholders whose requirements input is necessary.



Identifying your user classes

Identify and characterize the different user classes for your product early in the project so you can elicit requirements from representatives of each important class. A useful technique for this is a collaboration pattern developed by Ellen Gottesdiener called "expand then contract" (Gottesdiener 2002). Start by asking the project sponsor who he expects to use the system. Then brainstorm as many user classes as you can think of. Don't get nervous if there are dozens at this stage; you'll condense and categorize them later. It's important not to overlook a user class, which can lead to problems later when someone complains that the delivered solution doesn't meet her needs. Next, look for groups with similar needs that you can either combine or treat as a major user class with several subclasses. Try to pare the list down to about 15 or fewer distinct user classes.



One company that developed a specialized product for about 65 corporate customers initially regarded each company as a distinct user with unique needs. Grouping their customers into just six user classes greatly simplified their requirements challenges. Donald Gause and Gerald Weinberg (1989) offer much advice about casting a wide net to identify potential users, pruning the user list, and seeking specific users to participate in the project.

Various analysis models can help you identify user classes. The external entities shown outside your system on a context diagram (see Chapter 5, "Establishing the business requirements") are candidates for user classes. A corporate organization chart can also help you discover potential users and other stakeholders (Beatty and Chen 2012). Figure 6-2 illustrates a portion of the organization chart for Contoso Pharmaceuticals. Nearly all of the potential users for the system are likely to be found somewhere in this chart. While performing stakeholder and user analysis, study the organization chart to look for:

- Departments that participate in the business process.
- Departments that are affected by the business process.
- Departments or role names in which either direct or indirect users might be found.
- User classes that span multiple departments.
- Departments that might have an interface to external stakeholders outside the company.

Organization chart analysis reduces the likelihood that you will overlook an important class of users within that organization. It shows you where to seek potential representatives for specific user classes, as well as helping determine who the key requirements decision makers might be. You might find multiple user classes with diverse needs within a single department. Conversely, recognizing the same user class in multiple departments can simplify requirements elicitation. Studying the organization chart helps you judge how many user representatives you'll need to work with to feel confident that you thoroughly understand the broad user community's needs. Also try to understand what type of information the users from each department might supply based on their role in the organization and their department's perspective on the project.

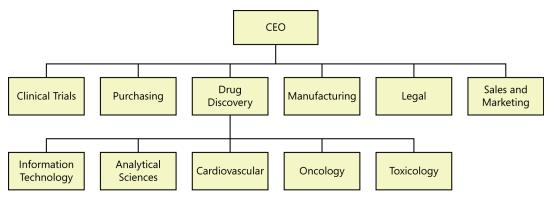


FIGURE 6-2 A portion of the organization chart for Contoso Pharmaceuticals.

Document the user classes and their characteristics, responsibilities, and physical locations in the software requirements specification (SRS) or in a requirements plan for your project. Check that information against any information you might already have about stakeholder profiles in the vision and scope document to avoid conflicts and duplication. Include all pertinent information you have about each user class, such as its relative or absolute size and which classes are favored. This will help the team prioritize change requests and conduct impact assessments later on. Estimates of the volume and type of system transactions help the testers develop a usage profile for the system so that they can plan their verification activities. The project manager and business analyst of the Chemical Tracking System discussed in earlier chapters identified the user classes and characteristics shown in Table 6-1.

TABLE 6-1 User classes for the Chemical Tracking System

Name	Number	Description
Chemists (favored)	Approximately 1,000 located in 6 buildings	Chemists will request chemicals from vendors and from the chemical stockroom. Each chemist will use the system several times per day, mainly for requesting chemicals and tracking chemical containers into and out of the laboratory. The chemists need to search vendor catalogs for specific chemical structures imported from the tools they use for drawing structures.
Buyers	5	Buyers in the purchasing department process chemical requests. They place and track orders with external vendors. They know little about chemistry and need simple query facilities to search vendor catalogs. Buyers will not use the system's container-tracking features. Each buyer will use the system an average of 25 times per day.
Chemical stockroom staff	6 technicians, 1 supervisor	The chemical stockroom staff manages an inventory of more than 500,000 chemical containers. They will supply containers from three stockrooms, request new chemicals from vendors, and track the movement of all containers into and out of the stockrooms. They are the only users of the inventory-reporting feature. Because of their high transaction volume, features that are used only by the chemical stockroom staff must be automated and efficient.
Health and Safety Department staff (favored)	1 manager	The Health and Safety Department staff will use the system only to generate predefined quarterly reports that comply with federal and state chemical usage and disposal reporting regulations. The Health and Safety Department manager will request changes in the reports periodically as government regulations change. These report changes are of the highest priority, and implementation will be time critical.

Consider building a catalog of user classes that recur across multiple applications. Defining user classes at the enterprise level lets you reuse those user class descriptions in future projects. The next system you build might serve the needs of some new user classes, but it probably will also be used by user classes from your earlier systems. If you do include the user-class descriptions in the project's SRS, you can incorporate entries from the reusable user-class catalog by reference and just write descriptions of any new groups that are specific to that application.

User personas

To help bring your user classes to life, consider creating a *persona* for each one, a description of a representative member of the user class (Cooper 2004; Leffingwell 2011). A persona is a description of a hypothetical, generic person who serves as a stand-in for a group of users having similar characteristics and needs. You can use personas to help you understand the requirements and to design the user experience to best meet the needs of specific user communities.

A persona can serve as a placeholder when the BA doesn't have an actual user representative at hand. Rather than having progress come to a halt, the BA can envision a persona performing a particular task or try to assess what the persona's preferences would be, thereby drafting a requirements starting point to be confirmed when an actual user is available. Persona details for a commercial customer include social and demographic characteristics and behaviors, preferences, annoyances, and similar information. Make sure the personas you create truly are representative of their user class, based on market, demographic, and ethnographic research.

Here's an example of a persona for one user class on the Chemical Tracking System:

Fred, 41, has been a chemist at Contoso Pharmaceuticals since he received his Ph.D. 14 years ago. He doesn't have much patience with computers. Fred usually works on two projects at a time in related chemical areas. His lab contains approximately 300 bottles of chemicals and gas cylinders. On an average day, he'll need four new chemicals from the stockroom. Two of these will be commercial chemicals in stock, one will need to be ordered, and one will come from the supply of proprietary Contoso chemical samples. On occasion, Fred will need a hazardous chemical that requires special training for safe handling. When he buys a chemical for the first time, Fred wants the material safety data sheet emailed to him automatically. Each year, Fred will synthesize about 20 new proprietary chemicals to go into the stockroom. Fred wants a report of his chemical usage for the previous month to be generated automatically and sent to him by email so that he can monitor his chemical exposure.

As the business analyst explores the chemists' requirements, he can think about Fred as the archetype of this user class and ask himself, "What would Fred need to do?" Working with a persona makes the requirements thought process more tangible than if you simply contemplate what a whole faceless group of people might want. Some people choose a random human face of the appropriate gender to make a persona seem even more real.



Dean Leffingwell (2011) suggests that you design the system to make it easy for the individual described in your persona to use the application. That is, you focus on meeting that one (imaginary) person's needs. Provided you've created a persona that accurately represents the user class, this should help you do a good job of satisfying the needs and expectations of the whole class. As one colleague related, "On a project for servicing coin-operated vending machines, I introduced Dolly the Serviceperson and Ralph the Warehouse Supervisor. We wrote scenarios for them and they became part of the project team—virtually."

Connecting with user representatives

Every kind of project—corporate information systems, commercial applications, embedded systems, websites, contracted software—needs suitable representatives to provide the voice of the user. These users should be involved throughout the development life cycle, not just in an isolated requirements phase at the beginning of the project. Each user class needs someone to speak for it.

It's easiest to gain access to actual users when you're developing applications for deployment within your own company. If you're developing commercial software, you might engage people from your beta-testing or early-release sites to provide requirements input much earlier in the development process. (See the "External product champions" section later in this chapter). Consider setting up focus groups of current users of your products or your competitors' products. Instead of just guessing at what your users might want, ask some of them.



One company asked a focus group to perform certain tasks with various digital cameras and computers. The results indicated that the company's camera software took too long to perform the most common operation because of a design decision that was made to accommodate less likely scenarios as well. The company changed their next camera to reduce customer complaints about speed.

Be sure that the focus group represents the kinds of users whose needs should drive your product development. Include both expert and less experienced customers. If your focus group represents only early adopters or blue-sky thinkers, you might end up with many sophisticated and technically difficult requirements that few customers find useful.

Figure 6-3 illustrates some typical communication pathways that connect the voice of the user to the ear of the developer. One study indicated that employing more kinds of communication links and more direct links between developers and users led to more successful projects (Keil and Carmel 1995). The most direct communication occurs when developers can talk to appropriate users themselves, which means that the developer is also performing the business analyst role. This can work on very small projects, provided the developer involved has the appropriate BA skills, but it doesn't scale up to large projects with thousands of potential users and dozens of developers.

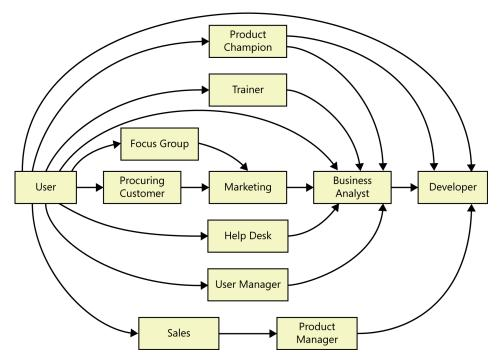


FIGURE 6-3 Some possible communication pathways between the user and the developer.

As in the children's game "Telephone," intervening layers between the user and the developer increase the chance of miscommunication and delay transmission. Some of these intervening layers add value, though, as when a skilled BA works with users or other participants to collect, evaluate, refine, and organize their input. Recognize the risks that you assume by using marketing staff, product managers, subject matter experts, or others as surrogates for the actual voice of the user. Despite the obstacles to—and the cost of—optimizing user representation, your product and your customers will suffer if you don't talk to the people who can provide the best information.

The product champion



Many years ago I worked in a small software development group that supported the scientific research activities at a major corporation. Each of our projects included a few key members of our user community to provide the requirements. We called these people *product champions* (Wiegers 1996). The product champion approach provides an effective way to structure that all-important customer-development collaborative partnership discussed in Chapter 2.

Each product champion serves as the primary interface between members of a single user class and the project's business analyst. Ideally, the champions will be actual users, not surrogates such as funding sponsors, marketing staff, user managers, or software developers imagining themselves to be users. Product champions gather requirements from other members of the user classes they represent and reconcile inconsistencies. Requirements development is thus a shared responsibility of the BA and selected users, although the BA should actually write the requirements documents. It's hard enough to write good requirements if you do it for a living; it is not realistic to expect users who have never written requirements before to do a good job.

The best product champions have a clear vision of the new system. They're enthusiastic because they see how it will benefit them and their peers. Champions should be effective communicators who are respected by their colleagues. They need a thorough understanding of the application domain and the solution's operating environment. Great product champions are in demand for other assignments, so you'll have to build a persuasive case for why particular individuals are critical to project success. For example, product champions can lead adoption of the application by the user community, which might be a success metric that managers will appreciate. We have found that good product champions made a huge difference in our projects, so we offer them public reward and recognition for their contributions.



Our software development teams enjoyed an additional benefit from the product champion approach. On several projects, we had excellent champions who spoke out on our behalf with their colleagues when the customers wondered why the software wasn't done yet. "Don't worry about it," the champions told their peers and their managers. "I understand and agree with the software team's approach to software engineering. The time we're spending on requirements will help us get the system we really need and will save time in the long run." Such collaboration helps break down the tension that can arise between customers and development teams.

The product champion approach works best if each champion is fully empowered to make binding decisions on behalf of the user class he represents. If a champion's decisions are routinely overruled by others, his time and goodwill are being wasted. However, the champions must remember that they are not the sole customers. Problems arise when the individual filling this critical liaison role doesn't adequately communicate with his peers and presents only his own wishes and ideas.

External product champions

When developing commercial software, it can be difficult to find product champions from outside your company. Companies that develop commercial products sometimes rely on internal subject matter experts or outside consultants to serve as surrogates for actual users, who might be unknown or difficult to engage. If you have a close working relationship with some major corporate customers, they might welcome the opportunity to participate in requirements elicitation. You might give external product champions economic incentives for their participation. Consider offering them discounts on the product or paying for the time they spend working with you on requirements. You still face the challenge of how to avoid hearing only the champions' requirements and overlooking the needs of other stakeholders. If you have a diverse customer base, first identify core requirements that are common to all customers. Then define additional requirements that are specific to individual corporate customers, market segments, or user classes.



Another alternative is to hire a suitable product champion who has the right background. One company that developed a retail point-of-sale and back-office system for a particular industry hired three store managers to serve as full-time product champions. As another example, my longtime family doctor, Art, left his medical practice to become the voice-of-the-physician at a medical software company. Art's new employer believed that it was worth the expense to hire a doctor to help the company build software that other doctors would accept. A third company hired several former employees from one of their major customers. These people provided valuable domain expertise as well as insight into the politics of the customer organization. To illustrate an alternative engagement model, one company had several corporate customers that used their invoicing systems extensively. Rather than bringing in product champions from the customers, the developing company sent BAs to the customer sites. Customers willingly dedicated some of their staff time to helping the BAs get the right requirements for the new invoicing system.

Anytime the product champion is a former or simulated user, watch out for disconnects between the champion's perceptions and the current needs of real users. Some domains change rapidly, whereas others are more stable. Regardless, if people aren't operating in the role anymore, they simply might have forgotten the intricacies of the daily job. The essential question is whether the product champion, no matter what her background or current job, can accurately represent the needs of today's real users.

Product champion expectations

To help the product champions succeed, document what you expect your champions to do. These written expectations can help you build a case for specific individuals to fill this critical role. Table 6-2 identifies some activities that product champions might perform (Wiegers 1996). Not every champion will do all of these; use this table as a starting point to negotiate each champion's responsibilities.

TABLE 6-2 Possible product champion activities

Category	Activities
Planning	 Refine the scope and limitations of the product. Identify other systems with which to interact. Evaluate the impact of the new system on business operations. Define a transition path from current applications or manual operations. Identify relevant standards and certification requirements.
Requirements	 Collect input on requirements from other users. Develop usage scenarios, use cases, and user stories. Resolve conflicts between proposed requirements within the user class. Define implementation priorities. Provide input regarding performance and other quality requirements. Evaluate prototypes. Work with other decision makers to resolve conflicts among requirements from different stakeholders. Provide specialized algorithms.

Category	Activities
Validation and verification	 Review requirements specifications. Define acceptance criteria. Develop user acceptance tests from usage scenarios. Provide test data sets from the business. Perform beta testing or user acceptance testing.
User aids	 Write portions of user documentation and help text. Contribute to training materials or tutorials. Demonstrate the system to peers.
Change management	 Evaluate and prioritize defect corrections and enhancement requests. Dynamically adjust the scope of future releases or iterations. Evaluate the impact of proposed changes on users and business processes. Participate in making change decisions.

Multiple product champions

One person can rarely describe the needs for all users of an application. The Chemical Tracking System had four major user classes, so it needed four product champions selected from the internal user community at Contoso Pharmaceuticals. Figure 6-4 illustrates how the project manager set up a team of BAs and product champions to elicit the right requirements from the right sources. These champions were not assigned full time, but each one spent several hours per week working on the project. Three BAs worked with the four product champions to elicit, analyze, and document their requirements. (One BA worked with two product champions because the Buyer and the Health and Safety Department user classes were small and had few requirements.) One of the BAs assembled all the input into a unified SRS.

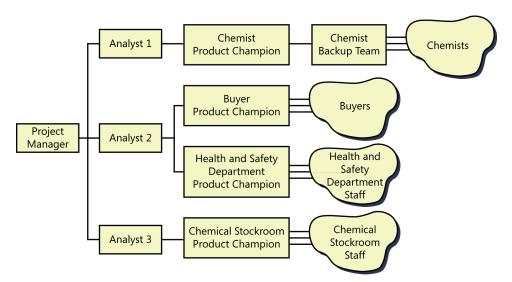


FIGURE 6-4 Product champion model for the Chemical Tracking System.

We didn't expect a single person to provide all the diverse requirements for the hundreds of chemists at Contoso. Don, the product champion for the Chemist user class, assembled a backup team of five chemists from other parts of the company. They represented subclasses within the broad Chemist user class. This hierarchical approach engaged additional users in requirements development while avoiding the expense of massive workshops or dozens of individual interviews. Don always strove for consensus. However, he willingly made the necessary decisions when agreement wasn't achieved so the project could move ahead. No backup team was necessary when the user class was small enough or cohesive enough that one individual truly could represent the group's needs.¹



The voiceless user class

A business analyst at Humongous Insurance was delighted that an influential user, Rebecca, agreed to serve as product champion for the new claims processing system. Rebecca had many ideas about the system features and user interface design. Thrilled to have the guidance of an expert, the development team happily complied with her requests. After delivery, though, they were shocked to receive many complaints about how hard the system was to use.

Rebecca was a power user. She specified usability requirements that were great for experts, but the 90 percent of users who weren't experts found the system unintuitive and difficult to learn. The BA didn't recognize that the claims processing system had at least two user classes. The large group of non–power users was disenfranchised in the requirements and user interface design processes. Humongous paid the price in an expensive redesign. The BA should have engaged at least one more product champion to represent the large class of nonexpert users.

Selling the product champion idea

Expect to encounter resistance when you propose the idea of having product champions on your projects. "The users are too busy." "Management wants to make the decisions." "They'll slow us down." "We can't afford it." "They'll run amok and scope will explode." "I don't know what I'm supposed to do as a product champion." Some users won't want to cooperate on a project that will make them change how they work or might even threaten their jobs. Managers are sometimes reluctant to delegate authority for requirements to ordinary users.

Separating business requirements from user requirements alleviates some of these discomforts. As an actual user, the product champion makes decisions at the user requirements level within the scope boundaries imposed by the business requirements. The management sponsor retains the authority to make decisions that affect the product vision, project scope, business-related priorities, schedule, or budget. Documenting and negotiating each product champion's role and responsibilities give candidate champions a comfort level about what they're being asked to do. Remind management that a product champion is a key contributor who can help the project achieve its business objectives.

¹ There's an interesting coda to this story. Years after I worked on this project, a man in a class I was teaching said he had worked at the company that Contoso Pharmaceuticals had contracted to build the Chemical Tracking System. The developers found that the requirements specification we created using this product champion model provided a solid foundation for the development work. The system was delivered successfully and was used at Contoso for many years.

If you encounter resistance, point out that insufficient user involvement is a leading cause of software project failure. Remind the protesters of problems they've experienced on previous projects that trace back to inadequate user input. Every organization has horror stories of new systems that didn't satisfy user needs or failed to meet unstated usability or performance expectations. You can't afford to rebuild or discard systems that don't measure up because no one understood the requirements. Product champions provide one way to get that all-important customer input in a timely way, not at the end of the project when customers are disappointed and developers are tired.

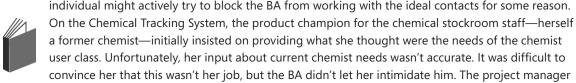
Product champion traps to avoid

The product champion model has succeeded in many environments. It works only when the product champions understand and sign up for their responsibilities, have the authority to make decisions at the user requirements level, and have time available to do the job. Watch out for the following potential problems:

- Managers override the decisions that a qualified and duly authorized product champion makes. Perhaps a manager has a wild new idea at the last minute, or thinks he knows what the users need. This behavior often results in dissatisfied users and frustrated product champions who feel that management doesn't trust them.
- A product champion who forgets that he is representing other customers and presents only his own requirements won't do a good job. He might be happy with the outcome, but others likely won't be.
- A product champion who lacks a clear vision of the new system might defer decisions to the BA. If all of the BA's ideas are fine with the champion, the champion isn't providing much help.
- A senior user might nominate a less experienced user as champion because she doesn't have time to do the job herself. This can lead to backseat driving from the senior user who still wishes to strongly influence the project's direction.

Beware of users who purport to speak for a user class to which they do not belong. Rarely, an

lined up a separate product champion for the chemists, who did a great job of collecting, evaluating,



and relaying that community's requirements.



User representation on agile projects

Frequent conversations between project team members and appropriate customers are the most effective way to resolve many requirements issues and to flesh out requirements specifics when they are needed. Written documentation, however detailed, is an incomplete substitute for these ongoing communications. A fundamental tenet of Extreme Programming, one of the early agile development methods, is the presence of a full-time, on-site customer for these discussions (Jeffries, Anderson, and Hendrickson, 2001).

Some agile development methods include a single representative of stakeholders called a *product owner* in the team to serve as the voice of the customer (Schwaber 2004; Cohn 2010; Leffingwell 2011). The product owner defines the product's vision and is responsible for developing and prioritizing the contents of the product backlog. (The *backlog* is the prioritized list of user stories—requirements—for the product and their allocation to upcoming iterations, called sprints in the agile development method called Scrum.) The product owner therefore spans all three levels of requirements: business, user, and functional. He essentially straddles the product champion and business analyst functions, representing the customer, defining product features, prioritizing them, and so forth. Ultimately, someone does have to make decisions about exactly what capabilities to deliver in the product and when. In Scrum, that's the product owner's responsibility.



The ideal state of having a single product owner isn't always practical. We know of one company that was implementing a package solution to run their insurance business. The organization was too big and complex to have one person who understood everything in enough detail to make all decisions about the implementation. Instead, the customers selected a product owner from each department to own the priorities for the functionality used by that department. The company's CIO served as the lead product owner. The CIO understood the entire product vision, so he could ensure that the departments were on track to deliver that vision. He had responsibility for decision making when there were conflicts between department-level product owners.

The premises of the on-site customer and close customer collaboration with developers that agile methods espouse certainly are sound. In fact, we feel strongly that *all* development projects warrant this emphasis on user involvement. As you have seen, though, all but the smallest projects have multiple user classes, as well as numerous additional stakeholders whose interests must be represented. In many cases it's not realistic to expect a single individual to be able to adequately understand and describe the needs of all relevant user classes, nor to make all the decisions associated with product definition. Particularly with internal corporate projects, it will generally work better to use a representative structure like the product champion model to ensure adequate user engagement.

The product owner and product champion schemes are not mutually exclusive. If the product owner is functioning in the role of a business analyst, rather than as a stakeholder representative himself, he could set up a structure with one or more product champions to see that the most appropriate sources provide input. Alternatively, the product owner could collaborate with one or more business analysts, who then work with stakeholders to understand their requirements. The product owner would then serve as the ultimate decision maker.



"On-sight" customer

I once wrote programs for a research scientist who sat about 10 feet from my desk. John could provide instantaneous answers to my questions, provide feedback on user interface designs, and clarify our informally written requirements. One day John moved to a new office, around the corner on the same floor of the same building, about 100 feet away. I perceived an immediate drop in my programming productivity because of the cycle time delay in getting John's input. I spent more time fixing problems because sometimes I went down the wrong path before I could get a course correction. There's no substitute for having the right customers continuously available to the developers both on-site and "on-sight." Beware, though, of too-frequent interruptions that make it hard for people to refocus their attention on their work. It can take up to 15 minutes to reimmerse yourself into the highly productive, focused state of mind called flow (DeMarco and Lister 1999).



An on-site customer doesn't guarantee the desired outcome. My colleague Chris, a project manager, established a development team environment with minimal physical barriers and engaged two product champions. Chris offered this report: "While the close proximity seems to work for the development team, the results with product champions have been mixed. One sat in our midst and still managed to avoid us all. The new champion does a fine job of interacting with the developers and has truly enabled the rapid development of software." There is no substitute for having the right people, in the right role, in the right place, with the right attitude.

Resolving conflicting requirements

Someone must resolve conflicting requirements from different user classes, reconcile inconsistencies, and arbitrate questions of scope that arise. The product champions or product owner can handle this in many, but likely not all, cases. Early in the project, determine who the decision makers will be for requirements issues, as discussed in Chapter 2. If it's not clear who is responsible for making these decisions or if the authorized individuals abdicate their responsibilities, the decisions will fall to the developers or analysts by default. Most of them don't have the necessary knowledge and perspective to make the best business decisions, though. Analysts sometimes defer to the loudest voice they hear or to the person highest on the food chain. Though understandable, this is not the best strategy. Decisions should be made as low in the organization's hierarchy as possible by well-informed people who are close to the issues.

Table 6-3 identifies some requirements conflicts that can arise on projects and suggests ways to handle them. The project's leaders need to determine who will decide what to do when such situations arise, who will make the call if agreement is not reached, and to whom significant issues must be escalated when necessary.

TABLE 6-3 Suggestions for resolving requirements disputes

Disagreement between	How to resolve
Individual users	Product champion or product owner decides
User classes	Favored user class gets preference
Market segments	Segment with greatest impact on business success gets preference
Corporate customers	Business objectives dictate direction
Users and user managers	Product owner or product champion for the user class decides
Development and customers	Customers get preference, but in alignment with business objectives
Development and marketing	Marketing gets preference

Trap Don't justify doing whatever any customer demands because "The customer is always right." We all know the customer is *not* always right (Wiegers 2011). Sometimes, a customer is unreasonable, uninformed, or in a bad mood. The customer always has a point, though, and the software team must understand and respect that point.

These negotiations don't always turn out the way the analyst might hope. Certain customers might reject all attempts to consider reasonable alternatives and other points of view. We've seen cases where marketing never said no to a customer request, no matter how infeasible or expensive. The team needs to decide who will be making decisions on the project's requirements before they confront these types of issues. Otherwise, indecision and the revisiting of previous decisions can stall the project in endless wrangling. If you're a BA caught in this dilemma, rely on your organizational structure and processes to work through the disagreements. But, as we've cautioned before, there aren't any easy solutions if you're working with truly unreasonable people.



Next steps

- Relate Figure 6-3 to the way you hear the voice of the user in your own environment. Do you encounter any problems with your current communication links? Identify the shortest and most effective communication paths that you can use to elicit user requirements in the future.
- Identify the different user classes for your project. Which ones are favored? Which, if any, are disfavored? Who would make a good product champion for each important user class? Even if the project is already underway, the team likely would benefit from having product champions involved.
- Starting with Table 6-2, define the activities you would like your product champions to perform. Negotiate the specific contributions with each candidate product champion and his or her manager.
- Determine who the decision makers are for requirements issues on your project. How well does your current decision-making approach work? Where does it break down? Are the right people making decisions? If not, who should be doing it? Suggest processes that the decision makers should use for reaching agreement on requirements issues.

Enhancement and replacement projects

Most of this book describes requirements development as though you are beginning a new software or system development project, sometimes called a *green-field project*. However, many organizations devote much of their effort to enhancing or replacing existing information systems or building new releases of established commercial products. Most of the practices described in this book are appropriate for enhancement and replacement projects. This chapter provides specific suggestions as to which practices are most relevant and how to use them.

An *enhancement project* is one in which new capabilities are added to an existing system. Enhancement projects might also involve correcting defects, adding new reports, and modifying functionality to comply with revised business rules or needs.

A replacement (or reengineering) project replaces an existing application with a new custom-built system, a commercial off-the-shelf (COTS) system, or a hybrid of those. Replacement projects are most commonly implemented to improve performance, cut costs (such as maintenance costs or license fees), take advantage of modern technologies, or meet regulatory requirements. If your replacement project will involve a COTS solution, the guidance presented in Chapter 22, "Packaged solution projects," will also be helpful.

Replacement and enhancement projects face some particular requirements issues. The original developers who held all the critical information in their heads might be long gone. It's tempting to claim that a small enhancement doesn't warrant writing any requirements. Developers might believe that they don't need detailed requirements if they are replacing an existing system's functionality. The approaches described in this chapter can help you to deal with the challenges of enhancing or replacing an existing system to improve its ability to meet the organization's current business needs.



The case of the missing spec

The requirements specification for the next release of a mature system often says, essentially, "The new system should do everything the old system does, except add these new features and fix those bugs." A business analyst once received just such a specification for version 5 of a major product. To find out exactly what the current release did, she looked at the SRS for version 4. Unfortunately, it also said, in essence, "Version 4 should do everything that version 3 does, except add these new features and fix those bugs." She followed the trail back, but every

393

SRS described just the differences that the new version should exhibit compared to the previous version. Nowhere was there a description of the original system. Consequently, everyone had a different understanding of the current system's capabilities. If you're in this situation, document the requirements for your project more thoroughly so that all the stakeholders—both present and future—understand what the system does.

Expected challenges

The presence of an existing system leads to common challenges that both enhancement and replacement projects will face, including the following:

- The changes made could degrade the performance to which users are accustomed.
- Little or no requirements documentation might be available for the existing system.
- Users who are familiar with how the system works today might not like the changes they are about to encounter.
- You might unknowingly break or omit functionality that is vital to some stakeholder group.
- Stakeholders might take this opportunity to request new functionality that seems like a good idea but isn't really needed to meet the business objectives.

Even if there is existing documentation, it might not prove useful. For enhancement projects, the documentation might not be up to date. If the documentation doesn't match the existing application's reality, it is of limited use. For replacement systems, you also need to be wary of carrying forward all of the requirements, because some of the old functionality probably should not be migrated.

One of the major issues in replacement projects is validating that the reasons for the replacement are sound. There need to be justifiable business objectives for the change. When existing systems are being completely replaced, organizational processes might also have to change, which makes it harder for people to accept a new system. The change in business processes, change in the software system, and learning curve of a new system can disrupt current operations.

Requirements techniques when there is an existing system

Table 21-1 describes the most important requirements development techniques to consider when working on enhancement and replacement projects.

TABLE 21-1 Valuable requirements techniques for enhancement and replacement projects

Technique	Why it's relevant
Create a feature tree to show changes	Show features being added.Identify features from the existing system that won't be in the new system.
Identify user classes	Assess who is affected by the changes.Identify new user classes whose needs must be met.
Understand business processes	 Understand how the current system is intertwined with stakeholders' daily jobs and the impacts of it changing. Define new business processes that might need to be created to align with new features or a replacement system.
Document business rules	 Record business rules that are currently embedded in code. Look for new business rules that need to be honored. Redesign the system to better handle volatile business rules that were expensive to maintain.
Create use cases or user stories	 Understand what users must be able to do with the system. Understand how users expect new features to work. Prioritize functionality for the new system.
Create a context diagram	 Identify and document external entities. Extend existing interfaces to support new features. Identify current interfaces that might need to be changed.
Create an ecosystem map	Look for other affected systems.Look for new, modified, and obsolete interfaces between systems.
Create a dialog map	See how new screens fit into the existing user interface.Show how the workflow screen navigation will change.
Create data models	 Verify that the existing data model is sufficient or extend it for new features. Verify that all of the data entities and attributes are still needed. Consider what data has to be migrated, converted, corrected, archived, or discarded.
Specify quality attributes	 Ensure that the new system is designed to fulfill quality expectations. Improve satisfaction of quality attributes over the existing system.
Create report tables	Convert existing reports that are still needed.Define new reports that aren't in the old system.
Build prototypes	Engage users in the redevelopment process.Prototype major enhancements if there are uncertainties.
Inspect requirements specifications	 Identify broken links in the traceability chain. Determine if any previous requirements are obsolete or unnecessary in the replacement system.

Enhancement projects provide an opportunity to try new requirements methods in a small-scale and low-risk way. The pressure to get the next release out might make you think that you don't have time to experiment with requirements techniques, but enhancement projects let you tackle the learning curve in bite-sized chunks. When the next big project comes along, you'll have some experience and confidence in better requirements practices.

Suppose that a customer requests that a new feature be added to a mature product. If you haven't worked with user stories before, explore the new feature from the user-story perspective, discussing with the requester the tasks that users will perform with that feature. Practicing on this project reduces the risk compared to applying user stories for the first time on a green-field project, when your skill might mean the difference between success and high-profile failure.

Prioritizing by using business objectives

Enhancement projects are undertaken to add new capabilities to an existing application. It's easy to get caught up in the excitement and start adding unnecessary capabilities. To combat this risk of gold-plating, trace requirements back to business objectives to ensure that the new features are needed and to select the highest-impact features to implement first. You also might need to prioritize enhancement requests against the correction of defects that had been reported against the old system.

Also be wary of letting unnecessary new functionality slip into replacement projects. The main focus of replacement projects is to migrate existing functionality. However, customers might imagine that if you are developing a new system anyway, it is easy to add lots of new capabilities right away. Many replacement projects have collapsed because of the weight of uncontrolled scope growth. You're usually better off building a stable first release and adding more features through subsequent enhancement projects, provided the first release allows users to do their jobs.

Replacement projects often originate when stakeholders want to add functionality to an existing system that is too inflexible to support the growth or has technology limitations. However, there needs to be a clear business objective to justify implementing an expensive new system (Devine 2008). Use the anticipated cost savings from a new system (such as through reduced maintenance of an old, clunky system) plus the value of the new desired functionality to justify a system replacement project.

Also look for existing functionality that doesn't need to be retained in a replacement system. Don't replicate the existing system's shortcomings or miss an opportunity to update a system to suit new business needs and processes. For example, the BA might ask users, "Do you use <a particular menu option>?" If you consistently hear "I never do that," then maybe it isn't needed in the replacement system. Look for usage data that shows what screens, functions, or data entities are rarely accessed in the current system. Even the existing functionality has to map to current and anticipated business objectives to warrant re-implementing it in the new system.

Trap Don't let stakeholders get away with saying "I have it today, so I need it in the new system" as a default method of justifying requirements.

Mind the gap

A gap analysis is a comparison of functionality between an existing system and a desired new system. A gap analysis can be expressed in different ways, including use cases, user stories, or features. When enhancing an existing system, perform a gap analysis to make sure you understand why it isn't currently meeting your business objectives.

Gap analysis for a replacement project entails understanding existing functionality and discovering the desired new functionality (see Figure 21-1). Identify user requirements for the existing system that stakeholders want to have re-implemented in the new system. Also, elicit new user requirements that the existing system does not address. Consider any change requests that were never implemented

in the existing system. Prioritize the existing user requirements and the new ones together. Prioritize closing the gaps using business objectives as described in the previous section or the other prioritization techniques presented in Chapter 16, "First things first: Setting requirement priorities."

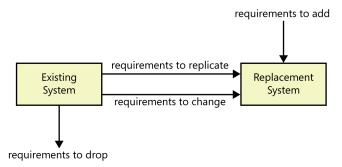


FIGURE 21-1 When you are replacing an existing system, some requirements will be implemented unchanged, some will be modified, some will be discarded, and some new requirements might be added.

Maintaining performance levels

Existing systems set user expectations for performance and throughput. Stakeholders almost always have key performance indicators (KPIs) for existing processes that they will want to maintain in the new system. A key performance indicator model (KPIM) can help you identify and specify these metrics for their corresponding business processes (Beatty and Chen 2012). The KPIM helps stakeholders see that even if the new system will be different, their business outcomes will be at least as good as before.



Unless you explicitly plan to maintain them, performance levels can be compromised as systems are enhanced. Stuffing new functionality into an existing system might slow it down. One data synchronization tool had a requirement to update a master data set from the day's transactions. It needed to run every 24 hours. In the initial release of the tool, the synchronization started at midnight and took about one hour to execute. After some enhancements to include additional attributes, merging, and synchronicity checks, the synchronization took 20 hours to execute. This was a problem, because users expected to have fully synchronized data from the night before available when they started their workday at 8:00 A.M. The maximum time to complete the synchronization was never explicitly specified, but the stakeholders assumed it could be done overnight in less than eight hours.

For replacement systems, prioritize the KPIs that are most important to maintain. Look for the business processes that trace to the most important KPIs and the requirements that enable those business processes; these are the requirements to implement first. For instance, if you're replacing a loan application system in which loan processors can enter 10 loans per day, it might be important to maintain at least that same throughput in the new system. The functionality that allows loan processers to enter loans should be some of the earliest implemented in the new system, so the loan processors can maintain their productivity.

When old requirements don't exist

Most older systems do not have documented—let alone accurate—requirements. In the absence of reliable documentation, teams might reverse-engineer an understanding of what the system does from the user interfaces, code, and database. We think of this as "software archaeology." To maximize the benefit from reverse engineering, the archaeology expedition should record what it learns in the form of requirements and design descriptions. Accumulating accurate information about certain portions of the current system positions the team to enhance a system with low risk, to replace a system without missing critical functionality, and to perform future enhancements efficiently. It halts the knowledge drain, so future maintainers better understand the changes that were just made.

If updating the requirements is overly burdensome, it will fall by the wayside as busy people rush on to the next change request. Obsolete requirements aren't helpful for future enhancements. There's a widespread fear in the software industry that writing documentation will consume too much time; the knee-jerk reaction is to neglect all opportunities to update requirements documentation. But what's the cost if you don't update the requirements and a future maintainer (perhaps you!) has to regenerate that information? The answer to this question will let you make a thoughtful business decision concerning whether to revise the requirements documentation when you change or re-create the software.

When the team performs additional enhancements and maintenance over time, it can extend these fractional knowledge representations, steadily improving the system documentation. The incremental cost of recording this newly found knowledge is small compared with the cost of someone having to rediscover it later on. Implementing enhancements almost always necessitates further requirements development, so add those new requirements to an existing requirements repository, if there is one. If you're replacing an old system, you have an opportunity to document the requirements for the new one and to keep the requirements up to date with what you learn throughout the project. Try to leave the requirements in better shape than you found them.

Which requirements should you specify?

It's not always worth taking the time to generate a complete set of requirements for an entire production system. Many options lie between the two extremes of continuing forever with no requirements documentation and reconstructing a perfect requirements set. Knowing why you'd like to have written requirements available lets you judge whether the cost of rebuilding all—or even part—of the specification is a sound investment.

Perhaps your current system is a shapeless mass of history and mystery like the one in Figure 21-2. Imagine that you've been asked to implement some new functionality in region A in this figure. Begin by recording the new requirements in a structured SRS or in a requirements management tool. When you add the new functionality, you'll have to figure out how it interfaces to or fits in with the existing system. The bridges in Figure 21-2 between region A and your current system represent these interfaces. This analysis provides insight into the white portion of the current system, region B. In addition to the requirements for region A, this insight is the new knowledge you need to capture.

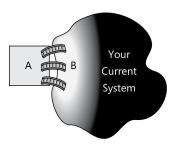


FIGURE 21-2 Adding enhancement A to an ill-documented existing system provides some visibility into the B area.

Rarely do you need to document the entire existing system. Focus detailed requirements efforts on the changes needed to meet the business objectives. If you're replacing a system, start by documenting the areas prioritized as most important to achieve the business objectives or those that pose the highest implementation risk. Any new requirements identified during the gap analysis will need to be specified at the same level of precision and using the same techniques as you would for a new system.

Level of detail

One of the biggest challenges is determining the appropriate level of detail at which to document requirements gleaned from the existing system. For enhancements, defining requirements for the new functionality alone might be sufficient. However, you will usually benefit from documenting all of the functionality that closely relates to the enhancement, to ensure that the change fits in seamlessly (region B in Figure 21-2). You might want to create business processes, user requirements, and/or functional requirements for those related areas. For example, let's say you are adding a discount code feature to an existing shopping cart function, but you don't have any documented requirements for the shopping cart. You might be tempted to write just a single user story: "As a customer, I need to be able to enter a discount code so I can get the cheapest price for the product." However, this user story alone lacks context, so consider capturing other user stories about shopping cart operations. That information could be valuable the next time you need to modify the shopping cart function.



I worked with one team that was just beginning to develop the requirements for version 2 of a major product with embedded software. They hadn't done a good job on the requirements for version 1, which was currently being implemented. The lead BA wondered, "Is it worth going back to improve the SRS for version 1?" The company anticipated that this product line would be a major revenue generator for at least 10 years. They also planned to reuse some of the core requirements in several spin-off products. In this case, it made sense to improve the requirements documentation for version 1 because it was the foundation for all subsequent development work in this product line. Had they been working on version 5.3 of a well-worn system that they expected to retire within a year, reconstructing a comprehensive set of requirements wouldn't have been a wise investment.

Trace Data

Requirements trace data for existing systems will help the enhancement developer determine which components she might have to modify because of a change in a specific requirement. In an ideal world, when you're replacing a system, the existing system would have a full set of functional requirements such that you could establish traceability between the old and new systems to avoid overlooking any requirements. However, a poorly documented old system won't have trace information available, and establishing rigorous traceability for both existing and new systems is time consuming.

As with any new development, it's a good practice to create a traceability matrix to link the new or changed requirements to the corresponding design elements, code, and test cases. Accumulating trace links as you perform the development work takes little effort, whereas it's a great deal of work to regenerate the links from a completed system. For replacement systems, perform requirements tracing at a high level: make a list of features and user stories for the existing system and prioritize to determine which of those will be implemented in the new system. See Chapter 29, "Links in the requirements chain," for more information on tracing requirements.

How to discover the requirements of an existing system

In enhancement and replacement projects, even if you don't have existing documentation, you do have a system to work from to discover the relevant requirements. During enhancement projects, consider drawing a dialog map for the new screens you have to add, showing the navigation connections to and from existing display elements. You might write use cases or user stories that span the new and existing functionality.

In replacement system projects, you need to understand all of the desired functionality, just as you do on any new development project. Study the user interface of the existing system to identify candidate functionality for the new system. Examine existing system interfaces to determine what data is exchanged between systems today. Understand how users use the current system. If no one understands the functionality and business rules behind the user interface, someone will need to look at the code or database to understand what's going on. Analyze any documentation that does exist—design documents, help screens, user manuals, training materials—to identify requirements.

You might not need to specify functional requirements for the existing system at all, instead creating models to fill the information void. Swimlane diagrams can describe how users do their jobs with the system today. Context diagrams, data flow diagrams, and entity-relationship diagrams are also useful. You might create user requirements, specifying them only at a high level without filling in all of the details. Another way to begin closing the information gap is to create data dictionary entries when you add new data elements to the system and modify existing definitions. The test suite might be useful as an initial source of information to recover the software requirements, because tests represent an alternative view of requirements.



Sometimes "good enough" is enough

A third-party assessment of current business analysis practices in one organization revealed that their teams did a fairly good job of writing requirements for new projects, but they failed to update the requirements as the products evolved through a series of enhancement releases. The BAs did create requirements for each enhancement project. However, they did not merge all of those revisions back into the requirements baseline. The organization's manager couldn't think of a measurable benefit from keeping the existing documentation 100 percent updated to reflect the implemented systems. He assumed that his requirements always reflected only 80 to 90 percent of the working software anyway, so there was little value in trying to perfect the requirements for an enhancement. This meant that future enhancement project teams would have to work with some uncertainty and close the gaps when needed, but that price was deemed acceptable.

Encouraging new system adoption

You're bound to run into resistance when changing or replacing an existing system. People are naturally reluctant to change. Introducing a new feature that will make users' jobs easier is a good thing. But users are accustomed to how the system works today, and you plan to modify that, which is not so good from the user's point of view. The issue is even bigger when you're replacing a system, because now you're changing more than just a bit of functionality. You're potentially changing the entire application's look and feel, its menus, the operating environment, and possibly the user's whole job. If you're a business analyst, project manager, or project sponsor, you have to anticipate the resistance and plan how you will overcome it, so the users will accept the new features or system.

An existing, established system is probably stable, fully integrated with surrounding systems, and well understood by users. A new system with all the same functionality might be none of these upon its initial release. Users might fear that the new system will disrupt their normal operations while they learn how to use it. Even worse, it might not support their current operations. Users might even be afraid of losing their jobs if the system automates tasks they perform manually today. It's not uncommon to hear users say that they will accept the new system only if it does everything the old system does—even if they don't personally use all of that functionality at present.

To mitigate the risk of user resistance, you first need to understand the business objectives and the user requirements. If either of these misses the mark, you will lose the users' trust quickly. During elicitation, focus on the benefits the new system or each feature will provide to the users. Help them understand the value of the proposed change to the organization as a whole. Keep in mind—even with enhancements—that just because something is new doesn't mean it will make the user's job easier. A poorly designed user interface can even make the system harder to use because the old features are harder to find, lost amidst a clutter of new options, or more cumbersome to access.



Our organization recently upgraded our document-repository tool to a new version to give us access to additional features and a more stable operating environment. During beta testing, I discovered that simple, common tasks such as checking out and downloading a file are now harder. In the previous version, you could check out a file in two clicks, but now it takes three or four, depending on the navigation path you choose. If our executive stakeholders thought these user interface changes were a big risk to user acceptance, they could invest in developing custom functionality to mimic the old system. Showing prototypes to users can help them get used to the new system or new features and reveal likely adoption issues early in the project.

One caveat with system replacements is that the key performance indicators for certain groups might be negatively affected, even if the system replacement provides a benefit for the organization as a whole. Let users know as soon as possible about features they might be losing or quality attributes that might degrade, so they can start to prepare for it. System adoption can involve as much emotion as logic, so expectation management is critical to lay the foundation for a successful rollout.

When you are migrating from an existing system, transition requirements are also important. Transition requirements describe the capabilities that the whole solution—not just the software application—must have to enable moving from the existing system to the new system (IIBA 2009). They can encompass data conversions, user training, organizational and business process changes, and the need to run both old and new systems in parallel for a period of time. Think about everything that will be required for stakeholders to comfortably and efficiently transition to the new way of working. Understanding transition requirements is part of assessing readiness and managing organizational change (IIBA 2009).

Can we iterate?

Enhancement projects are incremental by definition. Project teams can often adopt agile methods readily, by prioritizing enhancements using a product backlog as described in Chapter 20, "Agile projects." However, replacement projects do not always lend themselves to incremental delivery because you need a critical mass of functionality in the new application before users can begin using it to do their jobs. It's not practical for them to use the new system to do a small portion of their job and then have to go back to the old system to perform other functions. However, big-bang migrations are also challenging and unrealistic. It's difficult to replace in a single step an established system that has matured over many years and numerous releases.



One approach to implementing a replacement system incrementally is to identify functionality that can be isolated and begin by building just those pieces. We once helped a customer team to replace their current fulfillment system with a new custom-developed system. Inventory management represented about 10 percent of the total functionality of the entire fulfillment system. For the most part, the people who managed inventory were separate from the people who managed other parts of the fulfillment process. The initial strategy was to move just the inventory management

functionality to a new system of its own. This was ideal functionality to isolate for the first release because it affected just a subset of users, who then would primarily work only in the new system. The one downside side to the approach is that a new software interface had to be developed so that the new inventory system could pass data to and from the existing fulfillment system.

We had no requirements documentation for the existing system. But retaining the original system and turning off its inventory management piece provided a clear boundary for the requirements effort. We primarily wrote use cases and functional requirements for the new inventory system, based on the most important functions of the existing system. We created an entity-relationship diagram and a data dictionary. We drew a context diagram for the entire existing fulfillment system to understand integration points that might be relevant when we split inventory out of it. Then we created a new context diagram to show how inventory management would exist as an external system that interacts with the truncated fulfillment system.

Not all enhancement or replacement projects will be this clean. Most of them will struggle to overcome the two biggest challenges: a lack of documentation for the existing system, and a potential battle to get users to adopt the new system or features. However, using the techniques described in this chapter can help you actively mitigate these risks.

Index

A	use cases, 152–153
acceptance criteria, defined, 597	user representation, 115–116
acceptance criteria, defining, 53, 347–349, 420	user stories, 145–147
acceptance citteria, defining, 33, 347–349, 420	vision and scope in, 98–99
agile projects, 146–147, 153, 161	agreement, reaching on requirements, 38–41
defined, 597	allocation, requirements, 51, 373, 440–441, 532
project planning and, 377–379	alternative flows, use case, 152–153, 155–156, 597
quality attributes, 293–294	ambiguity, avoiding, 205, 213–216
requirements and, 519	analysis models, 199. See also models
action enablers, 171–172	analysis, requirements. See also models; also priorities,
•	setting of
action plan, process improvement, 527–528 active voice, 210	defined, 597
active voice, 210 activity diagrams, 153, 225, 243, 423, 597	good practices, 50–51
actor, 144, 145, 147–148, 597	overview of, 15–16
agile development	risk factors, 544
agrie development acceptance criteria, 348	troubleshooting problems, 567–569
acceptance citeria, 346	analyst. See business analyst (BA)
adapting requirements practices for, 390–391	application, 4
backlog, 387, 489	application analyst. See business analyst (BA)
business analyst role, 71–72	architecture, 373–374
change management, 389, 488–490	architecture diagram, real-time projects, 445–446
customer involvement, 386	defined, 597
defined, 597	embedded and real-time systems projects, 440–441 requirements and, 373–374
documentation, 386	assessment, current requirements practice, 551–557
epics, user stories, and features, 388–389	assets, requirements engineering process, 530–533
estimating effort, project planning, 370–371	assumption, defined, 597
evolutionary prototypes, 299–300, 309	assumptions, business requirements, 88, 577
modeling on, 243–244	assumed requirements, 140–141
overview of, 381–383, 385, 387–388	assumptions, SRS document, 194, 586
priorities, setting of, 314, 387	atomic business rules, 174–175
product backlog, 387, 489	attributes, requirement, 462–463. See also quality attributes
product owner, 63, 71-72, 115-116, 386, 391, 601	defined, 601
quality attributes, 293–294	requirements management tools and, 507
reaching agreement on requirements, 41	augmentability requirements. See modifiability requirements
requirements management, 468–470	author, inspection team role, 334, 336–338
requirements specification, 199–201, 386	availability requirements, 267–269, 274–275, 594

В	business analytics system, defined, 598
_	business case document, 81. See also vision and
BA. See business analyst (BA)	scope document
backlog, 387, 460, 468-470, 489, 597	business context, 90–92
baseline, requirements, 39-41, 53, 185, 458, 459-460,	business events
461–462, 463, 465, 597. <i>See also</i> change	as scoping tool, 96
management	defined, 240
Beatty, Joy, 225, 322, 495	event-response tables, 240-242
Beizer, Boris, 379	identifying, 48–49
best practices. See good practices	business intelligence. See business analytics projects
big data, 433, 597	business interests, 80
Bill of Responsibilities for Software Customers,	business objectives, 77–79
Requirements, 30, 33–36	defined, 84–85, 598
Bill of Rights for Software Customers, Requirements,	business objectives model, defined, 598
30–33	example, 86
boundary values, ambiguity around, 215	business opportunity, 83
Box, George E. P., 7	business process automation projects, 421–426
BPMN, 422	business process, defined, 168
Brooks, Frederick, 18	business process analysis (BPA), 422
Brosseau, Jim, 264	business process improvement (BPI), 422
Brown, Nanette, 41	business process management (BPM), 422
Burgess, Rebecca, 338	business process model and notation (BPMN), 422
burndown chart, 466, 469–470	business process reengineering (BPR), 422
business analyst (BA). <i>See also</i> elicitation, requirements	good requirements practices, 426
development; also good practices; also	modeling, 422–424
project planning	overview, 421
agile projects, 71–72	performance metrics, modeling, 424–426
background of, 68–71	business process flows, 225, 423, 425
collaborative teams, creating, 72–73	business reporting. See business analytics projects
decision makers, identifying, 38	business requirements. See also vision and scope
defined, 598	document
knowledge and training, 54–55, 68–71	agile projects, scope and vision, 98–99
overview, 61	assumptions, and dependencies, 88
professional organizations for, xxv	business context, 90–92
reaching agreement on requirements, 38–41	business objectives, 84–85
roles and responsibilities, 12–13, 62–64, 459	business opportunity, 83
skills required, 65–67	business requirements section, vision and scope
software requirements specification (SRS), 9	document, 83–88
stakeholder analysis, 26–29	business risks, 88
transitioning to agile projects, 390–391	conflicting, 80–81
business analytics projects	defined, 7–8, 78, 598
data needs, specifying, 432–435	identifying and defining requirements, 78–81
data transformation analyses, 435–436	judging completion with, 99
data, management of, 434–435	overview, 77
evolving nature of, 436–437	scope and limitations, 88–90
information use requirements, 431–432	scope management, 97–98
overview, 427–429	scope representation techniques, 92–96
prioritizing work, 430–431	success metrics, 85–86
requirement elicitation, overview, 429–430	vision and scope document, overview, 81–88
requirement encludion, overview, 123 430	

vision and scope document, sample, 576–580	outsourced projects, 419
vision statement, 87–88	overview, 471–472
vs. business rules, 168	requirements and, 519
business requirements document (BRD). See software	scope management, 97–98, 472–473
requirements specification (SRS)	tools for, 482, 506–510
business risks, 88, 577	troubleshooting problems, 572–574
business rules	change request, 474, 476–484
action enablers, 171–172	characteristics of excellent requirements, 203–207
atomic business rules, 174–175	charter, project, 81. See also vision and scope document
computations, 173–174	checklists
constraints, 170–173	change impact analysis, 485–486
customer input, 136	defects, for requirements reviews, 338–339
defined, 7, 10, 169, 598	defined, 530
discovering, 177–178	Chen, Anthony, 225, 322, 495
documenting, 175–177	Chen, Peter, 246
enhancement and replacement projects, 395	class diagrams, 225, 243, 248, 598
facts, 170	class, defined, 598
good practices, 52	classifying business rules, 169–174
importance of, 167–169	classifying customer input, 135–138
inferences, 173	cloud solutions. See packaged solution projects
packaged solution projects, 407	coding, project planning for, 373–377
requirements and, 178–180	Cohn, Mike, 388
safety requirements and, 276–277	collaborative teams. See also communication; also
sample, 595	elicitation, requirements development
taxonomy of, 169	agile projects, 386
use cases and, 156–157	business analyst role, 72–73
business systems analyst. See business analyst (BA)	customers and development, 29–30, 31, 35, 36–37
business systems analyst. See business analyst (bA)	outsourced projects, 415–416, 418–419
	workshops, 122–125
C	commercial off-the-shelf (COTS) products, defined,
cardinality, 247, 598	598. See also packaged solution projects
cause-and-effect diagram, 525–526	commitment, to process change, 521–522
change control. See change management	communication. See also customers; also
change control board (CCB)	documenting requirements
charter for, 481	adoption of new systems, promoting, 401–402
defined, 598	assumed and implied requirements, 140–141
good practices, 53	
	business analyst role, 62–66
overview of, 480–482, 533	business analytics projects, 436–437
change management	business process automation projects, 423–424
agile projects, 389, 488–490	change control policies, 474
change control board, overview of, 480–482	collaborative culture, creating, 36–37
change control policies, 474	conflicting requirements, resolution of, 116–117
change control process, 474–479, 533	elicitation activities, follow-up, 134–135
change impact analysis, 484–488, 494, 533	outsourced projects, 415–419
customer rights and responsibilities, 32, 36	pathways for requirements, 108–109
frequency of changes, 483	product champions, 109–114
good practices, 53–54	project planning estimates, 366–369
impact analysis, 53, 484–488, 494, 533	reaching agreement on requirements, 38–41
measuring change activity, 483–484	requirements development tools, 505–506
origin of changes, 483–484	requirements management tools, 506–510

communications interfaces

communication. See also customers; also documenting	requirements tools, 504-505, 511
requirements, continued	tracking effort, 467–468
software requirement specification (SRS), good	COTS (commercial off-the-shelf) products.
practices, 185–186	See packaged solution projects
tracking requirements status, 464–466	defined, 598
troubleshooting problems, 564	cross-functional diagrams. See swimlane diagrams
user representatives, 108–109	CRUD matrix, 251–252, 598
writing style, requirement documentation, 208–211	cultural differences, outsourced projects, 418–419
communications interfaces, 197	culture, organizational
communication protocols, requirements for, 271–272	creating respect for requirements, 36–37
completeness	process improvement fundamentals, 522-524
of requirement sets, 206	requirements tools and, 513
of requirement statements, 204	resistance to change, 521–522
composition, data element, 249–250	current practices, assessing, 526-527, 551-557
computations, business rules, 173–174	customer input, classifying, 135–138
configuration requirements, COTS, 411	customers. See also communication; also
conflict management, 125	stakeholders; also users
conflicts	agile projects, 386
resolving between stakeholder groups, 116–117	collaborative culture, creating, 36–37
resolving between user classes, 103, 117	customer input, classifying, 135–138
consistent requirements, 206	decision makers, identifying, 38
Constantine, Larry, 235	defining, 27–29, 598
constraints	expectation gap, 26–27
business rules, 170–173	reaching agreement on requirements, 38–41
customer input, 137	relationships with, overview, 25-26
defined, 7, 10, 91, 598	Requirements Bill of Responsibilities for, 30, 33–36
design and implementation, 193, 586	Requirements Bill of Rights for, 30–33
quality attributes and, 291–292	stakeholders and, 27–29
real-time and embedded projects, 453	cyclomatic complexity, 286
construction, requirements and, 519	
context diagrams	D
data flow diagrams and, 227–230	
defined, 598	DAR (display-action-response) models, 375–377
enhancement and replacement projects, 395,	dashboard reporting, 257–258, 431–432, 598
400-401	data analysis, requirements, 251–252. See also data
real-time projects, 442	requirements
scope representation techniques, 92-93	business analytics projects, 432–435
system external interfaces, 225	defining, business analytic projects, 435-436
correct requirements, 204	enhancement and replacement projects, 400
cost. See also priorities, setting of	packaged solution projects, 407
change impact analysis, 484–488	data definitions, models for, 225
feasibility analysis, 50	data dictionaries, 248–251
of correcting defects, 19–20	business analytics projects, 433
outsourced projects, 416, 418–419	defined, 598
prioritizing requirements and, 315, 317, 322–326	good practices, 50
quality attribute requirements, 268, 288–290	sample, 589
requirement reuse, benefits of, 351-352	SRS document, 195
requirements management, 463	use cases and, 164

documenting requirements

data field definitions, 226	dialog maps
data flow diagrams (DFD), 226–230	defined, 599
defined, 598	enhancement and replacement projects, 395,
enhancement and replacement projects, 400-401	400–401
uses for, 225	good practices, 51
data modeling, 245–248	overview of, 235–238
enhancement and replacement projects, 395	testing and, 344–346
data object relationships, models for, 225	wireframes, 299
data requirements. See also business analytics	disfavored user classes, 103-104
projects	display-action-response (DAR) model, 375–377
COTS implementation, 412	document analysis, 128–129, 177
customer input, 137	document, use of term, 8
dashboard reporting, 257–258	documentation. See also data dictionary; also vision
data analysis, overview, 251–252	and scope document
data dictionary, overview of, 248–251	agile projects, 386
data integrity requirements, 270–271	business analyst task, 64
management and use requirements, 434-435	business rules, documenting, 175–177
modeling data relationships, 245–248	document analysis, good practices, 49
overview, 245	elicitation activities, follow-up, 134-135
packaged solution projects, 412	elicitation activities, notes from, 133
sample, 589–592	enhancement and replacement projects,
security requirements, 277–279	395, 398–401
specifying reports, 252–256	interface specifications, 446–447
SRS document, 195	outsourced projects, requirements details, 416-417
Davis, Alan, 315	project risks, 539–541
decision makers, identifying, 38	requirement patterns, 358–359
decision rule, 38, 598	requirements engineering process assets,
decision tables, 226, 239–240, 598	530–533
decision trees, 51, 226, 239–240, 599	requirements process and, 518–520
defect checklist for requirements reviews, 338–339	requirements repositories, 359-360, 362-364
defects, cost of correcting, 19–20	requirements reuse, 354–355
degree of freedom, defined, 91	requirements, good practices, 51–52
delivery dates, 372	templates, requirements documents, 51
dependencies, business requirements, 88, 577	user documentation, 519–520
dependencies, SRS document, 194, 586	documenting requirements. See also models
dependency, defined, 599	agile projects, 199–201
deployment considerations, vision and scope	ambiguity, avoiding, 213–216
document, 92, 580	before and after examples, 217–220
deriving requirements	characteristics of excellent requirements, 204–207
from business rules, 178–180	labeling requirements, 186–188
from models, 223	level of detail, 211–212
from nonfunctional requirements, 290	overview, 181–183
from system requirements, 440–441	representation techniques, 212–213
from use cases, 160, 162	software requirements specification (SRS),
design, requirements and, 373–377	183–190
detail, level of requirements, 211–212, 386	SRS template, 190–199
development life cycle, good practices, 56	system or user perspective, 207–208
DFD. See data flow diagrams	use case template, 150

documents, limitations of

documenting requirements. <i>See also</i> models, <i>continued</i> vision and scope document template, 81–92 writing style, 208–211 documents, limitations of, 1–2, 503–504 driver, defined, 91 Dyché, Jill, 433	risk factors, 543–544 robustness requirements, 275 safety requirements, 277 scalability requirements, 285 scope creep, managing, 473 security requirements, 277–279 system interface analysis, 127–128 tips for performing, 132–134
E	tools for, 505
ecosystem maps, 50, 94, 225, 395, 599 educating stakeholders and developers, 44, 55, 58 efficiency requirements, 281–282, 450 effort estimates, 370–372, 467–468. <i>See also</i> project	troubleshooting problems, 565–566 usability requirements, 280 user interface analysis, 128 verifiability requirements, 287 workshops, 122–125
planning	embedded systems projects
electronic prototypes, 301–303	defined, 599 interfaces, 446–447
elicitation, requirements, 16, 119–142. See also use cases; also user stories	modeling, 441–446
assumed and implied requirements, 140–141	overview, 439, 453–454
availability requirements, 268–269	quality attributes, 449–453
business analytics projects, 429–430	system requirements, architecture, and
business process automation, 422–424	allocation, 440–441
business rules, discovering, 177	timing requirements, 447–449
cautions about, 139–140	end users. See users
completion of process, 138–139	enhancement projects
customer input, classifying, 135–138	adoption of new system, 401–402
defined, 599	iteration and, 402–403
document analysis, 128–129	lack of existing documentation, 398-401
efficiency requirements, 282	overview of, 393–394
focus groups, 124–125	prioritizing using business objectives, 396-397
follow-up activities, 134–135	requirements techniques, 394-395
framework for, 45–47	entity, 246–247, 251–252, 599
good practices, 44, 48–49	entity-relationship diagrams
installability requirements, 270	business analytics projects, 433
interoperability requirements, 272	defined, 599
interviews, 121–122	enhancement and replacement projects, 400–401
missing requirements, identifying, 141–142, 222,	good practices, 51
225, 227, 236, 238, 346	modeling data relationships, 225, 245–248
observations, 125–126	entry criteria
overview, 119–121	for change control, 475, 478
performance requirements, 266	for inspections, 335
planning for, 129–130 portability requirements, 284	environment, real-time systems, 449–453 epics, 388–389, 599
preparing for, 130–132	error handling, real-time systems, 450–452
quality attributes, 263–266	estimation. See also project planning
questionnaires, 127	project size and effort, 370–372
reliability requirements, 274–275	requirements effort, 366–369
reporting requirements, 253–254	evaluating packaged solutions, 408–410
reusability requirements 284–285	evaluating process improvement efforts, 529–530

functional requirements

events	recovery, 451
as scoping tool, 96	tolerance, 275–276, 450–452
defined, 599	fault tree analysis, 452
event list, 96	favored user classes, 103, 117
event-response tables, 9, 226, 240-242, 443-444,	feasibility analysis, 50
599. See also user requirements	feasible requirements, 204
identifying, good practices, 48-49	Feature Driven Development. See agile development
evolutionary prototypes, 298–300, 342, 599. See also	feature trees, 11, 95-96, 395, 599
prototypes	features
excellent requirements, characteristics of, 203–207	agile projects, 388–389
exception handling, 152–153, 275	defined, 7, 11, 599
exceptions, use cases, 147, 151, 152–153, 159	enhancement and replacement projects, 395-397
exception, defined, 599	example, 95, 578
execution time, 447	gap analysis, 396–397
exit criteria	packaged solution projects, 406–410
for change control, 475, 479	prioritizing, 50
for inspections, 338	requirements reuse, 356–358
expectation gap, 26–27, 102, 295	risk management, 544
extend relationship, use cases, 155–156, 599	SRS document, 194
extensibility requirements. See modifiability	SRS document, sample, 586–588
requirements	vision and scope document, 89–90
extension requirements, COTS, 412	finding missing requirements, 141–142, 222, 225, 227,
external entities, 92-93, 227-228, 271-272, 599	236, 238, 346
external events, 48-49, 92-93	fishbone diagram, 525–526
external interface requirements	fit criteria, 267, 330
customer input, 137	flexibility requirements. See modifiability
defined, 7, 599	requirements
SRS document, 196–197	flow diagrams, business process, 225, 423, 425
SRS document, sample, 592–593	flowcharts, 153, 225, 226, 230, 236, 425, 599
Extreme Programming. See agile development	flows, data, 92–93, 226–229
3 3 3 1	focus groups, 48, 108–109, 124–125
	formal reviews. See inspections
F	function point, 370, 599
•	functional requirements
facilitation	architecture design, project planning and, 373–374
business analyst skills, 66	business analytic projects, 435–436
completing elicitation sessions, 138–139	business rules and, 180
elicitation activities, cautions about, 139–140	customer input, 136
elicitation activities, follow-up, 134–135	defined, 7, 9, 599
elicitation activities, performing, 132–134	deriving, from business rules, 178–180
focus groups, 124–125	deriving, from models, 223
preparing for elicitation, 130–132	deriving, from nonfunctional requirements, 290
workshops, 122–125	deriving, from system requirements, 440–441
facilitator, defined, 599	deriving, from use cases, 160, 162
facts, business rules, 170	enhancement and replacement projects, 396–397
Fagan, Michael, 333	missing, 141–142, 222, 225, 227, 236, 238, 346
fault	prioritizing, 50, 315, 318, 319, 324
detection, 451	requirement levels and types, 7–13
logging, 451	reusing, 356–358
prevention, 451	specification of, 209–219

functional specification

functional requirements, continued use cases and, 160, 161–163 writing, 209–219 functional specification. See software requirements specification (SRS)	Hardy, Terry, 452 hazard analysis, 452 Herrmann, Debra, 452 hierarchical textual tags, 179, 187–188, 288, 587–588 high-resolution prototypes, 226 history of requirements changes, 54
G	Hoffman, Cecilie, 338 horizontal prototype, 297–298, 600. <i>See also</i>
gap analysis, 396–397, 412, 599 Gause, Donald, 105 Gilb, Tom, 187, 287, 600	prototypes hundred-dollar approach, prioritization, 321–322
glossary good practices, 55, 199	I
reuse of, 353, 356, 364 goals, business. <i>See</i> business objectives goals, requirements process improvement, 533–535 gold plating, 21, 600	identifiers, SRS documents, 186–188 IIBA (International Institute for Business Analysis), xxv impact analysis, requirements changes, 53, 484–488, 494, 533
good practices ambiguous terms, avoiding, 213–216 analysis, 50–51	implied requirements, 140 in-or-out prioritization, 318
application of, 57–58 elicitation, 48–49	include relationships, use cases, 155–156, 600 incompleteness, in requirements documents, 188–189, 216–217
inspections, 333, 339–342 knowledge, 54–55 overview, 43–45	inferences, business rules, 173 initial release, scope of, 89–90 inspections, 52, 332–342, 600. <i>See also</i> peer reviews
project management, 56–57 project planning, 379–380	installability requirements, 269–270 integration requirements, COTS, 412
prototypes, 310 reporting specifications, 254–255 requirement statements, documenting, 204–207	integrity requirements, 270–271, 408 interfaces
requirements development process framework, 45–47	analyzing, good practices, 51 architecture diagrams, 445–446
requirements management, 53–54 requirements reuse, 360–364	customer input, 137 dialog maps, 235–238 embedded projects, 446–447, 453
specification, 51–52 validation, 52–53 writing style, requirements documentation, 208–211	enhancement and replacement projects, 400–401 external interface requirements, 7, 10, 196–197,
Gottesdiener, Ellen, 72, 105, 122–123 government regulations. <i>See</i> business rules	592–593, 599 functional requirements, defined, 10 interface specification document, 447
Graham, Dorothy, 377 green-field project, 393, 600	mock-ups, 297–298 models for, 225–226 prototypes, 50, 299
Н	real-time projects, 446–447, 453 SRS document, 189–190, 196–197
hard real-time systems, 439. See also real-time systems projects	SRS document, sample, 592–593 system interface analysis, 127–128
hardware interfaces, 197 hardware requirements, 441	user interface analysis, 128 internationalization requirements, 198

interoperability requirements, 271–272, 408	Lockwood, Lucy, 235
interviews	logging, faults, 451–452
elicitation of requirements, 49, 121–122	logical data model, 195
skills required, 65	low-fidelity prototypes, 301–303
Ishikawa diagram, 525–526	low-resolution prototypes, 226
issue, requirements, defined, 600	
issue tracking, 54, 466–467	
IT business analyst. See business analyst (BA)	M
iteration,	maintainability requirements, 267, 282, 283
agile projects, 21, 56, 370, 371, 385–389,	management, project. See project management
468–470, 489	management, requirements. See requirements
defined, 600	management
design, 374	management commitment to excellent
requirements development, 13, 17	requirements, signs of 521–522
specifying requirements for, 46, 47	market requirements document (MRD), 81. See also
	vision and scope document
J	Martin, James, 247
	mean time between failures (MTBF), 267, 274
Joint Application Design (JAD), 49	mean time to repair (MTTR), 267
	measuring
K	change activity, 483–484
	requirements management effort, 467–468
Kanban. See agile development	metadata, 433
key performance indicator model (KPIM), 397, 423–426	metrics
key performance indicators (KPIs), 425, 533–535	business performance, 424–426
knowledge, business analyst role, 68–71	key performance indicators, 425, 533–535
knowledge, good practices around, 54–55	process improvement, 533–535
Koopman, Philip, 448, 452	project size, 370
Kudish, Joseph, 442–443	requirements change activity, 483–484
	requirements process improvements, 533–535
L	success, 78, 85–86
labeling requirements, 186–188	Miller, Roxanne, 266–267
latency, 447	minimum marketable feature (MMF), 389
Lauesen, Soren, 267	missing requirements, identifying, 141–142, 222, 225,
Lavi, Johan, 442–443	227, 236, 238, 346 mitigation rick 530, 541, 542
Lawrence, Brian, 6	mitigation, risk, 539, 541–542
lean software development. See agile development	mock-ups, 300, 342, 600. <i>See also</i> prototypes models
learning curve, process improvement efforts, 529–530	agile projects, 243–244
Leffingwell, Dean, 348	business analyst role, 67
legacy systems. See also enhancement projects; also	business analytics projects, 433
replacement projects	business objectives models, 86, 598
business rules and, 177	business process automation, 422–424
requirements reuse, 357–358	business process model and notation (BPMN), 422
levels and types of requirements, 7–13	business rules, discovering, 177
Leveson, Nancy, 452	context diagrams, 92–93, 598
life cycles, development, 46–47, 330. See also agile	customer comments, use of, 223–224
development; also waterfall development	DAR (display-action-response) model, 375–377
listening skills, 65	data flow diagrams, 226–230, 598
localization requirements, 10, 198	data relationship modeling, 245–248

moderator, inspection team role

models, continued risk management, 543 decision tables and decision trees, 239-240, specifications, good practices, 52 598-599 non-human users, 104 dialog maps, 235-238, 599 normal flow, use cases, 152-153, 155-156, 600 ecosystem maps, 95, 599 numbering requirements, SRS documents, 186-188 embedded projects, 441-446 enhancement and replacement projects, 395, 0 400-401 entity-relationship diagrams, 245-248, 599 object state models, 226 event-response tables, 240–242, 599 objectives, business feature trees, 95-96, 599 business objectives model, 86, 598 good practices, 51 business objectives, defined, 598 missing requirements, identifying, 141-142, 222, completion decisions and, 99 225, 227, 236, 238, 346 success metrics, 85-86 outsourced projects, 417-418 vision and scope document, 84-87 overview of, 222-223 observational skills, 66 real-time projects, 441-446 observations, requirements elicitation, 125-126 requirements elicitation, 122, 131-132 on-site customer, 25, 115-116 scope representation techniques, 92-96 operating environment, SRS document, 193 selection of appropriate, 225-226 operational profile, 287, 409, 600 simulations, good practices, 53 organization chart analysis, 105 SRS document, 199 organizational culture state tables, 232-234, 602 creating respect for requirements, 36-37 state-transition diagrams, 232-234, 602 process improvement fundamentals, 522-524 swimlane diagrams, 230-231, 602 requirements tools and, 513 tools for drawing, 506 resistance to change, 521-522 UML diagrams, 243 organizational policies. See business rules moderator, inspection team role, 334, 336, 338 out-of-scope requirements, 78, 90, 97 modifiability requirements, 282-283, 408 outsourced projects modifiable requirements, 206 acceptance criteria, 420 MoSCoW prioritization, 320-321 acquirer-supplier interactions, 418-419 change management, 419 level of requirements detail, 416-417 N overview of, 415-416 NAH (not applicable here), 362 navigation map, 235. See also dialog maps necessary requirements, 204 P negative requirements, clarifying, 216 NIH (not invented here), 362 packaged solution projects nonfunctional requirements, 261–294. See also common challenges, 413-414 constraints; also external interface configuration requirements, 412 costs, 406, 408-409 requirements; also quality attributes agile projects, 293-294 evaluating candidates, 408-409 COTS projects, 208 extension requirements, 412 defined, 7, 10-11, 600 identifying requirements, 406-410 packaged solution projects, 208 implementation requirements, 411-413 real-time and embedded systems, 449-453 integration requirements, 412 requirement levels and types, 7-13 overview, 405-406 requirements traceability, 497–498 solution selection, 406, 408-409

project requirements, vs. product requirements

pairwise comparisons for prioritization, 264–265, 318	prioritization. See priorities, setting of
paper prototypes, 301–303, 600	priority, as a requirement attribute, 319, 462
parking lots, 123	problem reports as source of requirements, 49
passaround review, 332–333	procedure, defined, 530, 600
peer reviews. See also inspections	process assets, 530-533, 600
challenges, 340–342	process description, defined, 531
defect checklist for requirements, 338-339	process flows, 225, 423, 425, 600
defined, 600	process improvement action plan, 527–528
during elicitation, 160–161	process improvement. See requirements process
good practices, 52	improvement
outsourced projects, 418	process, defined, 600
review process, 332–338	product backlog, 387, 406, 468–470, 597
tips for performing, 339–340	product champions, 109–114, 117, 601
performance. See also quality attributes	product features. See features
efficiency requirements, 281–282	product line, 352, 356–357
enhancement and replacement projects, 397	product owner, 63, 71–72, 115–116, 386, 391, 601
packaged solution projects, 408	product requirements vs. project requirements,
real-time and embedded systems, 449–453	14–15
requirements, 266, 272–273, 408, 449, 593	product vision, 78–79, 87–88, 577, 603
SRS document, 197–198	product, defined, 4, 600
timing requirements, real-time systems, 447–449	product-centric strategy, 16
personas, user, 107–108	project charter, 81. See also vision and scope
pilot, defined, 600	document
pilots, process improvement, 526, 528–529	project management. See also good practices; also
plan, defined, 530	project planning; also risk management
Planguage, 226, 266–267, 287–288	collaborative teams, creating, 72–73
defined, 600	good practices for, 56–57
policies, company. See business rules	outsourced projects, 418–419
policy, defined, 530	reaching agreement on requirements, 38-41
portability requirements, 283–284	requirement process improvement and, 518-520
postconditions, use cases, 151, 156, 158–159	stakeholder analysis, 27–29
defined, 600	project manager, as business analyst, 70
preconditions, use cases, 151, 156, 158–159, 600	project planning. See also project management
predictability, timing requirements, 448	designing and coding, 373–377
primary actor, 148	estimating project size and effort, 370-372
primitive data elements, 250. See also data dictionary	estimating requirements effort, 366–369
priorities, setting of	good practices, 56-57, 379-380
agile projects, 387	outsourced projects, 418–419
business analytics projects, 430–431	overview of, 365–366
enhancement and replacement projects,	requirements and, 519
396–397	requirements effort, estimating, 366–369
importance of, 313–315	risk management, 543, 545
prioritization, defined, 600	scheduling, requirements and, 372
project, 91–92	scope creep, managing, 472–473
quality attributes, 263–267	testing, 377–379
Quality Function Deployment (QFD), 322	tracking effort, 467–468
requirements prioritization procedure,	tracking requirements status, 464-466
322–327, 532	project priorities, 91–92. See also priorities, setting of
risk factors, 544	project requirements, vs. product requirements,
strategies and techniques for, 315-322	14–15

project scope

project scope. See	e also change management; also	tools for creating, 505
project	planning; also vision and scope	user interfaces, 189-190, 226
docum	ent	vertical prototype, defined, 298, 603
agile projects	s, change management, 389	working with, 303–306
	implied requirements, 140–141	Pugh, Ken, 348
	ol policies, 474	
completion d	•	
defined, 79, 6		
	project, 13, 139–140	Q
	ood practices, 48–49	QFD. See quality function deployment
	t and replacement projects,	quality assurance. See also testing
396–39		nonfunctional requirements, defined, 10
	fort, 370–372	requirements reuse, 364
good practic		software requirements specification (SRS), 9
	nd defining requirements, 78–81	quality attributes. See also performance
outsourced p	= :	agile projects, 293–294
	lution projects, 406–410	availability, 267–269, 594
	n and, 78–80	constraints on, 291–292
	agement good practices, 56–57	customer input, 137
	s baseline, 459–460	defined, 7, 10, 261–263, 601
•	s elicitation, 122–123	defining, overview, 267
	20–21, 472–473, 602	efficiency, 281–282, 450
	gement, 97–98	embedded systems, 449–453
	entation techniques, 92–96	enhancement and replacement projects, 395
	ing change management	identifying and prioritizing, 263–267
	ms, 572–574	implementation of, 290–291
•	ope document, overview,	installability, 269–270
81–83		integrity, 270–271, 408
vision and sc	ope document, sample, 576–580	interoperability, 271–272, 408
	requirements and, 519	modifiability, 282–283, 408
	prototypes, 297–298, 300, 342, 601	overview of, 261–263
prototypes	7 7 7	packaged solution projects, 408
dashboard re	eporting, 258	performance, 266, 272–273, 408, 449, 593
defined, 601	· · · · · · · · · · · · · · · · · · ·	Planguage, 287–288
	ototype, 302–303	prioritizing, 264–265
	t and replacement projects, 395	real-time systems, 449–453
evaluating, 3		reliability, 274–275, 450
	prototype, 599, 299-300	requirements traceability, 497–498
good practic		reusability, 284–285
	ototype, defined, 297, 600	robustness, 275–276, 450, 594
mock-up, 297		safety, 276–277, 452, 593
•	projects, 417–418	scalability, 285–286
overview of,		security, 277–279, 408, 452–453, 593
	ype, 301–302, 600	SRS document, 197–198
	cept, 298, 601	SRS document, sample, 593–594
real-time pro	•	timing requirements, real-time systems,
	ecifications, 255	447–449
	validation and, 342	trade-offs, 288–290
risks of, 307–		usability, 279–281, 453, 593
throwaway p	rototype, 298–299, 602–603	verifiability, 286–287, 453, 593

requirements management

Quality Function Deployment (QFD), 322 quality of service requirements. <i>See</i> quality attributes questionnaires, good practices, 49, 127	Requirements Bill of Rights for customers, 30–33 requirements development. <i>See also</i> analysis, requirements; also elicitation, requirements; also specification,		
R	requirements; also validation, requirements		
rank ordering, prioritization, 318 Rational Unified Process, 47	common problems, 19–22 defined, 15, 601		
rationale, as a requirements attribute, 462, 463	overview, 15–17		
reader, inspection team role, 335, 337	process assets for, 531–532		
real-time systems projects	process framework for, 45–47		
defined, 601	requirements management, boundary between, 18		
interfaces, 446–447	tools for, 503–506		
modeling, 441–446	requirements document. See software requirements		
overview, 439, 453–454	specification (SRS)		
quality attributes, 449–453	requirements elicitation. See elicitation, requirements		
system requirements, architecture, and	requirements engineer. See business analyst (BA)		
allocation, 440–441	requirements engineering		
timing requirements, 447–449	common problems, 19–22		
recorder, inspection team role, 335	defined, 15, 601		
recoverability, 275–276	framework for, 45–47		
reengineering project. See replacement projects	process assets for, 530–533		
regulations, government. See business rules	requirements development, 15		
relationship, 247	requirements management, 17–19		
reliability requirements, 274–275, 450	subdisciplines of, 15		
repeating group, data elements, 251. See also data	tools for, 503-514		
dictionary	requirements levels and types, 7–13		
replacement projects	requirements management. See also change		
adoption of new system, 401–402	management; also tracing, requirements		
iteration and, 402–403	agile projects, 468–470		
lack of existing documentation, 398-401	baselining, 459–460		
overview of, 393–394	common problems, 19–22		
prioritizing using business objectives, 396–397	defined, 17–18, 458, 601		
requirements techniques, 394–395	good practices, 53–54		
reports. See also business analytics projects	measuring effort, 467–468		
business analytics projects, 431–432	overview, 15, 17–19, 46–47, 470		
dashboard reporting, 257–258	process assets for, 531–533		
enhancement and replacement projects, 395	process overview, 457–459		
report layouts, 225	product backlog, 387		
specifications for, 252–256	project planning estimates, 366–372		
SRS document, 195, 591	requirements attributes, 462–463		
representation techniques, 212–213	requirements development, boundary between, 18		
requirement, defined, 5–6, 601	requirements repositories, 359–360		
requirement attributes, 462–463, 51, 54, 601	resolving issues, 466–467		
requirement pattern, defined, 601	risk factors, 546		
requirements allocation procedure, 532, 601	tools for, 503–510		
requirements analysis. See analysis, requirements	tools, selecting and using, 510–513		
requirements analyst. See business analyst (BA)	tracking status, 464–466		
Requirements Bill of Responsibilities for customers,	troubleshooting problems, 571		
30, 33–36	version control, 460–462		

requirements manager

requirements manager. See business analyst (BA)	specification issues, 569–570
requirements mapping matrix, 495	validation issues, 570-571
requirements practices self-assessment, 551–557	response time, 266, 287–288
requirements prioritization procedure, 532	retrospective, 337, 601
requirements process improvement	reusability requirements, 284–285
action planning for, 527–528	reuse. See requirements, reuse of
assessment of current practices, 526–527, 551–557	reviewing requirements. See peer reviews
fundamentals of, 522–524	rework, 19, 521, 534
learning curve, 529–530	risk, 537, 602
management commitment to, 522	risk management
metrics for, 533–535	documenting project risks, 539–541
overview, 517–520	overview, 537–539, 546
process assets, 530–533	planning for, 542
process improvement cycle, 526–530	requirements analysis, 544
resistance to change, 521–522	requirements elicitation, 543–544
road map for, 535	requirements management, 546
root cause analysis, 524–526	requirements specification, 545
requirements review checklist, 338–339, 532	requirements validation, 545
requirements specification. See specification,	risk assessment, 539
requirements; also software requirements	risk avoidance, 539
specification (SRS)	risk mitigation, 539, 541–542
requirements status tracking procedure, 532	risks, business, 88, 577
requirements traceability matrix, 54, 495–498, 601.	risks, technical, and requirements prioritization,
See also tracing, requirements	322–323, 325–326
requirements tracing. See tracing, requirements	road map, for process improvement, 535
requirements validation. See validation, requirements	Robertson, James, 267
requirements, characteristics of excellent, 203–207	Robertson, Suzanne, 267
requirements, reuse of	robustness requirements, 275–276, 450–452, 594
benefits of, 351–352	roles and permissions matrix, 171–172
common scenarios for, 356–358	root cause analysis, 524–526, 602
defined, 602	Rothman, Johanna, 326
dimensions of, 352–355	Royce, Winston, 384
good practices for, 360–364	Noyee, Willstoll, 304
quality attributes, reusability, 284–285	
requirement patterns, 358–359	S
tools for, 359–360, 508	SaaS. See software as a service
	safety requirements, 276–277, 452, 593
tracing requirements, 495	sample documents
types of information to reuse, 355–356	business rules, 595
requirements, troubleshooting problems with	software requirements specification (SRS), 584–594
analysis issues, 567–569	•
barriers to solution implementation, 560	use cases, 581–583
change management issues, 572–574	vision and scope document, 576–580
communication issues, 564	Sawyer, Pete, 6
elicitation issues, 565–566	scalability requirements, 285–286, 290–291
overview, 559	scenarios, 149, 602
planning issues, 562–564	schedule. See project planning
process issues, 561–562	scope creep, 20–21, 472–473
product issues, 562	scope, project. See also change management; also
requirements management issues, 571	product vision; also project planning; also
signs of problems, 559–560	vision and scope document

stakeholders

agile projects, change management, 389	software design, requirements and, 373–377
change control policies, 474	software development life cycle, defined, 602
completion decisions, 99	software interfaces, SRS document, 197, 592–593.
defined, 79, 602	See also interfaces
defining for project, 13, 139–140	software process improvement. See requirements
elicitation, good practices, 48–49	process improvement
enhancement and replacement projects, 396–397	software requirements
estimating effort, 370–372	defined, 5–6
good practices, 53–54	deriving from system requirements, 440–441
identifying and defining requirements, 78–81	levels and types, 7–13
outsourced projects, 419	Software Requirements Bill of Responsibilities for
packaged solution projects, 406–410	customers, 30, 33–36
project management good practices, 56–57	Software Requirements Bill of Rights for customers,
requirements baseline, 459–460	30–33
requirements elicitation, 122–123	software requirements specification (SRS). See also
requirements process improvement, 519	documenting requirements
risk management, 543–544	audiences for, 184
scope creep, defined, 602	defined, 9, 183, 602
scope management, 20–22, 97–98, 472–473	labeling requirements, 186–188
scope representation techniques, 92–96	lack of, on enhancement and replacement
vision and scope document, overview, 81–83, 532	projects, 398–401
vision and scope document, sample, 576–580	outsourced projects, 416–417
Scrum. See agile development	overview, 13, 183–186, 532
secondary actor, 148	product vs. project requirements, 14–15
secondary scenarios, 152–153	requirements baseline, 459–460
security	requirements traceability matrix, 495–498
data integrity requirements, 270–271	sample document, 584–594
packaged solution projects, 408	template for, 190–199
real-time and embedded systems, 452–453	user classes, 106
requirements for, 277–279, 408, 452–453, 593	user interfaces and, 189–190, 196–197
requirements reuse, 355–356	solution ideas, customer input, 138
SRS document, 198	solution, defined, 602
self-assessment, current requirements practices,	Sommerville, Ian, 6
551–557	specification, requirements. See also software
shall, as keyword in requirements, 9, 209	requirements specification (SRS)
sign-off, 39–41. See also baseline, requirements	agile projects, 201–202
signal events	defined, 602
defined, 241	good practices summary chart, 44
event-response tables, 240–242	good practices, 51–52
identifying, 48–49	requirements development framework, 45-47
simulations. See also prototypes	requirements development, 15, 17
good practices, 53	risk factors, 545
mock-ups and proofs of concept, 297-298	troubleshooting problems, 569
user interfaces, 189–190	SRS. See software requirements specification (SRS)
skill development, good practices, 54–55	stakeholder, defined, 602
SMART, 266, 347	stakeholders. See also customers; and also users
soft real-time systems, 439. See also real-time	business context, vision and scope document,
systems projects	90–92
software as a service (SaaS) projects. See packaged	decision makers, identifying, 38
solution projects	elicitation session, preparing for, 131

standards, industry

stakeholders. See also customers; also users,	system state models, 226
continued	system testing, requirements and, 519
knowledge and training, good practices, 54–55	
list of potential, 28	
overlooked, 22	Т
reaching agreement on requirements, 38-41	•
Requirements Bill of Responsibilities for customers,	taxonomy, business rules, 169
30, 33–36	TBD (to be determined), 206, 208, 216, 221, 602
Requirements Bill of Rights for customers, 30–33	team building, 72–73
requirements process improvement, 520	templates
resistance to change, 521–522	change control board charter, 481, 533
stakeholder analysis, 27–29	change control process, 475–479
standards, industry. See business rules	change impact analysis, 488
state diagrams, 243	defined, 602
state machine diagrams, 232–234, 602	functional requirements, 207–208
state tables, 226, 232–234, 602	interface specification document, 446–447
statechart diagrams, 443	project risk documentation, 539–541
state-transition diagrams, 51, 226, 232–234,	reporting specifications, 255–256
442–443, 594, 602	requirement patterns, 358–359
status tracking, requirements, 457–459, 464–466,	software requirements specification (SRS),
469–470, 532	190–199, 532
story points, 325, 370, 469	tips for using, 82–83
storyboards, 226, 301–303	use case, 146, 532
straw man models, 122, 132	user story, 145
structure, data, 250. See also data dictionary	vision and scope document, 81–83, 532
subject matter expert, 62, 70–71, 110, 602	vision statement, 87
success metrics, 85–86, 577	temporal events
supportability requirements. See modifiability	defined, 241
requirements	event-response tables, 241–242
surveys, good practices, 49	identifying, 48–49
survivability, 275	terminators, context diagrams, 92–93. See also
swimlane diagrams	external entities
business process automation projects, 423	terminology, good practices, 55, 364
business process flow, 225	testability. See verifiability
defined, 230, 602	testing
enhancement and replacement projects, 400-401	acceptance criteria, 347–349
overview of, 230–231	creating validation tests, 342–347
system external interfaces, 225	dialog maps and, 344–347
user task descriptions, 226	enhancement and replacement projects, 400-401
system, defined, 9–10, 439, 602	fit criteria, 267
system analyst. See business analyst (BA)	outsourced projects, 416, 420
system interface analysis, 127–128, 225	packaged solution projects, 408–409
system requirements	project planning and, 365–366, 377–379
allocation, 9–10, 440–441	prototype evaluations, 306–307
architecture design, project planning and, 373–374	requirements process improvement, 518–520
defined, 7, 9–10, 602	requirements reuse and, 362
embedded and real-time systems projects,	software requirements specification (SRS), 9
440–441	tracing requirements to tests, 495
partitioning of, 440–441	troubleshooting issues, 570
system requirements specification, 440	use cases and functional requirements, 163

use cases and user stories, 146–147	process issues, 561–562
use cases and, 160-161, 346-348	product issues, 562
validating use cases, 160–161	requirements management issues, 571
validation, good practices, 52–53	signs of requirements problems, 559–560
verifiability requirements, 286–287	specification issues, 569–570
textual tags, requirement labeling, 187–188	validation issues, 570–571
three-level scale, prioritization, 319–320	
throwaway prototypes, 298–300, 602. See also	U
prototypes	U
time-based events. See temporal events	understandability requirements. See modifiability
timeboxed development, 98–99. See also agile	requirements
development	UML diagrams, 243
timeboxing discussions, workshops, 124	Unified Modeling Language (UML), 148–149, 232,
timing requirements, on embedded and other	243, 445–446, 603
real-time systems, 447–449	usability. See also quality attributes
to be determined. See TBD	embedded systems, 453
tools for requirements engineering	packaged solution projects, 408
overview, 503–505	prototype evaluations, 306–307
requirements development tools, 505–506	requirements, 279–281
requirements management tools, 506–510	SRS document, 197–198
selecting and using, 510–513	usage-centric strategy, 16
traceable requirements, 206	usage scenarios, 149
tracing requirements	use cases. See also user requirements
allocated requirements, 441	actors and roles, 147–148
defined, 603	benefits of, 164–165
levels and types, 7–13	business rules and, 156–157
missing requirements, identifying, 141–142, 222,	chaining together, 156
225, 227, 236, 238, 346	defined, 144, 603
motivations for, 494-495, 500-501	diagrams, 148–149
overview, 491–493	elements of, 149–150
packaged solution projects, 407, 410	eliciting use cases, 158–160
procedure for, 499–501, 533	enhancement and replacement projects, 400–401
requirements management overview, 457–459	extend and include relationships, 155–156
requirements traceability matrix, 495–498	functional requirements and, 161–163
tools for, 498–499	identifying, 157–158
traceability data, 400	labeling conventions, 151
traceability table, 495	normal flow, alternative flows, and exceptions,
tracking changes, 461–462, 474	152–153
tracking effort on requirements activities, 467–468	overview, 9, 143–147
tracking requirements status, 458, 464–466, 469	pre- and postconditions, 151, 156
training and skills development, 54–55, 68–71	sample document, 581–583
transition requirements, 14, 22, 402	setting priorities, 50
troubleshooting	template for, 146, 150, 532
analysis issues, 567–569	testing and, 144, 146–147, 343–344, 347
barriers to implementing solutions, 560	traps to avoid, 163–164
change management issues, 572–574	usage scenarios and, 149
communication issues, 564	use case diagrams, 148, 243, 395, 603
elicitation issues, 565–566	user stories and, 144–147, 152–153
overview, 559	users and actors, 147–148
planning issues, 562–564	validating, 160–161

user acceptance testing

	user, defined, 603	features and, 388–389
	user acceptance testing, 377–379	overview, 143-147, 388-389
	user classes, defined, 603. See also user analysis	quality attributes, agile projects, 293–294
	user documentation, requirements and, 519–520	setting and changing priorities, 50, 314, 489
	user goals. See user requirements	use cases and, 144–147, 152–153
	user interfaces	user requirements, 9
	analyzing, good practices, 51	user task models, 226
	architecture diagrams, 445–446	users. See also customers; also stakeholders
	control descriptions, 226	agile projects and, 115–116
	customer input, 137	classifying users, 102–104
	design of, requirements and, 375–377	conflicting requirements, resolution of, 116–117
	dialog maps, 235–238	customer comments, use in models, 223–224
	embedded projects, 446-447, 453	enhancement and replacement projects, 395
	flow, 235	importance of, 101–102
	interface specification document, 447	product champions, 109–114
	mock-ups, 297–298	SRS document, 193
	models for, 226	user classes, identifying, 105–107
	prototypes, 50	user observations, 125–126
	real-time projects, 446–447, 453	user personas, 107–108
	requirements analysis, 128	user representatives, 108–109
	SRS and, 189-190, 196-197	
	SRS document, sample, 592-593	V
	user interface analysis, 128	V
	wireframe prototype, 299	V model of software development, 330
-	user involvement in requirements, 101–116	validation, requirements. See also testing
-	user requirements. See also use cases; also user	acceptance criteria, 347–349
	stories	business analyst role, 64
	business analytics projects, 431–432	defect checklist for requirements reviews,
	business process automation requirements,	338–339
	423–424	defined, 331, 603
	customer input, 136	good practices, 44, 52–53
	defined, 7, 9, 603	inspections, 332–338
	elicitation, good practices, 48-49	outsourced projects, 420
	packaged solution projects, 406–407	overview of, 329–331
	requirement levels and types, 7–13	packaged solution projects, 408–409
	requirements development, 16–17	peer reviews, 332–342
	stakeholder analysis, 28–29	prototyping requirements, 342
	techniques for identifying, overview, 143–144	requirements development, 15, 17, 45–47
	user requirements document, 13, 400–401	requirements review tips and challenges, 339–342
-	user role. See actor	requirements testing, 342–347
-	user stories. See also use cases; also user	reviewing requirements, 332–342
	requirements	risk factors, 545
	agile projects, 199–201, 386–389, 489	testing requirements, 342–347
	defined, 145, 603	troubleshooting problems, 570
	enhancement and replacement projects, 395,	use cases, 160–161
	400–401	verifiability requirements, 286–287
	epics and, 388–389	verifiable requirements, 205

verification, defined, 331, 603. See also validation version control good practices, 53 overview of, 460-462 requirements management tools, 506-510 requirements management, overview, 457-459 vertical prototype, 298, 603. See also prototypes vision and scope document agile projects, 98-99 business context, 90-92 business requirements, 83-88 defined, 8, 81, 603 deliverables, 13 good practices, 51-52 overview, 81-83 sample document, 576-580 scope and limitations section, 88-90 template for, 81-83, 532 vision statement, 87-88, 577 vision, product, 78-79, 603 vision statement, 87-88, 577 visual representations. See models

voice of the user, 101, 108, 109 von Halle, Barbara, 177



walkthrough, 332–333
waterfall development, defined, 384, 603
waterfall development, limitations of, 384–385
Weinberg, Gerald, 105
Wiegers, Karl, 78, 225, 339, 366, 467
wireframe, 299, 603. See also prototypes
Withall, Stephen, 267, 358
work product, defined, 603
workshops
good practices, 49
requirements elicitation, 122–125
writing requirements documents, 203–220
writing style, requirements documentation, 207–211



Young, Ralph, 61

About the authors



KARL WIEGERS is principal consultant with Process Impact, a software process consulting and education company in Portland, Oregon. His interests include requirements engineering, peer reviews, project management, and process improvement. Previously, he spent 18 years at Eastman Kodak Company as a photographic research scientist, software developer, software manager, and software process and quality improvement leader. Karl received a PhD degree in organic chemistry from the University of Illinois. When he's not on the computer, Karl enjoys wine tasting, playing

quitar, writing and recording songs, and doing volunteer work.

Karl is the author of numerous books and articles on software development, chemistry, self-help, and military history. His books include the two previous editions of Software Requirements (Microsoft Press, 1999 and 2003), More About Software Requirements (Microsoft Press, 2006), Practical Project Initiation (Microsoft Press, 2007), Peer Reviews in Software (Addison-Wesley, 2002), and Creating a Software Engineering Culture (Dorset House Publishing, 1996). He is also the author of a memoir of life lessons, Pearls from Sand (Morgan James Publishing, 2011). Karl has served on the editorial board for IEEE Software magazine and as a contributing editor for Software Development magazine. He has delivered more than 300 seminars and training courses on software requirements. You can reach Karl at www.processimpact .com and www.karlwiegers.com. (Photo credit: Emily Down, Jama Software)



JOY BEATTY is a vice president at Seilevel, a professional services and training company in Austin, Texas, that helps redefine the way customers create software requirements. With 15 years of experience in business analysis, Joy evolves new methods and helps customers implement best practices that improve requirements elicitation and modeling. She assists Fortune 500 companies as they build business analysis centers of excellence. Joy has provided training to thousands of business analysts and is a

Certified Business Analysis Professional (CBAP). Joy graduated from Purdue University with BS degrees in both computer science and mathematics. Joy's passions beyond requirements include rowing, swimming, and being outside with her family.

Joy is actively involved as a leader in the requirements community. She has worked with the International Institute of Business Analysis (IIBA) on *A Guide to the Business Analysis Body of Knowledge (BABOK Guide)*. Additionally, she writes about requirements methodologies in journals, white papers, and blog posts and presents at requirements-related conferences. She also co-authored *Visual Models for Software Requirements* (Microsoft Press, 2012). Joy can be reached at *www.seilevel.com* and *joy.beatty@seilevel.com*.



Tell us what you think!

Was it useful? Did it teach you what you wanted to learn? Was there room for improvement?

Let us know at http://aka.ms/tellpress

Your feedback goes directly to the staff at Microsoft Press, and we read every one of your responses. Thanks in advance!

