

AGILE Application Lifecycle Management

USING DEVOPS TO DRIVE PROCESS IMPROVEMENT



BOB AIELLO LESLIE SACHS

FREE SAMPLE CHAPTER

SHARE WITH OTHERS












Agile Application Lifecycle Management



Agile Application Lifecycle Management

Using DevOps to Drive Process Improvement

Bob Aiello and Leslie Sachs

Many of the designations used by manufacturers and sellers to distinguish their products are claimed as trademarks. Where those designations appear in this book, and the publisher was aware of a trademark claim, the designations have been printed with initial capital letters or in all capitals.

The authors and publisher have taken care in the preparation of this book, but make no expressed or implied warranty of any kind and assume no responsibility for errors or omissions. No liability is assumed for incidental or consequential damages in connection with or arising out of the use of the information or programs contained herein.

For information about buying this title in bulk quantities, or for special sales opportunities (which may include electronic versions; custom cover designs; and content particular to your business, training goals, marketing focus, or branding interests), please contact our corporate sales department at corpsales@pearsoned.com or (800) 382-3419.

For government sales inquiries, please contact governmentsales@pearsoned.com.

For questions about sales outside the U.S., please contact intlcs@pearson.com.

Visit us on the Web: informit.com/aw

Library of Congress Control Number: 2016936588

Copyright © 2016 Pearson Education, Inc.

All rights reserved. Printed in the United States of America. This publication is protected by copyright, and permission must be obtained from the publisher prior to any prohibited reproduction, storage in a retrieval system, or transmission in any form or by any means, electronic, mechanical, photocopying, recording, or likewise. For information regarding permissions, request forms and the appropriate contacts within the Pearson Education Global Rights & Permissions Department, please visit www.pearsoned.com/permissions/.

ISBN-13: 978-0-321-77410-1 ISBN-10: 0-321-77410-8

Text printed in the United States on recycled paper at RR Donnelley in Crawfordsville, Indiana. First printing, June 2016


In loving memory of:

Bob's mother and grandmother, two exceptional women who encouraged him to embrace all of life's challenges and develop an inner compass for the surest path forward,

and

IT expert and dear friend, Ben Weatherall, a pillar in the CM community who was always eager to share his best practices and tirelessly promoted the value of a modified agile-scrum development methodology. As an editor, I appreciated and chuckled along with our readers at the many zany characters he would weave into his articles for CM Crossroads. He was proud of his involvement with both professional associations, such as the IEEE and ASEE (Association of Software Engineering Excellence—The SEI's Dallas-based SPIN Affiliate), and social and charitable organizations. An enthusiastic resident of his Fort Worth, Texas, community, Ben was an active participant in his local Shriners' "Car-vettes" group and could be counted on to lend a hand whenever their presence was requested at an event. Ben was a man of deep faith and, over the years, we had many engaging discussions about matters much more significant than configuration management.

Each of these three individuals was dedicated to balancing a strong work ethic with an equal commitment to their personal relationships; we cherish their legacy.



Contents

Preface	xxiii
Acknowledgments	xxxix
About the Authors	xli
PART I DEFINING THE PROCESS	1
Chapter 1 Introducing Application Lifecycle Management Method	ology3
1.1 Goals of Application Lifecycle Management	4
1.2 Why Is ALM Important?	5
1.3 Where Do I Start?	7
1.4 What Is Application Lifecycle Management?	8
1.4.1 Remember the SDLC?	10
1.4.2 Business Focus	11
1.4.3 Agile or Not?	15
1.4.4 Mature Process or Fluid?	16
1.4.5 Rapid Iterative Development	17
1.4.6 Core Configuration Management Best Practices	s17
1.4.7 Automation	21
1.4.8 Continuous Integration	21
1.4.9 Continuous Deployment	22
1.4.10 Change Management	22
1.4.11 IT Operations	22
1.4.12 DevOps	
1.4.13 Retrospectives	
1.4.14 IT Governance	
1.4.15 Audit and Regulatory Compliance	
1.4.16 ALM and the Cloud	24
1.4.17 Mainframe	25
1.4.18 Integration across the Enterprise	
1.4.19 Quality Assurance and Testing	25
1.4.20 Role of Personality	
1.5 Conclusion	26
References	26

Chapter 2	Defining the Software Development Process	27
2.1	Goals of Defining the Software Development Process	27
2.2	2 Why Is Defining the Software Development	
	Process Important?	28
2.3	3 Where Do I Start?	29
2.4	Explaining the Software Development Lifecycle	29
2.5	Systems versus Software Development Lifecycle	32
2.6	Defining Requirements	32
	2.6.1 Managing Complexity and Change	33
	2.6.2 Validity of Requirements	34
	2.6.3 Testing Requirements	35
	2.6.4 Functional Requirements	35
	2.6.5 Nonfunctional Requirements	36
	2.6.6 Epics and Stories	36
	2.6.7 Planning for Changing Requirements	36
	2.6.8 Workflow for Defining Requirements	37
2.7	7 Test-Driven Development	37
2.8	B Designing Systems	37
2.9	Software Development	38
2.1	0 Testing	38
	2.10.1 Testing the Application	39
	2.10.2 Testing the Process Itself	39
2.1	1 Continuous Integration	40
	2 Continuous Delivery and Deployment	
2.1	3 Defining Phases of the Lifecycle	41
2.1	4 Documentation Required	42
	5 DevOps	
2.1	6 Communicating with All Stakeholders	44
2.1	7 Production Support	45
	8 Maintenance and Bugfixes	
	9 Lifecycle in the Beginning	
	20 Maintenance of the Lifecycle	
	21 Creating the Knowledge Base	
	22 Continuous Improvement	
2.2	23 Conclusion	48

Chapter 3 Agile Application Lifecycle Management	49
3.1 Goals of Agile Application Lifecycle Management	49
3.2 Why Is Agile ALM Important?	
3.3 Where Do I Start?	50
3.4 Understanding the Paradigm Shift	51
3.5 Rapid Iterative Development	52
3.6 Remember RAD?	53
3.7 Focus on 12 Agile Principles	54
3.8 Agile Manifesto	56
3.9 Fixed Timebox Sprints	57
3.10 Customer Collaboration	58
3.11 Requirements	59
3.12 Documentation	
3.13 Conclusion	60
Chapter 4 Agile Process Maturity	61
4.1 Goals of Agile Process Maturity	62
4.2 Why Is Agile Process Improvement Important?	62
4.3 Where Do I Start?	63
4.4 Understanding Agile Process Maturity	64
4.4.1 Adherence to the Principles	65
4.4.2 Repeatable Process	66
4.4.3 Scalability (Scrum of Scrums)	66
4.4.4 Comprehensive (Items on the Right)	66
4.4.5 Transparency and Traceability	67
4.4.6 IT Governance	67
4.4.7 Coexistence with Non-agile Projects	68
4.4.8 Harmonization with Standards and Frameworks	68
4.4.9 Following a Plan	68
4.4.10 Continuous Process Improvement	69
4.5 Applying the Principles	69
4.6 Recognition by the Agile Community	70
4.7 Consensus within the Agile Community	
4.8 What Agile Process Maturity Is Not	
4.9 What Does an Immature Agile Process Look Like?	
4.10 Problems with Agile	72

	4.11 Waterfall Pitfalls	73
	4.11.1 Mired in Process	74
	4.11.2 Pretending to Follow the Process	74
	4.12 The Items on the Right	75
	4.12.1 Adjusting Ceremony	75
	4.13 Agile Coexisting with Non-Agile	75
	4.14 IT Governance	75
	4.14.1 Providing Transparency	76
	4.15 ALM and the Agile Principles	76
	4.16 Agile as a Repeatable Process	76
	4.16.1 Scalability	77
	4.16.2 Delivering on Time and within Budget	77
	4.16.3 Quality	77
	4.17 Deming and Quality Management	77
	4.17.1 Testing versus Building Quality In	77
	4.17.2 Productivity	78
	4.18 Agile Maturity in the Enterprise	78
	4.18.1 Consistency across the Enterprise	78
	4.18.2 Marketing the New Approach	79
	4.19 Continuous Process Improvement	79
	4.19.1 Self-Correcting	79
	4.20 Measuring the ALM	79
	4.20.1 Project Management Office (PMO) Metrics	80
	4.21 Vendor Management	80
	4.22 Hardware Development	80
	4.22.1 Firmware	80
	4.23 Conclusion	81
Chapter	7 5 Rapid Iterative Development	83
•	5.1 Goals of Rapid Iterative Development	
	5.2 Why Is Rapid Iterative Development Important?	
	5.3 Where Do I Start?	
	5.4 The Development View	
	5.5 Controlled Isolation	
	5.6 Managing Complexity	
	5.7 Continuous Integration	
	5.8 It's All About (Technology) Risk	
	5.9 Taming Technology	
	5 6,	

5.10 Designing Architecture	87
5.11 Conclusion	
Further Reading	88
PART II AUTOMATING THE PROCESS	90
Chapter 6 Build Engineering in the ALM	
6.1 Goals of Build Engineering	
6.2 Why Is Build Engineering Important?	
6.3 Where Do I Start?	
6.4 Understanding the Build	
6.5 Automating the Application Build	
6.6 Creating the Secure Trusted Base	
6.7 Baselining	
6.8 Version Identification	
6.9 Compile Dependencies	
6.10 Build in the ALM	
6.11 The Independent Build	
6.12 Creating a Build Robot	
6.13 Building Quality In	
6.14 Implementing Unit Tests	100
6.15 Code Scans	100
6.16 Instrumenting the Code	101
6.17 Build Tools	101
6.18 Conclusion	101
Chapter 7 Automating the Agile ALM	103
7.1 Goals of Automating the Agile ALM	103
7.2 Why Automating the ALM Is Important	103
7.3 Where Do I Start?	104
7.4 Tools	104
7.4.1 Do Tools Matter?	105
7.4.2 Process over Tools	105
7.4.3 Understanding Tools in the Scope of ALM	105
7.4.4 Staying Tools Agnostic	
7.4.5 Commercial versus Open Source	
7.5 What Do I Do Today?	
7.6 Automating the Workflow	
7.7 Process Modeling Automation	

	7.8 Managing the Lifecycle with ALM	109
	7.9 Broad Scope of ALM Tools	109
	7.10 Achieving Seamless Integration	109
	7.11 Managing Requirements of the ALM	110
	7.12 Creating Epics and Stories	111
	7.13 Systems and Application Design	111
	7.14 Code Quality Instrumentation	111
	7.15 Testing the Lifecycle	112
	7.16 Test Case Management	112
	7.17 Test-Driven Development	113
	7.18 Environment Management	114
	7.18.1 Gold Copies	114
	7.19 Supporting the CMDB	115
	7.20 Driving DevOps	115
	7.21 Supporting Operations	116
	7.22 Help Desk	116
	7.23 Service Desk	117
	7.24 Incident Management	117
	7.25 Problem Escalation	117
	7.26 Project Management	118
	7.27 Planning the PMO	118
	7.28 Planning for Implementation	119
	7.29 Evaluating and Selecting the Right Tools	119
	7.30 Defining the Use Case	119
	7.31 Training Is Essential	120
	7.32 Vendor Relationships	120
	7.33 Keeping Tools Current	
	7.34 Conclusion	120
Chapter	8 Continuous Integration	121
	8.1 Goals of Continuous Integration	121
	8.2 Why Is Continuous Integration Important?	122
	8.3 Where Do I Start?	123
	8.4 Principles in Continuous Integration	123
	8.5 Challenges of Integration	123
	8.6 Commit Frequently	124
	8.7 Rebase and Build Before Commit	
	8.8 Merge Nightmares	125

	8.9 Smaller Units of Integration	126
	8.10 Frequent Integration Is Better	126
	8.10.1 Easier to Find Issues	126
	8.10.2 Easier to Fix Problems	126
	8.10.3 Fix Broken Builds	127
	8.11 Code Reviews	127
	8.12 Establishing a Build Farm	127
	8.12.1 Virtualization and Cloud Computing	128
	8.13 Preflight Builds	129
	8.14 Establishing the Build and Deploy Framework	129
	8.15 Establishing Traceability	130
	8.16 Better Communication	131
	8.17 Finger and Blame	133
	8.18 Is the Nightly Build Enough?	133
	8.19 Selecting the Right Tools	134
	8.19.1 Selecting the Right CI Server	134
	8.19.2 Selecting the Shared Repository	135
	8.20 Enterprise Continuous Integration	135
	8.21 Training and Support	136
	8.22 Deploy and Test	136
	8.23 Tuning the Process	137
	8.23.1 Getting Lean	137
	8.23.2 Interesting Builds	138
	8.24 CI Leads to Continuous Deployment	138
	8.25 Conclusion	138
Chapter	9 Continuous Delivery and Deployment	139
	9.1 Goals of Continuous Deployment	139
	9.2 Why Is Continuous Deployment Important?	140
	9.3 Where Do I Start?	141
	9.4 Establishing the Deployment Pipeline	141
	9.5 Rapid Incremental Deployment	143
	9.6 Minimize Risk	144
	9.7 Many Small Deployments Better than a Big Bang	145
	9.8 Practice the Deploy	
	9.9 Repeatable and Traceable	147
	9.10 Workflow Automation	148
	9.10.1 Kanban—Push versus Pull	148

9.11 Ergonomics of Deployments	150
9.12 Verification and Validation of the Deployment	150
9.13 Deployment and the Trusted Base	151
9.14 Deploy to Environments that Mirror Production	152
9.15 Assess and Manage Risk	
9.16 Dress Rehearsal and Walkthroughs	154
9.17 Imperfect Deployments	155
9.18 Always Have a Plan B	155
9.19 Smoke Test	156
9.20 Conclusion	157
PART III ESTABLISHING CONTROLS	
Chapter 10 Change Management	161
10.1 Goals of Change Management	161
10.2 Why Is Change Management Important?	
10.3 Where Do I Start?	163
10.4 Traceability for Compliance	164
10.5 Assess and Manage Risk	164
10.6 Communication	
10.7 Change in Application Lifecycle Management	
10.8 The Change Ecosystem	
10.9 QA and Testing	167
10.10 Monitoring Events	
10.11 Establishing the Command Center	169
10.12 When Incidents Occur	
10.13 Problems and Escalation	172
10.14 The Change Management Process	173
10.14.1 Entry/Exit Criteria	174
10.14.2 Post-Implementation	175
10.15 Preapproved Changes	175
10.16 Establishing the Change Management Function	176
10.16.1 Change Control Board	176
10.16.2 Change Advisory Board	
10.17 Change Control Topology	176
10.17.1 A Priori	
10.17.2 Gatekeeping	177
10.17.3 Configuration Control	178

10.17.4 Emergency Change Control	179
10.17.5 Process Change Control	179
10.17.6 E-change Control	179
10.17.7 Preapproved	180
10.18 Coordinating across the Platform	180
10.19 Coordinating across the Enterprise	180
10.20 Beware of Fiefdoms	181
10.21 Specialized Change Control	182
10.22 Vendor Change Control	182
10.23 SaaS Change Control	182
10.24 Continuous Process Improvement	183
10.25 Conclusion	184
Chapter 11 IT Operations	185
11.1 Goals of IT Operations	185
11.2 Why Is IT Operations Important?	
11.3 Where Do I Start?	
11.4 Monitoring the Environment	188
11.4.1 Events	188
11.4.2 Incidents	189
11.4.3 Problems	190
11.5 Production Support	191
11.6 Help Desk	192
11.6.1 Virtual Help Desks	193
11.6.2 Remote Work	194
11.6.3 Virtual World Help Desk	194
11.6.4 Developers on the Help Desk	195
11.7 IT Process Automation	195
11.7.1 Knowledge Management	195
11.8 Workflow Automation	196
11.9 Communication Planning	197
11.9.1 Silos within the Organization	197
11.10 Escalation	198
11.10.1 Level 1	198
11.10.2 Level 2	199
11.10.3 Level 3	199
11.11 DevOps	200

11.12 Continuo	ous Process Improvement	200
11.13 Utilizing	Standards and Frameworks	201
11.13.1	ITIL v3	201
11.13.2	Knowledge Management	204
11.13.3	ISACA Cobit	205
11.14 Business	and Product Management	205
11.15 Technica	l Management	206
11.16 IT Opera	tions Management	206
11.17 IT Opera	tions Controls	206
11.17.1	Facilities Management	207
11.18 Applicati	on Management	208
11.18.1	Middleware Support	208
11.18.2	Shared Services	208
11.19 Security	Operations	208
11.19.1	Center for Internet Security	209
11.19.2	Outsourcing	209
11.20 Cloud-Ba	sed Operations	209
11.20.1	Interfacing with Vendor Operations	209
11.21 Service D	9esk	210
11.21.1	Centralized	210
11.21.2	Virtual	211
11.21.3	Specialized	211
11.21.4	Vendor Escalation	211
11.22 Staffing t	he Service Desk	211
11.23 Incidents	and Problems	212
11.24 Knowled	ge Management	212
11.25 Conclusion	on	212
Chapter 12 DevOps		213
12.1 Goals of I	DevOps	213
	evOps Important?	
	I Start?	
	Implement DevOps?	
	s and Operations Conflict	
	s and Operations Collaboration	
	Rapid Change	
	e Management	
	-Functional Team	

12.10 Is DevOps Agile?	
	221
12.11 The DevOps Ecosystem	222
12.12 Moving the Process Upstream	223
12.12.1 Left-Shift	223
12.12.2 Right-Shift	224
12.13 DevOps in Dev	224
12.14 DevOps as Development	225
12.14.1 Deployment Pipeline	226
12.15 Dependency Control	227
12.16 Configuration Control	228
12.17 Configuration Audits	228
12.18 QA and DevOps	229
12.19 Information Security	229
12.20 Infrastructure as Code	229
12.21 Taming Complexity	230
12.22 Automate Everything	230
12.23 Disaster Recovery and Business Continuity	230
12.24 Continuous Process Improvement	231
12.25 Conclusion	231
Chapter 13 Retrospectives in the ALM	233
13.1 Goals of Retrospectives	234
-	
13.2 Why Are Retrospectives Important?	234
13.2 Why Are Retrospectives Important?	
13.3 Where Do I Start?	234
	234
13.3 Where Do I Start?	234 235 235
13.3 Where Do I Start?	234 235 235
13.3 Where Do I Start?	234 235 235 236 237
13.3 Where Do I Start?	234 235 235 236 237
13.3 Where Do I Start?	234 235 236 237 237
13.3 Where Do I Start?	234 235 235 236 237 238 238
13.3 Where Do I Start?	
13.4 Retrospectives as Process Improvement	
13.3 Where Do I Start?	
13.3 Where Do I Start?	
13.3 Where Do I Start?	

13.6.3 Tester	240
13.6.4 Operations	241
13.7 DevOps: The Cross-Functional View	241
13.8 Understanding the Use Case	241
13.8.1 Epics and Stories	241
13.9 Retrospectives as Leadership	241
13.9.1 Removing Barriers	241
13.10 Running the Meeting	242
13.10.1 Probing and Questioning	242
13.11 Retrospectives Supporting ITIL	242
13.11.1 Incidents	242
13.11.2 Problems	243
13.12 Retrospectives and Defect Triage	243
13.13 Retrospectives as Crisis Management	243
13.14 Supporting IT Governance	
13.15 Audit and Regulatory Compliance	
13.16 Retrospectives as Risk Management	
13.17 Vendor Management	244
13.18 Too Much Process	245
13.19 Corporate Politics	245
13.20 Metrics and Measurement	245
13.21 Conclusion	246
PART IV SCALING THE PROCESS	
Chapter 14 Agile in a Non-Agile World	
14.1 Goals of Hybrid Agile	
14.2 Why Is Hybrid Agile Important?	
14.3 Where Do I Start?	250
14.4 Pragmatic Choices	
14.5 The Best of Both Worlds	251
14.6 Keeping It Agile	252
14.7 Establishing the Agile Pilot	
14.8 Transitioning to Agile	
14.9 Having a Baby	254
14.10 The Elephant in the Room	254
14.11 Are We There Yet?	255
14.12 Agile Disasters	255

14.13 Developer View	256
14.14 No Information Radiators Allowed	256
14.15 Waterfall Is Iterative, Too	256
14.16 Document Requirements as Much as Possible	257
14.17 Last Responsible Moment	
14.18 Technology Risk	257
14.19 Understanding the Ecosystem	257
14.20 Mature Agile	
14.21 Meeting IT Governance Requirements	258
14.22 Conclusion	259
Chapter 15 IT Governance	261
15.1 Goals of IT Governance	261
15.2 Why Is IT Governance Important?	262
15.3 Where Do I Start?	
15.4 Senior Management Makes Decisions	263
15.5 Communicating Up	264
15.6 How Much Work Is Going On?	265
15.7 Identify and Manage Risk	266
15.8 Time and Resources	
15.9 Scalability with More Resources	
15.10 Delays Happen	268
15.11 The Helicopter Mom	
15.12 I Told You That Already	269
15.13 Learning from Mistakes	270
15.14 Governance Ecosystem	270
15.15 Continuous Process Improvement	270
15.16 Governance and Compliance	271
15.17 Conclusion	271
Chapter 16 Audit and Regulatory Compliance	273
16.1 Goals of Audit and Regulatory Compliance	273
16.2 Why Are Audit and Regulatory	
Compliance Important?	274
16.3 Where Do I Start?	274
16.4 Compliance with What?	275
16.5 Establishing IT Controls	275
16 6 Internal Audit	276

16.7 External Audit	277
16.8 Federally Mandated Guidelines	278
16.8.1 Section 404 of the Sarbanes-Oxley Act of 200	2278
16.8.2 Financial Industry Regulatory Authority	280
16.8.3 Health Insurance Portability and	
Accountability Act of 1996	280
16.8.4 ISACA Cobit	281
16.8.5 Government Accountability Office	281
16.8.6 Office of the Comptroller of the Currency (O	CC)282
16.9 Essential Compliance Requirements	283
16.10 Improving Quality and Productivity	
through Compliance	283
16.11 Conducting an Assessment	283
16.12 Conclusion	284
Chapter 17 Agile ALM in the Cloud	285
17.1 Goals of ALM in the Cloud	
17.2 Why Is ALM in the Cloud Important?	
17.3 Where Do I Start?	
17.4 Understanding the Cloud	
17.5 Developing in the Cloud	
17.5.1 Source Code Management in the Cloud	
17.5.2 Build Automation in the Cloud	
17.5.3 Release Engineering in the Cloud	
17.5.4 Deployment in the Cloud	
17.6 Change Management in the Cloud	
17.6.1 Service Provider Notification	
17.7 Managing the Lifecycle with ALM	
17.8 Cloud-based ALM Tools	
17.9 Achieving Seamless Integrations	
17.10 Iterative Development in the Cloud	
17.10.1 Development Models in SaaS	
17.11 Interfacing with Your Customers	
17.11.1 Fronting Service Providers	
17.12 Managing with SLAs	
17.12.1 Reliance upon Service Providers	
17.13 Managing Cloud Risk	

	17.1	4 Development and Test Environments for All	295
		17.14.1 Starting Small	295
	17.1	5 Environment Management	295
		17.15.1 Gold Copies	
		17.15.2 CMDB in the Cloud	296
	17.1	6 DevOps in the Cloud	296
	17.1	7 Controlling Costs and Planning	296
	17.1	8 Conclusion	297
Chapter	18	Agile ALM on the Mainframe	299
	18.1	Goals of Agile ALM on the Mainframe	299
		Why Is Agile ALM on the Mainframe Important?	
		Where Do I Start?	
		DevOps on the Mainframe	
		Conclusion	
Chapter	19	Integration across the Enterprise	305
	19.1	Goals of Integration across the Enterprise	305
		Why Is Integration across the Enterprise Important?	
		Where Do I Start?	
	19.4	Multiplatform	307
		Coordinating across Systems	
		Understanding the Interfaces	
		The Enterprise Ecosystem	
		Release Coordination	
	19.9	Conclusion	308
Chapter	20	QA and Testing in the ALM	309
_	20.1	Goals of QA and Testing	
		Why Are QA and Testing Important?	
		Where Do I Start?	
		Planning the Testing Process	
		Creating the Test Cases	
		Ensuring Quality	
		Ensuring Quality from the Beginning	
			314

Chapter	r 21	Personality and Agile ALM	315
	21.1	Goals of Personality and the Agile ALM	315
	21.2	Why Are Personality and Agile ALM Important?	315
	21.3	Where Do I Start?	316
		21.3.1 Understanding the Culture	316
		21.3.2 Probing Deeper into the Organization's Psyche	318
	21.4	Group Dynamics	320
		21.4.1 Using DevOps to Drive Out Silos	320
		21.4.2 Managing Power and Influence in DevOps	321
	21.5	Intergroup Conflict	323
		21.5.1 Overly Agreeable People and Other Challenges	323
		21.5.2 Learned Helplessness	325
		21.5.3 Introspection and the Postmortem	327
	21.6	Managing Stress and Dysfunctional Behavior	329
		21.6.1 The Danger of Learned Complacency	329
		21.6.2 Dealing with Aggressive Team Members	331
		21.6.3 Extremism in the Workplace	333
	21.7	Taking a Positive Approach	335
		21.7.1 How Positive Psychology Can Help	
		Your Organization	335
		21.7.2 Three Pillars of Positive Psychology	337
		21.7.3 Using Positive Psychology to Motivate Your Team	ı339
		21.7.4 Learning from Mistakes	340
		21.7.5 Positive Psychology in DevOps	
	21.8	Conclusion	344
	Refe	rences	344
	Furtl	ner Reading	345
Chapter	r 22	The Future of ALM	347
	22.1	Real-World ALM	347
	22.2	ALM in Focus	348
	22.3	Conclusion	349
Index			351

Preface

This is an amazing, and perhaps chaotic, time to be involved with the technology industry. The demand for talent, skills, and commitment to excellence has never been higher. Developing software and systems has become a remarkably complex task, with many factors affecting the success of the development effort. Learning new development frameworks and adapting legacy systems to meet the need for continued growth and flexibility require the modern IT professional to be able to press forward, while understanding the limitations imposed by earlier conditions. Teams may be located in one specific "war" room or distributed across the globe and frequently working at different hours of the day, with varying languages, cultures, and expectations for how they will operate on a daily basis. The project itself might involve writing complex application software or customizing a vendor package as part of a systems (versus software) development effort. The competition for specialized technical resources motivates many organizations to allow flexible work arrangements, including telecommuting along with choosing office locations convenient to attract local candidates. Technology professionals must often choose between the demands of high-paying (and often stressful) opportunities and trying to maintain a comfortable work-life balance. The Internet has clearly become the backbone of commerce, and companies are expected to continuously align themselves with growing Web capabilities in order to achieve and maintain success.

Pragmatic Focus

This book focuses on the real world of creating and implementing processes and procedures to guide your software and systems delivery effort. The views expressed in these pages may make you feel uncomfortable, especially if you view yourself as an agile purist. We are going to challenge assumptions regarding the way things are being done today, and we are going to encourage you to participate in a discussion on how we can do a better job of developing software and systems. We are going to stipulate up front that our views may not always be applicable in every

possible situation, but all that we write is based upon our real-world experiences or that which we have heard about from reliable sources. This is not a "feel-good" book about agile. This is a book about creating processes and procedures to guide you in overcoming the day-to-day challenges of developing complex software and systems. We look forward to hearing from you as you read through these chapters!

Successful organizations need to support complex technologies, most often with a significant Web presence. Even companies going out of business are expected to have a functioning Web presence capable of handling the peak transaction requirements of customers and other users. In practice, these complex development efforts necessitate effective processes and methodologies to meet both the demands of today and those that will surface in the future. This book will describe best practices for designing the appropriate application lifecycle management (ALM) processes necessary to successfully develop and implement complex software systems, whether your team is writing the code or customizing a system that you have purchased from a vendor. We will discuss both agile and non-agile methodologies to empower the reader to choose the best approach for your organization and the project that you are trying to complete. Our goal is to increase and enhance the reader's understanding and ability to apply these principles and practices in your own environment. We often work in the imperfect world of having to support lifecycle methodologies that are not always optimal. In fact, we are usually called in when things get really bad and an organization needs to figure out how to incrementally improve processes to improve quality and productivity. In our opinion, the most effective methodology to emerge in the last decade has been agile.

Agile configuration management and, by extension, agile application lifecycle management have become two of the most popular software development methodologies in use today. Agile has resulted in indisputable successes boasting improved productivity and quality. My 25-year (and counting) career has always involved software process improvement with a particular focus on configuration management. As a practitioner, I am completely tools and process agnostic. I have seen projects that successfully employed agile methods and other efforts that thrived using an iterative waterfall approach. Still, *all* organizations need a reliable and repeatable way to manage work, allowing full traceability and clear, complete communication. Years ago, the IT community looked to the software development lifecycle (SDLC) to guide us in understanding what needed to be done by each member of the team on a daily basis, although the SDLC process

documentation often sat on the shelf along with the outdated requirements specification from the latest software or systems development effort. When purchasing commercial off-the-shelf (COTS) products became popular, we began to use the term systems development lifecycle to refer to the work, at times spanning months or even years, to customize and configure COTS systems. We will discuss the differences between software and systems lifecycles further in Chapter 1. Whether applied to software development or systems customization and configuration, the SDLC, in practice, generally only referred to the required activities to create and maintain the system. Some vendors marketed efforts to customize and configure their solution as production lifecycle management (PLM) solutions. Many companies struggled with improving programmer productivity, and some tried to use the Software Engineering Institute's (SEI) Capability Maturity Model (CMM). These efforts often had limited success, and even those that succeeded had limited return on their investment due to the excessive cost and effort involved. The SEI chartered a series of Software Process Improvement Networks (SPINs) throughout the United States, which provided speakers and opportunities to meet with other professionals involved with software process improvement. I had the pleasure of serving for many years on the steering committee of one of the SPINs located in a major city. Today, most of the SPIN presentations focus on agile practices, and most of the attendees are interested in establishing scrums, iterative development, and agile testing. Agile has certainly had a major impact on software process improvement, although not without its own inherent challenges and limitations. Application lifecycle management has emerged as an essential methodology to help clarify exactly how software development is conducted, particularly in large-scale distributed environments. ALM typically has a broader focus than was considered in scope for an SDLC and helped to resolve many of the most common challenges, such as providing a comprehensive software development methodology helping each member of the team understand what needed to be done on a daily basis. At its core, the ALM enhances collaboration and communication. DevOps is a closely related approach that is particularly effective at driving the entire ALM.

DevOps and the ALM

DevOps is a set of principles and practices that improve communication between the development and operations teams. Many DevOps thought leaders acknowledge that DevOps is also effective at helping development interact with other groups, including quality assurance (QA) and information security

(InfoSec). In this book, we will broaden that definition to show that DevOps is essential to enhancing communication between every other group that participates in the ALM. We will be discussing DevOps throughout this book and in detail in Chapter 12. DevOps principles and practices are applicable to the interactions between any two or more groups within the organization and are essential in driving the ALM.

The initial goal of any ALM is to provide the transparency required to enable decision makers to understand what needs to be done and, most importantly, approve the project, including its budget and initial set of goals and objectives. Providing this transparency is precisely where IT governance plays an essential role in helping to get the project approved and started.

IT Governance

Effective software methodology today must have a strong focus on IT governance, which is essentially the control of the organizational structures through effective leadership and the hands-on management of organizational policies, processes, and structures that affect information, information-related assets, and technology. Fundamentally, IT governance provides the guidance necessary to ensure that the information technology organization is performing successfully and that policies, processes, and other organizational structures are in place so that essential organizational strategies and objectives are achieved. Organizations with excellent IT governance enjoy improved coordination, communication, and alignment of goals throughout the entire enterprise. IT governance is closely related to, and must align with, corporate governance in order to ensure that information technology can help drive the business to success and profitability. The initial goals of IT governance are to define policies, clarify the objectives of corporate governance, and ensure that the information technology organization aligns with the business to provide essential services that enable the business to achieve its goals. From an IT service management perspective, IT governance helps drive the development and deployment of services that help achieve value; these include fitness for purpose (utility) and fitness for use (warranty). IT governance is also concerned with establishing the most efficient organizational structure that will allow technology to be delivered successfully as a valued corporate asset. In this context, management is also responsible for providing adequate resources while maintaining necessary budget and financial controls.

IT governance cannot exist in a vacuum. Management requires accurate and up-to-date information in order to make the best possible decisions. Department

managers and teams must provide valid and relevant information so that management understands the risks, challenges, and resources required for success. IT governance enables the business by ensuring that informed decisions are made, that essential resources are available, and that barriers to success are removed or identified as risks. Risk management is essential to effective IT governance. Risk is not always bad, and many organizations thrive on well-defined risk. IT governance provides the essential information that is needed to enable senior management to identify and mitigate risk so that the organization can successfully operate within the global business environment.

IT governance has the unique view of seeing the organization as part of an ecosystem, with the focus on competitors and outside forces, including regulatory requirements that affect the business and business objectives. Information security and business continuity are special areas of focus for IT governance, as it is essential to ensure that the business can operate and thrive regardless of challenges, such as competitive forces and other external pressures. Other considerations of IT governance include data privacy, business process engineering, and project governance.

Closely related to IT governance, and often mentioned in the same sentence, is compliance with regulatory requirements, industry standards, and internal audit requirements. IT governance helps all relevant stakeholders within the entire organization understand what they need to do in order to meet and comply with all regulatory requirements. Effective IT governance enables businesses to implement organizations with organizational structures that operate successfully, while providing the necessary information to help senior management make the decisions, which then propel the organization to achieve improved quality, productivity, and profitability. With this guidance from senior management, the next step is to ensure that all of the stakeholders understand their roles and what needs to be done on a day-to-day basis. This is exactly where application lifecycle management comes into the picture.

Application Lifecycle Management

Application lifecycle management (ALM) evolved from the early days of process improvement to provide a comprehensive software development methodology that provides guidance from requirements gathering, to design development, all the way through to application deployment. In practice, ALM takes a wide focus, with many organizations establishing an ALM to manage their entire software and systems delivery effort. Even nondevelopment functions such as operations and the help desk can benefit from a well-defined ALM. Some

organizations implement ALM in a way that would not be considered agile, using a waterfall model that has a heavy focus on completing the tasks in each phase before moving on to the next. Configuration management, consisting of source code management, build engineering, environment configuration, change control, release management, and deployment, has been a key focus of ALM for some time now. Another central theme has been applying agile principles to support and improve configuration management functions.

Agile CM in an ALM World

Agile configuration management (CM) provides support for effective iterative development, including fast builds, continuous integration, and test-driven development (TDD), that is essential for successful agile development. In a comprehensive lifecycle methodology, agile CM can make the difference between success and failure.

The Definition of Agile ALM

Agile ALM is a comprehensive software development lifecycle that embodies the essential agile principles and provides guidance on all activities needed to successfully implement the software and systems development lifecycle. Agile ALM embodies agile CM and much more. Agile ALM starts with tracking requirements with "just-enough process" to get the job done without any extra steps, or what agile enthusiasts often call "ceremony." This is often accomplished by creating user stories, which need to be under version control just like any other artifact. Testing throughout the lifecycle also plays a significant role in agile ALM and may even be used to supplement requirements documents that are often intentionally kept brief in an agile world. Agile ALM focuses on iterative development that requires a minimum amount of process, with an emphasis on proven practices that include iterative development, strong communication, and customer collaboration. Understanding agility is much easier when we examine the process methodologies that have come before.

Understanding Where We Have Come From

Understanding where we have come from should always start with reviewing the essential principles of process improvement. For example, most practitioners will confirm that process improvement needs to be iterative, pragmatic, and continuous. One excellent source of valid principles for process improvement may be found in the work of W. Edwards Deming. Many of Deming's teachings¹ provide principles that are practical and form the basis of quality management.

Principles of Process Improvement

Process engineering focuses on defining the roles, responsibilities, and essential tasks that need to be accomplished in order for the process to be completed successfully. Processes themselves need to be understood, clearly defined, and communicated to all stakeholders. Complex processes are most often created in a collaborative way and usually take several iterations before they are comprehensive or complete. Processes may need to change over time and may be loosely defined early in the lifecycle, but usually require greater clarity and discipline as the target delivery date approaches. Too much process is just as bad as not enough. Therefore, the best processes are Lean with few, if any, extra unnecessary steps. Quality must be built into the process from the very beginning, and it is essential to maintain an honest and open culture to achieve effective processes and process improvement.

Mired in Process

Bob worked in an international financial services firm that was deeply mired in process. The CEO of the company once commented in a town hall meeting that they realized they had too much process, and their solution was, unfortunately, to add more process. The organization had a deeply held belief in process, which also had a high degree of ceremony. The dark unspoken secret, however, was that many people simply chose to work around the burdensome processes, which required far too many documents. Most people in the organization become quite clever at gaming the system to deal with the burdensome requirements of the organizational processes. But because the culture was so focused on process, it was considered disloyal to complain or attempt to push back on this. The organization wanted to grow, but just about every effort took far too long to complete.

^{1.} Deming, W. Edwards. (1982). Out of the Crisis. Cambridge, MA: Massachusetts Institute of Technology, Center for Advanced Engineering Study.

Right-sizing processes is essential for organizational success, as is effective communication. Application lifecycle management has its own terminology, which needs to be understood for effective communication among all stakeholders.

Terminology

Every effort has been made to use terms that are consistent with industry standards and frameworks. Please contact us via social media with any questions or via the website for this book as noted on the next page.

Use of "I" versus "We"

Although we do everything as a team, there were quite a few places where it was much easier to write in the first-person singular. Bob is also much more technical and "hands-on" than Leslie, so when you see first-person singular "I" or "my" you can safely assume that this is a first-person account from Bob.

Why I Write About Agile CM, DevOps, and Agile ALM

Agile configuration management and agile application lifecycle management provide the basis for essential best practices that help a software or system development team improve their productivity and quality in many significant ways. DevOps and the agile ALM help ensure that teams can produce systems that are reliable and secure while maintaining high levels of productivity and quality. As is often the case, early life experiences have greatly shaped my view of the world.

Blindness and Process Improvement

Much of how I have approached my life and career has been influenced by the fact that I had a significant visual handicap growing up that could not be safely corrected until I was in my late teens. Consequently, I used Braille, a white cane, and lots of taped recordings ("talking books"). Even when I gained useable vision, at first it was only for short amounts of time because my eyes would fatigue quickly, and then for all practical purposes I would be temporarily blind again (or what we blind guys like to refer to as "blinking" out). My beloved ophthalmologist, Dr. Helen Grady Cole, once noted that my handicap *made* me successful because I learned to achieve against all odds and "move mountains" when necessary. No doubt, you will hear some of that fierce determination in these

pages. I am very comfortable when approaching the seemingly impossible and viewing it as quite doable. You will get to hear about some of my experiences in the motorcycle gang of para- and quadriplegics with whom I proudly associated during my most formative years.

Classroom Materials

University professors who would like to use our book for a class in software engineering or software methodology are encouraged to contact us directly. We are glad to review classroom materials and would guest lecture (via Skype where travel is impractical) if appropriate and feasible. Obviously, we are glad to answer any and all questions related to the material in the book.

Website for this Book

Please register on our website at http://agilealmdevops.com and connect with us on social media to engage in discussions on Agile ALM and DevOps!

Who Should Read This Book

This book will be relevant for a wide variety of stakeholders involved in application lifecycle management.

Development managers will find guidance regarding best practices that they need to implement in order to be successful. We also discuss the many people issues involved with managing the software development process.

How This Book Is Organized

This book is organized into 22 chapters divided into four parts. Part I consists of five chapters defining the software development process, agile ALM and agile process maturity, and rapid iterative development. Part II covers automation, including build engineering, automating the ALM, continuous integration, delivery, and deployment. Part III covers establishing essential IT controls, including change management, operations, DevOps, retrospectives, agile in non-agile environments, IT governance, and audit and regulatory compliance. Part IV covers scalability, including integration across the enterprise, agile ALM in the cloud, ALM on the mainframe, QA and testing, personality, and the future of ALM.

Part I: Defining the Process

Chapter 1: Introducing Application Lifecycle Methodology

This chapter introduces application lifecycle management by explaining what you need to know in order to define an ALM that will help you implement a comprehensive and effective software or systems lifecycle. We discuss how to implement the ALM using agile principles in a real-world, pragmatic way that will help guide the activities of each member of your team, whether you are creating new software or customizing a commercial package. Systems lifecycles are a little different than a software development lifecycle and are usually associated with obtaining (and customizing) a project from a solution vendor. Commercial off-the-shelf (COTS) software is commonly used today to deliver robust technology solutions, but they often require some effort to customize and implement. In this chapter, we introduce the core concepts and then build upon them throughout the rest of the book

Chapter 2: Defining the Software Development Process

This chapter helps you understand the basic skills of how to define the software development process. Defining the software development process always sounds straightforward until you actually start trying to do the work. Many tasks are involved with any software or systems lifecycle, and a well-defined process must provide guidance on exactly what needs to get done and who is responsible for completing each task.

Chapter 3: Agile Application Lifecycle Management

In this chapter we discuss the core strategies that will help you create a flexible and robust software and systems development lifecycle while ensuring that the values and principles of agility are understood and maintained.

Chapter 4: Agile Process Maturity

In this chapter, we will examine the factors that affect agile process maturity from a number of different perspectives. Many technology professionals find that they must implement agile processes in a large organizational context, including managing teams that are composed of many scrums, totaling scores or even hundreds of developers working from a variety of locations. Scalability is certainly an essential aspect of agile process maturity. Mature agile processes must be repeatable for each project in the organization and have sufficient support for project planning. We also need to understand how process maturity affects non-agile development methodologies, including waterfall and other process models.

Chapter 5: Rapid Iterative Development

In this chapter, we discuss rapid iterative development and its impact on software methodology that came long before agile development reached its level of popularity common today. We consider what we learned from rapid iterative development and how it may be applied in practical situations today.

Part II: Automating the Process

Chapter 6: Build Engineering in the ALM

This chapter helps you understand the build within the context of application lifecycle management. We discuss essential aspects of automating the application build, with particular attention on techniques for creating the trusted application base. We also discuss baselining, compile dependencies, and embedding version IDs as required for version identification. We discuss the independent build and creating a fully automated build process. Building quality into the build through automated unit tests, code scans, and instrumenting the code is an important part of this effort. Finally, we will discuss the ever-challenging task of selecting and implementing the right build tools.

Chapter 7: Automating the Agile ALM

In this chapter we discuss how application lifecycle management touches every aspect of the software and systems lifecycle. This includes requirements gathering, design, development, testing, application deployment, and operations support. Automation plays a major role in the agile ALM, which sets it apart in many ways from other software development methodologies. We also explain why it is essential to appreciate the big picture at all times so that the functions that you implement are in alignment with the overall goals and structure of your ALM.

Chapter 8: Continuous Integration

In this chapter we explain that continuous integration (CI) is an essential practice that involves putting together code that has been created by different developers and ascertaining if the code components can compile and run together successfully. CI requires a robust automated testing framework, which we will discuss further in Chapter 20 and provides the basis for ensuring code quality through both static and instrumented code scanning. Continuous integration often involves merging together code that has been written by different developers and is essential for code quality. The fundamental value of this practice is that integrating a small amount of code as early as possible can avoid much

bigger issues later. It would be difficult to imagine an effective ALM that does not embrace integrating code frequently, although I will also discuss a couple of situations where it is difficult or even impossible to achieve. When code cannot be integrated early and often, there is increased risk, which must be identified and addressed. It is also important to understand that continuous integration relies upon many other practices, including continuous testing, effective build engineering, static and instrumented code analysis, and continuous deployment, discussed in Chapter 9.

Chapter 9: Continuous Delivery and Deployment

In this chapter we explain how continuous deployment (CD) is a methodology for updating production systems as often as necessary and generally in very small increments on a continuous basis. It would be difficult to understand continuous deployment without discussing continuous integration and delivery. The terminology for CD has been confusing at best, with many thought leaders using the terms continuous delivery and continuous deployment interchangeably. We discussed continuous integration in Chapter 8. Continuous delivery focuses on ensuring that the code baseline is always in a state of readiness to be deployed at any time. With continuous delivery, we may choose to perform a technical deployment of code without actually exposing it to the end user, using a technique that has become known as *feature toggle*. Continuous deployment is different from continuous delivery in that the focus is on immediate promotion to a production environment, which may be disruptive and a poor choice from a business perspective. We will help you find the right balance so that you can support your business by promoting changes to production as often as desired.

Part III: Establishing Controls

Chapter 10: Change Management

In this chapter we examine how change management is a broad function that helps us plan, review, and communicate many different types of planned and emergency (unplanned) system modifications. Changes may be bugfixes or new features and can range from a trivial configuration modification to a huge infrastructure migration. The goal of change control is to manage all changes to the production (and usually QA) environments. Part of this effort is just coordination, and that is very important. But part of this effort is also managing changes to the environment that could potentially affect all of the systems in the environment. It is also essential to control which releases are promoted to QA and

production. Change control can act as the stimulus to all other configuration management–related functions as well. Throughout this chapter we will discuss how to apply change management in the ALM.

Chapter 11: IT Operations

In this chapter, we will discuss how to create an effective IT operation group that is aligned with your agile ALM. The IT operations organization is responsible for maintaining a secure and reliable production environment. In large organizations, operations often resembles a small army with too many divisions to navigate that is also often held responsible when things go wrong. Developers, working on the bleeding edge of technology, often regard their colleagues in operations as lacking technical skills and ability, which is true in so far as operations resources tend to focus more on the day-to-day running of the systems. Understanding these different perspectives is a key aspect of our DevOps approach to the agile ALM.

Chapter 12: DevOps

In this chapter, we discuss DevOps as a set of principles and practices intended to help development and operations collaborate and communicate more effectively. DevOps is truly taking the industry by storm and, in some circles, reaching almost mythical proportions. I hear folks suggesting that DevOps can help solve almost any issue, which given the versatility of its cross-functional approach, is a view that has some merit, but some groups are losing sight of what this methodology is all about and how it can really help us implement the ALM.

Chapter 13: Retrospectives in the ALM

This chapter discusses the practical application of retrospectives to support application lifecycle management. The first section of this chapter will examine the main function of retrospectives, namely, to evaluate what went well and what needs to be improved. But that's just the beginning. Getting accurate information from all stakeholders in a retrospective can be very challenging. If you are successful, the retrospective can help drive the entire ALM process. Retrospectives require leadership, and this chapter will provide guidance on how to succeed if you are responsible for implementing this function. We will discuss how to employ retrospectives to support ITIL incidents and problem management, along with other industry standards and frameworks. Crisis and risk management are also key considerations along with IT governance and compliance. Retrospectives take on a different tone when used as vendor management tool. We will complete this chapter by considering how much process is necessary,

xxxvi

how to deal with politics (or, more accurately, relationships), and the use of effective metrics to drive the process improvement journey.

Part IV: Scaling the Process

Chapter 14: Agile in a Non-Agile World

In this chapter we discuss that being agile in a non-agile world can be very difficult, and at times even seem impossible to accomplish. We have often found ourselves in organizations that insisted on a waterfall approach. What is most difficult is trying to predict things that are just not possible to ascertain up-front. Many are unaware that waterfall was originally envisioned as an iterative process because today it seems that some organizations expect their employees to be able to predict the future to a degree that is simply not reasonable. The real problem is that these are the same organizations that expect you to make the project actually conform to the plan once it has been developed and approved. Any deviations may be perceived as a lack of planning and proper management. Being agile in a non-agile world can be very challenging and is fraught with its own set of risks and pitfalls.

Chapter 15: IT Governance

In this chapter we discuss how IT governance provides transparency to senior management so that they can make the best decisions based upon the most accurate and up-to-date information. The ALM provides unique capabilities for ensuring that managers have the essential information necessary for evaluating their options. From the CEO to the board of directors, information must often be compartmentalized due to the practical constraints of just how much information can be consumed at any point in time. Achieving this balance empowers your leadership to make informed decisions that help steer your organization to success.

Chapter 16: Audit and Regulatory Compliance

This chapter explains that audit and regulatory compliance require that you establish IT controls to guide the way in which the team works. Your auditors may be internal employees or external consultants engaged by your firm. The internal audit team usually focuses on internal policy, whereas external auditors are often engaged to ensure compliance with federal regulatory guidelines. Although many technology professionals look at audit and regulatory compliance as just something that you have to do, others view it as an obligatory yet unfortunate waste of time and effort. Our focus is on establishing effective IT controls that help avoid both defects and risk. This chapter will help you understand how to use audit and regulatory compliance to ensure that you prevent the sorts of major systems glitches and outages that we read about all too often.

Chapter 17: Agile ALM in the Cloud

This chapter explains how cloud-based computing promises, and often delivers, capabilities such as scalable, virtualized enterprise solutions; elastic infrastructures; robust services; and mature platforms. Cloud-based architecture presents the potential of limitless scalability, but it also presents many challenges and risks. The scope of cloud-based computing ranges from development tools to elastic infrastructures that make it possible for developers to use full-size test environments that are both inexpensive and easy to construct and tear down, as required. The first step to harnessing its potential is to understand how application lifecycle management functions within the cloud.

Chapter 18: Agile ALM on the Mainframe

This chapter explains how to apply the agile ALM in a mainframe environment. Application lifecycle management on the mainframe typically enjoys a specific workflow. Despite a culture that lends itself well to step-by-step defined procedures, ALM on the mainframe often falls short of its potential. Sure, we can specify steps of a process, and everyone accepts that process toll-gates are necessary on the mainframe. But that does not mean that our mainframe processes help to improve productivity and quality. It is essential that ALM on the mainframe be agile and help the team reach their goals and the business achieve success.

Chapter 19: Integration across the Enterprise

This chapter explains that understanding the ALM across the entire organization requires an understanding of the organization at a very broad level. It also requires that you understand how each structure within the company interfaces with the others. In DevOps, we call this *systems thinking* when we are examining an application from its inception to implementation, operation, and even its deprecation. DevOps principles and practices are essential in integrating the ALM across the organization.

Chapter 20: QA and Testing in the ALM

In this chapter we discuss how quality assurance (QA) and testing are essential to any software or systems lifecycle. Most technology professionals view the QA and testing process as simply executing test cases to verify and validate that requirements have been met and that the system functions as expected. But there

is a lot more to QA and testing, and this chapter will help you understand how to establish effective processes that help ensure your system functions as needed. DevOps helps us build, package, and deploy software much more quickly. Too often, the QA and testing process cannot keep up with the accelerated deployment pipeline. DevOps cannot succeed without excellent QA and testing.

Chapter 21: Personality and Agile ALM

In this chapter we examine key aspects of human personality in the context of the agile ALM. Top technology professionals often have remarkable analytical and technical skills. However, even the most skilled professionals often have great difficulty dealing with some of the interesting behaviors and personalities of their colleagues. Implementing an agile ALM requires that you are able to work with all of the stakeholders and navigate the frequently thorny people issues inherent in dealing with diverse groups of very intelligent, albeit somewhat idiosyncratic, and often equally opinionated, people


Chapter 22: The Future of ALM

In this chapter we discuss what lies ahead for the agile ALM.

Register your copy of *Agile Application Lifecycle Management* at informit.com for convenient access to downloads, updates, and corrections as they become available. To start the registration process, go to informit.com/register and log in or create an account. Enter the product ISBN (9780321774101) and click Submit. Once the process is complete, you will find any available bonus content under "Registered Products."

Acknowledgments


Many people assisted me during the writing and publishing of this book, beginning with a family who tolerates my obsession with writing and broadcasting about configuration management and application lifecycle management best practices. I also need to acknowledge the amazing folks at Addison-Wesley, especially Chris Guizikowski who graciously supported my insatiable requests for books and online materials to read during my writing and gently nudged me to get this work completed. I also have to thank the many thousands of colleagues who collaborate with me on the ground implementing these best practices and all those who shared their thoughts and ideas online. I especially want to thank the thousands of people who have written to me commenting on the books and articles that I have written over what has been more than a decade. Writing, for me, is a team sport, and I am grateful for everyone who connected with me via the various social networks and especially everyone who dropped me a note commenting on what I had written. I have learned from each one of these exchanges, and I am grateful for your collaboration and collegiality.



About the Authors


Bob Aiello has more than twenty-five years of prior experience as a technical manager at leading financial services firms, with company-wide responsibility for CM and DevOps. He often provides hands-on technical support for enterprise source code management tools, SOX/Cobit compliance, build engineering, continuous integration, and automated application deployment. He serves on the IEEE Software and Systems Engineering Standards Committee (S2ESC) management board and served as the technical editor for CM Crossroads for more than 15 years. Bob is also editor of the *Agile ALM DevOps journal* and coauthor of *Configuration Management Best Practices* (Addison-Wesley, 2011).

Leslie Sachs is a New York State certified school psychologist and COO of CM Best Practices Consulting. She has more than twenty years of experience in psychology, intervening in diverse clinical and business settings to improve individual and group functioning. Leslie is assistant editor of the *Agile ALM DevOps journal and coauthor of Configuration Management Best Practices*.



PART I

Defining the Process



Chapter 4

Agile Process Maturity

Agile process maturity is a very important consideration when implementing an agile ALM. But what exactly does process maturity really mean in an agile context? We know that agile is defined by specific values and principles, so obviously the agile ALM must be—well—agile. To begin with, we know from the agile manifesto that agile ALM values individuals and interactions over processes and tools. But this does not mean that we don't need to focus on processes and tools. Similarly, the agile ALM focuses on creating working software over comprehensive documentation and customer collaboration over contract negotiation. Still, documentation is often absolutely necessary, and signed contracts are rarely optional in the business world. It is equally true that successful professionals do not hide behind a contract and make every effort to delight their customers with excellent value and service.

The agile ALM also emphasizes responding to change over following a plan, although many of the places where we work will not fund any effort without a comprehensive plan. Those who provide the funds for a development project want to know exactly what they are getting into and when they will see results.

In this chapter, we will examine the factors that affect agile process maturity from a number of different perspectives. Many technology professionals find that they must implement agile processes in a large organizational context, including managing teams that are composed of many scrums, totaling scores or even hundreds of developers working from a variety of locations. Scalability is certainly an essential aspect of agile process maturity. Mature agile processes must be repeatable for each project in the organization and have sufficient support for project planning. We also need to understand how process maturity affects non-agile development methodologies, including waterfall and other

^{1.} http://agilemanifesto.org/principles.html

^{2.} http://agilemanifesto.org

process models. There are other important considerations as well and any discussion of ALM should start with a clear understanding of the goals involved.

4.1 Goals of Agile Process Maturity

This chapter focuses on helping you establish an agile development process that is light but effective and, most importantly, repeatable. This is not an easy goal to accomplish. In many ways, agile shifts the focus away from implementing processes that contain comprehensive controls, or as agile enthusiasts describe as being high in *ceremony*. Ceremony, in this context, really means bureaucracy or, more specifically, laden with excess controls and "red tape." The goal of this chapter is to help you implement agile processes that are Lean,³ repeatable, clearly defined, measureable, and adhere to the principles defined in the agile manifesto.⁴ We will also discuss how to coexist (or perhaps survive) in non-agile environments. The first step is to understand process maturity in an agile development environment.

4.2 Why Is Agile Process Improvement Important?

Any software or systems development process must continually evolve to meet the ever-changing challenges and requirements of the real world. Agile is no different in this respect. Agile practitioners also know that agile is not perfect and many agile projects have failed for a variety of reasons. Agile processes need to evolve and improve using the very same values and principles that are expected in any agile development effort.

Getting Started with Agile Process Maturity

- Assess your existing practices.
- What works well?
- What needs to be improved?
- Process improvement must be inclusive.
- Prioritize based upon risk.
- Process improvement is a marathon—not a sprint.
- Process improvement must be pragmatic, agile, and Lean.

^{3.} www.poppendieck.com

^{4.} http://agilemanifesto.org/principles.html

In some ways agile process maturity could be understood almost in terms of a purity measure. Agile processes that adhere closely to agile principles would, in these terms, be considered a more *agile* process and, obviously, processes that just embrace some agile processes would be more of a hybrid waterfall-agile process.

In order for this measure to be valid, we need to operationalize these principles by considering the extent to which processes embrace agile principles and practices. So how agile are you?

Many organizations want to embrace agile practices and may even recognize the value of agility. They also may find themselves unable to immediately shed their existing processes, especially in terms of corporate governance. This does not mean that they don't want to start the journey, and they may actually reach a very high level of agile process maturity eventually. So how do you start to adopt agile practices and begin the journey?

4.3 Where Do I Start?

The toughest part of implementing mature agile processes is figuring out where to start. I usually start by assessing existing practices and fully understand what works well and what needs to be improved. It is common for me to find that some practices work just fine in one organization that I would have expected were the source of problems. I find that sometimes less-than-perfect processes and procedures may not really be the pain point that one would expect—usually because of the organizational culture. Obviously, trying to fix something that isn't broken will not be very successful, and you will likely find that you do not have much credibility with the key stakeholders if they just don't feel that you are focused on solving the most important problems. In these situations, I communicate my concerns and then focus on what they want me to work on, although I know that they will come back to me and ask for help when things go wrong.

Cludgy Version Control

I recall working with a small software development team supporting an equities trading system. The developers used ClearCase and wanted my help with implementing some branching methods. While I was working with them, I discovered that they had integrated ClearCase with bugzilla in a very unreliable way. They had written the scripts (e.g., ClearCase

triggers) themselves and were very proud of their achievement. I looked at the scripts and realized that these would not work if they had more than one or two developers on the project. I communicated my concerns to the development manager, who assured me that "his" scripts worked just fine. There was no point in trying to fix something that my colleague did not view as broken. The manager approached me a year later, right after he added two more developers to his team and he ran into the problems that I had explained could occur. This time he was more than willing to work with me and accept my help.

Getting started with agile process maturity is certainly an essential first step. Being successful with agile ALM requires that you understand what agile process maturity is all about.

4.4 Understanding Agile Process Maturity

Agile process maturity can be understood in many different ways. The most obvious measure of agile process maturity could be in terms of the degree to which the practices adhere to the agile manifesto and the agile principles. I usually refer to this as a *purity* measure to indicate the degree to which the process follows authentic agile principles. As a consultant, I am usually called in to help with situations that are less than perfect. This pragmatic reality does change the fact that we want to approach implementing the agile ALM in a manner that adheres to and benefits from agile values and principles.

Agile Process Maturity

Agile process maturity may be understood in terms of

- Adherence to agile principles
- Repeatable process
- Scalability (scrum of scrums)
- Comprehensive (the items on the right)

^{5.} Ibid.

- Transparency and traceability
- IT governance
- Coexistence with non-agile
- Harmonization with standards and frameworks
- Planning
- Continuous process improvement

These need to occur without compromising individuals and interactions, working software, customer collaboration, and responding to change.

In order for this measure to be valid, we need to operationalize these principles. So let's consider what following agile values and principles really means in practice and how we can strive for the most effective agile practices possible.

4.4.1 Adherence to the Principles

Mature agile requires that we adhere to the agile principles that we reviewed in Section 3.7. In this book we seek to educate you on software methodology in a way that empowers you to apply these principles and create a software lifecycle that is best for your project and your organization. One of the ironies that we often see is that some agile practitioners are the least "agile" people in the world, insisting on there being only one right way to become *truly* agile. I disagree, and we hope to share the best practices in creating an agile ALM that you can tailor to your own special requirements.

Dysfunctional Agile

In our consulting practice, we often see groups adopting agile practices and actually getting lost along the way. Becoming agile does not happen overnight and, in practice, maybe it shouldn't. Many groups have legacy processes in place that cannot be abandoned without affecting projects already underway. We view organically transitioning to agile as being more practical. In order to be successful, your team needs to understand agile principles and how to create a mature agile application lifecycle. Above all, right-sizing your processes is your most critical success factor.

4.4.2 Repeatable Process

Agile processes, just like any other process, must be repeatable. It does not help to have an agile ALM unless it can be used repeatedly to achieve the desired results. We have seen many agile teams struggle with repeatability because they depended upon the guidance of individual players rather than understanding that agile is still a process that should yield the same results, regardless of who is performing the task—assuming the proper level of skills and training.

Agile and Law Enforcement

Bob has long had a passion for serving as a volunteer in both law enforcement and emergency medical services. From responding to fires, to medical emergencies, and especially to crimes in progress, police and emergency personnel must provide a predictable consistent response while still maintaining the flexibility to deal with the situation at hand. When you call because a bad guy is breaking into your car in front of your house, you expect the same results regardless of which police officer happens to respond. You also realize that the situation can be dynamic, and police must be the very model of agility. Law enforcement, emergency medical, and fire response must provide repeatable processes while maintaining the flexibility to respond to the situation at hand.

Agile process maturity should be understood in terms of repeatability. Another important issue is scalability.

4.4.3 Scalability (Scrum of Scrums)

Organizations often pilot agile methodologies in one particular group with spectacular results. The truth is that the participants in the agile pilot are often hand-picked and among the best resources in the organization. But agile processes must be scalable so that other teams within the organization can also be successful. We discuss the critical success factors for scalability throughout this book and then tie them together in Chapter 19, "Integration across the Enterprise." If you want a scalable process, then you need to start by ensuring that your approach is comprehensive.

4.4.4 Comprehensive (Items on the Right)

Agile processes must be comprehensive so that everyone understands what needs to be accomplished, including interdependencies and deadlines. The agile manifesto aptly notes the following:

We are uncovering better ways of developing software by doing it and helping others do it. Through this work we have come to value:

Individuals and interactions over processes and tools

Working software over comprehensive documentation

Customer collaboration over contract negotiation

Responding to change over following a plan

That is, while there is value in the items on the right, we value the items on the left more.⁶

Mature agile processes value the items on the right so that we can ensure our processes are comprehensive, including processes and tools, comprehensive documentation, contract negotiation, and following a plan.

Comprehensive processes are essential, as are transparency and traceability.

4.4.5 Transparency and Traceability

Mature agile processes are transparent and traceable. Transparency is fundamental because you want everyone to understand what is being done and how their work impacts (and is impacted by) the work of others. You also want to be able to verify that steps have been completed. Processes that are transparent are easier to understand and follow, ensuring that everyone understands the rules of the road. Being able to go back and verify that each step was completed successfully is also essential, particularly when regulatory compliance is required. In addition, you want to be able to provide transparency to senior management through effective IT governance.

4.4.6 IT Governance

IT governance provides visibility into the organizational processes and existing operations so that senior management can make accurate decisions based upon the information that is available. I always explain to my colleagues that IT governance is essential because this function enables senior management to make the right decisions based upon accurate and up-to-date information. You can even look at IT governance as managing the right information "up" to those who are in the position of making decisions. In some large organizations, agile projects may be in progress at the same time as non-agile projects.

^{6.} http://agilemanifesto.org/

Mature agile processes must be able to successfully coexist in these real-world hybrid environments.

4.4.7 Coexistence with Non-agile Projects

The elephant in the room for agile is the number of non-agile projects that exist within an organization that is working to implement agile. We have seen many organizations where existing non-agile projects were already underway, or perhaps existing team members were just not comfortable with taking an agile approach. Mature agile application lifecycle management often requires coexistence with non-agile projects. Coexistence is a sign of maturity, as is aligning with industry standards and frameworks.

4.4.8 Harmonization with Standards and Frameworks

Many organizations must follow the guidance provided in industry standards, including ISO 9000 or frameworks such as ISACA COBIT or the ITIL v3 framework. Mature agile processes can easily align and harmonize with the guidelines provided by these well-respected industry standards and frameworks. This includes meeting the requirements of Section 404 of the Sarbanes-Oxley Act of 2002 or safety standards such as those commonly required by the automotive, medical engineering, or defense industries. Mature agile helps improve quality and can align well with IT controls that are reasonable and appropriate.

The agile manifesto notes that it is more important to be able to respond to change than to simply follow a plan. However, mature agile processes must still be able to create adequate plans that will help guide the development effort.

4.4.9 Following a Plan

Planning is essential for the success of any significant endeavor. Too many agile enthusiasts erroneously think that they don't need to create comprehensive plans to guide the software and systems development effort. The dark side of planning is that sometimes those creating the plan refuse to admit what they do not know. Mature agile processes plan as much as possible and communicate those plans effectively. Unknowns should be identified as risks, which are then mitigated as part of the risk management process. Many years ago W. Edwards Deming noted the importance of "driving out fear." Agility admits when it does not have enough information to specify the details of a plan. Decisions are made at the "last responsible moment." Mature agile processes

embrace comprehensive plans but also do not attempt to plan out details that cannot yet be specified.

4.4.10 Continuous Process Improvement

Process improvement is a journey that must be continuously harnessed throughout the software and systems lifecycle. The mature agile process embraces continuous process improvement at both a deep technical level and at a pragmatic business level. Improving your technical processes is mostly focused on avoiding human error while maintaining a high level of productivity and quality. Improving your business processes can be a bit more complicated.

Do you make satisfying the customer through early and continuous delivery of valuable software your highest priority? Does your agile ALM process harness change for the customer's competitive advantage and welcome changing requirements, even late in development? Your delivery cycle should favor shorter iterations, with delivering working software frequently, from every couple of weeks to every couple of months. Developers and businesspeople should be working together daily throughout the project. Projects are built around motivated individuals, and they are provided the environment and support they need and are trusted to get the job done. Information is best conveyed face to face, and working software is the primary measure of progress.

The agile ALM should help all the stakeholders maintain a constant pace indefinitely in what is known as sustainable development. There is also continuous attention to technical excellence and good design, including a focus on simplicity—the art of maximizing the amount of work not done. Self-organizing teams produce the best architectures, requirements, and designs. At regular intervals, the team reflects on how to become more effective and then tunes and adjusts its behavior accordingly. These principles have formed the basis of agile development for many years now. In order to understand them, you need to consider how to operationalize and implement these principles in practice. Then we will show how they fit into and, of course, facilitate the agile ALM.

4.5 Applying the Principles

Implementing the agile ALM requires that you understand the agile values and principles and, more importantly, how to utilize them in practical terms. Technology projects require a deep understanding of exactly what the system should do and how it should work. These are important details that are typically expressed in terms of requirements. There are many different types of

requirements, from system-level response time to functional usage, including navigation. Many professionals use epics⁷ and stories⁸ to describe requirements in high-level terms. Writing and maintaining a requirements document is often less than fruitful, with most requirements documents out of date even before they have been approved by the user. Agile takes a pragmatic approach to requirements management that focuses on working software instead of writing requirements documents that are often of limited value.

One very effective way to manage requirements is to supplement them with well-written test cases and test scripts. Test cases often contain exactly the same information that you might expect in a requirements document.

Test Cases for Trading Systems

Many years ago I requested that the testers work with me to write test cases for a major trading system in use on the floor of the New York Stock Exchange. The user representative was hesitant at first to focus on testing early in the software development process. I managed to persuade one of the senior representatives to give me one hour. During that session I simply asked him to say what he would test and what he expected the results to be. Within that first hour, this business expert actually picked up the phone and told the head of development that "what he had asked for was not what he needed." I had caused the business expert to start actively thinking about how he was really going to use the system. The requirements phase had been long and thorough, yet the real breakthrough occurred when we started writing test cases. Well-written tests can be very effective at supplementing, and even completing, requirements descriptions that are often incomplete because all of the usage details may not be initially understood.

4.6 Recognition by the Agile Community

Agile development is part of a large ecosystem with an active and involved community. Mature agile processes are aligned with agile principles and are recognized by the agile community. Much of my work involves taking innovative

^{7.} Epics are a description of a group of features (e.g., stories) that help document requirements in agile development.

^{8.} Stories are descriptions of features from an end-user perspective, which serve to document requirements in agile development.

and even risky approaches when I customize software methodology to meet the unique needs of often complex organizations. Although I always maintain confidentiality, I find it effective to write and publish articles that describe my approach to DevOps and agile process maturity. Sometimes, my views are well accepted by the agile community, and other times the reaction can be quite significant. I actually use my esteemed colleagues in the agile community as a feedback loop to continuously improve my own process methodologies.

Recognition within the agile community is a worthy goal. However, gaining consensus may be much more difficult to achieve.

4.7 Consensus within the Agile Community

The agile community can be both opinionated and very vocal. It can also be difficult to gain consensus. You need to expect that there will always be a diversity of views and opinions expressed in the agile community. Sometimes, views are expressed in rather emphatic terms. In fact, it is the great irony that some agile practitioners are the least agile people I have ever worked with, insisting that agility can be practiced in only one particular way. My view is to enjoy the plurality of opinions, looking for consensus when I can find it and also understand that sometimes experienced practitioners will have differing points of view. This is especially true when confronting some of the more thorny issues in understanding agility. One of these considerations is what agile process maturity is not.

4.8 What Agile Process Maturity Is Not

The agile process is not an excuse to skip documenting and tracking requirements, so agile process maturity is also not an excuse for failing to implement enough "ceremony" to get the job done. Although agile has boasted many fabulous successes, it is also not without its failures. One of the biggest problems with agile today is folks just going along with what they are told without questioning and reflecting upon the effectiveness of the agile process.

Emperor's Clothes

Hans Christian Andersen tells the age-old story of the Emperor's New Clothes in which a team of conmen come into a town and convince everyone there that they can create a set of clothes that can only be seen by those subjects who are truly loyal to the emperor and are invisible to those unfit for their positions, are stupid, or are incompetent. As the story goes, the emperor is sitting on his throne in his underwear while these two men pretend to be tailoring him a fine suit. Predictably, everyone is silent because they are afraid to speak up and have the emperor think that they are not loyal to him. Finally, a young child blurts out that the emperor is not wearing any clothes and the townspeople realize that they are being fooled.

Too often folks involved with the agile transformation are silent even though they may have well-founded misgivings. The young child in this fable innocently speaks up. We should all have the courage to express our own misgivings. Remember Deming teaches us to drive out fear.

Immature agile processes can create many challenges for the development team.

4.9 What Does an Immature Agile Process Look Like?

Immature agile processes can resemble software development in the Wild, Wild West. If your team delivers in an inconsistent way and lacks transparency and predictability, then you are likely dealing with a lack of process maturity. You might even be successful from time to time—but maturity involves a lot more than occasional heroics. There are many other potential problems with agile.

4.10 Problems with Agile

Too often agile has become an excuse to work in a very loose and ineffective way. We have seen agile teams use the agile manifesto as an excuse to not plan out their projects and also to not communicate their plans with others. Sometimes teams also fail to document and track requirements, which can lead to many problems, including a high incidence of defects. We have also seen teams that used agile as an excuse to not document their work. Mature agile processes provide the right balance of planning, requirements management, and documentation to avoid mistakes and get the job done. We recall one major incident in a large bank where a vendor claimed to be employing agile and shipped a release that was not really ready to be seen by the customer.

One CIO's View of Agile

During a configuration management (CM) assessment, which I conducted as a consultant, I had the opportunity to speak with the CIO of a large international bank, who described his recent experience with a software vendor who had represented their development practices as being agile. The vendor did a lot of development offshore with teams of only four or five developers using scrum and sprints that lasted only two or three weeks. Because the team adhered to fixed iterations, they were delivering code that was incomplete or, as the CIO described it, "half-baked." I spoke with the vendor's development manager, who essentially admitted that they did adhere strictly to fixed timebox iterations and, as a result, occasionally some features were not completely implemented. The vendor saw no problem with this and viewed their development methodology as quite excellent, completely ignoring the viewpoint of the customer.

Although agile has its challenges, let's not lose sight of the challenges often seen in waterfall.

4.11 Waterfall Pitfalls

Agile enthusiasts have long described the many pitfalls and problems inherent in following the waterfall software methodology. In Chapter 14, "Agile in a Non-Agile World," we will discuss these and other challenges as well, but also acknowledge that there are times when waterfall is the only choice. From the perspective of agile process maturity, we need to understand exactly where waterfall is problematic so that we do not make the same mistakes in our agile or hybrid agile processes.

Waterfall, as envisioned by Winston Royce, was iterative in nature. But waterfall fails when you try to define requirements that are not yet understood. Many organizations go through exhaustive planning exercises that are essentially an effort to plan what is not yet known and understood. When creating a plan, you need to identify the things that are not yet well understood as project risks. Risk itself is not inherently bad. Many organizations, including trading

^{9.} Royce, Winston W. (1970). "Managing the Development of Large Software Systems." In: Technical Papers of Western Electronic Show and Convention (WesCon) August 25–28, 1970, Los Angeles, USA.

firms, actually thrive on risk. It is also essential to create adequate documentation and to keep it updated as necessary. Many organizations spend so much time trying to track requirements and create exhaustive project plans that they leave no time to actually get to software development and have to rush to make project deadlines. This dysfunctional approach can result in defects and significant technical debt.

Mature agile processes take a pragmatic approach to requirements definition and tracking while also establishing enough of a project plan to communicate dates and deliverables to all stakeholders. There are times when documentation is not negotiable, whether your project is using agile or waterfall.

Essentials

- Planning the unknown
- Failing to manage risk
- Documentation outdated
- No time for coding since we spent our time planning

4.11.1 Mired in Process

We often see organizations that are simply mired in their waterfall processes. These groups typically take a very rigid approach to planning and requirements gathering. Although sometimes waterfall makes sense, it is essential to always be pragmatic and avoid getting mired in your own processes. When this happens, we have seen teams where it actually became part of the culture to pretend to be following the process.

4.11.2 Pretending to Follow the Process

One of the most dysfunctional behaviors we often see is organizations that require complete adherence to waterfall processes, which results in team members being forced to pretend to be following these rigid waterfall processes. In these circumstances we find people who feel pressured into creating and following plans even when they really do not have all of the necessary details, or creating requirements specifications that document features that are not yet well understood. If management forces employees to follow waterfall in a rigid and dysfunctional way, then they really have no choice but to smile and pretend to follow the process. The better way is to create mature agile processes that include both the items on the left of the agile manifesto and the items on the right.

4.12 The Items on the Right

The agile manifesto teaches us to value individuals and interactions over processes and tools, working software over comprehensive documentation, customer collaboration over contract negotiation, and responding to change over following a plan. But mature agile processes must have robust processes and tools, adequate documentation, and plans. You also don't want to try to engage with customers without well-written contracts and clear agreements. The items on the right side of the agile manifesto are actually very important. It is also important to adjust your ceremony for the environment and culture in which your organization is operating.

4.12.1 Adjusting Ceremony

Agile processes are said to be "light" in terms of ceremony, which means that they are not overly burdensome with rigid verbose rules and required procedures, which are inherent in creating IT controls. Mature agile processes are able to adjust the amount of ceremony required to avoid mistakes and still get the job done. Although right-sizing the amount of process is a must-have, so is coexisting with non-agile processes when necessary.

4.13 Agile Coexisting with Non-Agile

There are many times when agile simply *must* exist with non-agile processes. This is the real world that many agile practitioners find so difficult to accept. We work with many large banks and financial services firms where agile must coexist with non-agile processes. This is often the case when large organizations must have IT governance in place to ensure that senior management can make decisions based upon adequate information.

4.14 IT Governance

IT governance is all about providing information to senior management so that the right decisions can be made. Many agile processes suffer from failing to provide adequate information to senior managers. Mature agile processes provide enough information so that senior management can make the right decisions in support of the development effort. IT governance is closely aligned with providing transparency.

4.14.1 Providing Transparency

Mature agile processes provide the transparency that is essential to help all stakeholders understand the tasks that they have to complete and especially how their work affects the work of other members of the team. Processes, and especially workflows, help the entire team understand what needs to be done on a day-to-day basis. This is exactly where having just enough process can help you get the job done and avoid costly mistakes. Above all, you want to have an ALM that follows the agile principles.

4.15 ALM and the Agile Principles

Mature agile processes should obviously adhere to agile principles. The agile ALM is customer-centric and facilitates the early and continuous delivery of valuable software. We welcome changing requirements, even late in development, and harness change for the customer's competitive advantage. The agile ALM should help deliver working software by frequently facilitating daily collaboration between all stakeholders, including businesspeople and developers. Projects should be built around motivated individuals with the environment and support they need while encouraging face-to-face interactions. Working software is the primary measure of progress.

The agile ALM should promote sustainable development, including a constant pace throughout the duration of the project. There also should be continuous attention to technical excellence and good design enhancing agility, along with valuing simplicity instead of overly complex design and processes. The agile ALM empowers the cross-functional self-organizing team, resulting in the best architectures, requirements, and designs. The mature agile ALM also includes regular opportunities to reflect on how the process can become more effective, tuning and adjusting its processes and behavior. The mature agile process adheres to these agile principles on a constant and reliable basis. This is why you need to start off with processes that are repeatable and predictable.

4.16 Agile as a Repeatable Process

Mature agile processes must be repeatable above all else. Even the best process will be of little value if it cannot be used reliably across all of the projects and groups involved with completing the work. Closely related is the need for scalability.

4.16.1 Scalability

Scalability means that the mature agile process can be used reliably across the enterprise. We often find that this is exactly where organizations struggle the most. We will review some tactics to help ensure that your processes can scale to the enterprise in Chapter 19, "Integration across the Enterprise." Another key aspect of agile process maturity is ensuring that you deliver on time and within budget.

4.16.2 Delivering on Time and within Budget

We see many agile teams struggling with the reality that no one is going to give them a blank check and tell them to take their time on delivering results. Mature agile processes should provide enough planning and structure to help ensure that the software can be delivered on time and within budget. Unless your senior management team is clairvoyant and just anticipates your team's every whim, you will need to communicate what you need to get the job done. This should include a clear idea of the timeframe required and the budget that will help ensure success of the project. This is particularly essential when considering the quality of the software that you deliver.

4.16.3 Quality

Mature agile processes must ensure that quality is a top priority. This requires a strong focus on robust automated testing and benefits greatly from thorough test planning. Well-written test cases can help supplement even incomplete requirements documents. Mature agile processes cannot survive without a strong focus on quality and testing. W. Edwards Deming, regarded by many as the father of quality management, was well known for explaining that quality must be built in from the very beginning of the software and systems lifecycle. This is particularly true in mature agile processes.

4.17 Deming and Quality Management

Many of the lessons from Deming are a main focus of the agile ALM, and we will point them out throughout this book. Testing is essential, but there are many other ways to build quality into the agile ALM.

4.17.1 Testing versus Building Quality In

Application testing is a must-have. But quality has to be built in from the very beginning. Code reviews and inspections are among the tools that help ensure

quality is built into the product from the very beginning. Ensuring that requirements are well defined is essential for ensuring high-quality systems. The agile ALM provides a comprehensive framework of best practices to help build quality into the product from the very beginning. It is also the best way to help improve productivity.

4.17.2 Productivity

Technology professionals often find themselves mired in the quagmire of trying to get work done efficiently. The mature agile ALM helps avoid mistakes and rework that is so often the reality of today's software and systems development effort. One of the most effective practices to improve productivity is rapid iterative development.

4.18 Agile Maturity in the Enterprise

Implementing processes across any large organization can be very challenging, and agile process maturity should be measured across the enterprise. While we are not advocating comparing groups to each other, which could actually be counterproductive, we do want to have common criteria to help each team plan their own process improvement efforts. It is best to understand processes within the group context itself. We have seen teams that had technical flaws in their processes, tools, or procedures and in one group these issues presented a significant challenge, but for another it was almost irrelevant. For example, we have seen teams lack strong version control procedures but somehow manage to avoid problems that we would have expected through sheer force of will or even manual controls. Obviously these situations are optimal, but still each team may have a very different view of their priorities and pain points. We implement agile processes consistently across the enterprise, while still understanding that each team may have a somewhat different culture, environment, and priorities. We can manage this balance by establishing the goals and objectives while understanding that there could be some difference in processes, tools, and procedures.

4.18.1 Consistency across the Enterprise

Process maturity models can be helpful in establishing common criteria to help ensure consistency across the enterprise. We also use industry standards and frameworks as a source of consistent best practices to implement across the enterprise. For example, we might ask a team to explain how they implement automated build, package, and deployment, including their procedures to verify and validate that the correct code has been deployed. Teams are often quite upfront about what they are doing well and what could be improved. Helping each team to focus on its own perceived priorities is essential for successful process improvement. But there is also room for ensuring that industry best practices are implemented consistently across the firm. This work requires excellent communication and even some good marketing of the new approach.

4.18.2 Marketing the New Approach

We never assume that teams will just automatically agree to implement the best practices that we advocate. Sometimes, it is best to help a team create its own plan. We balance this approach with enterprise process improvement efforts to essentially market industry best practices using the latest processes and tools. Throughout this effort it is essential to continuously focus on process improvement.

4.19 Continuous Process Improvement

The most effective way to implement mature agile processes is to take an agile and iterative approach to implementing the agile ALM itself. This means that you need to be continuously working toward excellence. Learning from mistakes is par for the course, and effective processes should also be self-correcting.

4.19.1 Self-Correcting

Process improvement is not without its challenges. The important thing is to ensure that your processes correct themselves and evolve. Being able to improve your processes is much easier if you are able to measure them and demonstrate progress over time.

4.20 Measuring the ALM

We tend to be wary of overengineering the measurement process, as some teams tend to try to game the measurement. With any measurement approach, it is important to consider validation up-front. This is especially true with regard to metrics.

4.20.1 Project Management Office (PMO) Metrics

Metrics, including those used in project management, can be very important. More importantly, selecting valid and verifiable metrics is key to ensuring a successful measurement approach leading to quantifiable process improvement. Our experience has been that less is more in this case, and the best approach is to select a few metrics that are valid and verifiable. Establishing an in-house metrics program is very important. It is also important to ensure that your vendors do the same.

4.21 Vendor Management

Vendors often have strong sales and marketing functions that sometimes include information on their processes, which can include metrics. It is important for you to review and understand your vendors' criteria. We have had many times when we were asked to review vendor programs and give our recommendations on ensuring that the vendor approach was aligned with our client's requirements. It has been our experience that many vendors welcome this input and where there are gaps, they should be understood as well. Although agile process maturity is typically focused on software, we often review processes around hardware development as well.

4.22 Hardware Development


Hardware development is often dependent upon a waterfall approach because half an incomplete circuit chip is often not very helpful. Our effort is to align the agile ALM with the engineering lifecycle required to design and implement hardware. This is often required when we consult with firms that create firmware.

4.22.1 Firmware

Firmware is software that must be created and embedded in the hardware that consists of the complete hardware-software component. We view agile process maturity as part of this alignment and have seen teams succeed quite well even when using a hybrid waterfall approach for the hardware and an agile approach for the firmware.

4.23 Conclusion

There are many factors to consider when creating a mature agile process. We have introduced and reviewed many of the issues involved with creating mature agile processes. The agile ALM needs to be aligned with the technology, environment, and culture of the team and the organization within which it will operate. Rarely do we see teams get this right the first time, and the most successful groups take an agile iterative approach to creating their agile ALM.



Index

<i>Note</i> : Locators followed by an italicized	Agile principles
<i>n</i> indicate a footnote.	agile process maturity, 69-70, 76
	under ALM, 76
A	in IT operations, real-world example,
A priori change control, 19	210
A priori changes, 177	list of, 54–56
Aggressive team members, 331–333	service desks, 210
Agile ALM	Agile process maturity
agile manifesto, 56–57	adjusting ceremony, 75
agile principles, 54–56, 76	agile principles, 76
customer collaboration, 58–59	applying the principles, 69–70
designing circuit chips, real-world	coexisting with non-agile projects, 75
example, 58	consensus within the agile community
DevOps for customers, 59	71
documentation, 60	consistency across the enterprise,
fixed timebox sprints, 57–58	78–79
getting started, 50–51	continuous process improvement, 79
goals of, 49–50	delivering on time within budget, 77
hybrid of agile and non-agile methods.	in the enterprise, 78–79
See Hybrid agile.	epics and stories, 70
importance of, 50	firmware development, 80
organizational culture, 51–52	getting started, 62–64
paradigm shift, 51-52	goals of, 62
RAD (rapid application development),	hardware development, 80
52–54	importance of, 62
rapid iterative development, 52-53	IT governance, 75–76
requirements, 59–60	in law enforcement, real-world exam-
standard terminology, 51	ple, 66
user test cases, 59–60	marketing the new approach, 79
Agile manifesto	measuring the ALM, 79-80
items on the left, 56	one CIO's view, real-world example,
items on the right, 56, 75	73
principles of, 56-57. See also specific	PMO (project management office)
principles.	metrics, 80
responding to change over valuing a	problems with, 71–73
plan, 118	quality, 77
standards and frameworks, 68	recognition by the agile community,
working software over comprehensive	70–71
documentation, 110–111	recognizing an immature process, 72

Agile process maturity, continued	ALM (application lifecycle management)
repeatable processes, 76–77	overview
requirements, 69–70	addressing the business silo, 13
scalability, 77	audit and regulatory compliance, 24
self correction, 79	automation, 21
test cases for trading systems, real-	build engineering, best practices, 18
world example, 70	business focus, 11–15
transparency, 76	change management, best practices, 19
vendor management, 80	change management, goal of, 22
version control, real-world example,	CI (continuous integration), 21–22
63	cloud-based computing, 24-25
Agile process maturity, overview	core configuration management,
coexistence with non-agile projects,	17–21
68	definition of ALM, 8-10
comprehensive processes, 66-67	deployment, best practices, 20-21
continuous process improvement, 69	deployment, continuous. See CD (con-
dysfunctional agile, 65	tinuous deployment).
IT governance, 67–68	versus development lifecycle, 9
planning, 68–69	DevOps, 23
principles of, 64–65	environment management, best prac-
purity measure, 64	tices, 19
scalability, 66	financial systems infrastructure, real-
standards and frameworks, 68	world example, 14
traceability, 67	integration across the enterprise, 25
transparency, 67	IT governance, 23
Agile processes	IT operations, 22–23
agile development <i>versus</i> iterative	mature processes versus fluid, 16-17
development, 16–17	QA (quality assurance), 25
disasters, transitioning from hybrid	rapid iterative development, 17
agile to agile, 255	release management, best practices,
hybrid of agile and non-agile methods.	19–20
See Hybrid agile.	retrospectives, 23
Agile service catalog, real-world example,	risk, from a business focus, 13–15
186	role of personality, 26
ALM (application lifecycle management)	scope of, 9
agile methodology. See Agile ALM.	SDLC (software development life
build engineering, 98–99	cycle), 10–11
change management. See Change	source code management, best prac-
management.	tices, 17–18
future of, 347–349	testing, 25
getting started, 7–8	Ambler, Scott, 347
goals of, 4–5	American Foundation for the Blind
importance of, 5–6	(AFB), 218
mainframe. See Mainframe ALM.	Anderson, Hans Christian, 71–72
purpose of, 6	Application design, automating, 111
versus software delivery lifecycle, 7	Application management, IT operations,
versus systems delivery lifecycle, 7	208

Applications, testing, 39	OCC (Office of the Comptroller of the
Archetypes, 319	Currency), 282
Assessing success, with retrospectives,	oversight of securities firms, 280
235–236	Sarbanes-Oxley Act of 2002, 278-280.
Attended automation	See also ISACA Cobit.
agile ALM, 104	self-administered risk assessment
continuous deployment, 145	surveys, 280
DevOps, real-world example, 226	for senior management responsibility,
A-type personality, 331–333	278–280
	Audit and regulatory compliance, real-
assessing existing practices, 283–284	world examples
audit and accountability, 277	audit and accountability, 277
essential requirements, 283	internal audits, 276
	Automation
getting started, 274–275	application design, 111
goals of, 273–274	attended automation, 104
identifying standards and frameworks,	change management, real-world exam-
275	ple, 173
importance of, 274	code quality instrumentation, 111–112
improving quality and productivity,	deployment, 225–227
283	DevOps, 115–116, 230
internal audits, 275-276	environment management, 114–115
IT controls, 275–276	epics and stories, creating, 111
IT governance, 271	getting started, 104, 107
overview, 24	goals of, 103
retrospectives, 244	gold copies, 114–115
Audit and regulatory compliance, federal	help desks, 116–117
guidelines	for implementation, 119
banking oversight, 282	importance of, 103–104
Cobit as framework for IT controls,	incident management, 117
280	IT operations, 195–196
COSO (Committee of Sponsoring	IT workflow, real-world example, 196
Organizations), 279	keyman risk, 108
essential components of internal con-	lifecycle management, 109
trol, 279	operations, 116
FINRA (Financial Industry Regulatory	overview, 21
Authority, Inc.), 280	PMO (project management office), 118
GAO (Government Accountability Of-	problem escalation, 117-118
fice), 281–282	process modeling, 108
guidelines on internal controls, 282	project management, 118
HIPAA (Health Insurance Portability	requirements management, 110-111
and Accountability Act) (1966),	seamless integration, 109-110
280–281	service desk, 117
ISACA Cobit, 281. See also Sarbanes-	systems design, 111
Oxley Act of 2002.	TDD (test-driven development),
management assessment of internal	113–114
controls, 278–279	test case management, 112–113

Automation, continued	build robots, creating, 99-100
testing the lifecycle, 112	build tools, 101
tool agnosticism, 106	building quality in, 100
tools for. See Tools, for automation.	code scans, 100
use cases, defining, 119	compile dependencies, 98
workflow, 108	components of the build, 93–94
workflow, continuous deployment,	cryptographic hashes, 96
148–150	definition, 91
Automation, build engineering	detecting unauthorized changes,
the application build, 94–95	96–97
automation tools, 94	failing fast, 94-95
build robots, 99	failure, real-world example, 94
code scans, 100	getting started, 92–93
detection of unauthorized changes,	goals of, 91–92
96–97	hackers, 95
unit tests, 100	IDEs (integrated development environ
Autonomy, 339	ments), 93
	importance of, 92
В	independent builds, 99–100
Banking oversight, federal guidelines,	instrumenting the code, 101
282	physical configuration audit, 98
Banking systems	secure trusted base, creating, 95-96
change management, real-world exam-	stopping the line, 94–95
ple, 165–166	unit tests, 100
continuous deployment, real-world	version IDs, 97–98
example, 156	Build farms. See CI (continuous integra-
Baseball players and mistakes, real-world	tion), build farms.
example, 236	Build management, cloud-based ALM,
Baselining, 96–97	289
Bimonthly deployments, real-world	Build robots, creating, 99-100
example, 146–147	Build servers. See CI (continuous integra
Blaming, 132–133	tion), build farms.
The blind, real-world example of deliver-	Build tools, 101
ing retrospectives, 238–239	Building quality in, build engineering,
Boehm, Barry, 53	100
Books and publications	Business continuity, 230
Configuration Management Best	Business focus, overview, 11–15
Practices: Practical Methods that	Business management, IT operations,
Work in the Real World, 18, 348	205–206
The Software Project Manager's	Business silos. See Silo mentality.
Bridge to Agility, 6	
Broderick, Stacia, 6	C
B-type personality, 331–333	CAB (change advisory board), 176,
Build engineering	202. See also CCB (change control
in the ALM, 98–99	board).
automation. See Automation, build	Canary deployment, cloud-based ALM
engineering.	real-world example, 290
baselining, 96–97	CASE (computer-aided software engi-
best practices, 18	neering), 53

CBOE (Chicago Board Options Ex-	rapid incremental deployment,
change) shut down, real-world	143–144
example, 329	repeatability, 147–148
CCB (change control board), 176, 291.	risk assessment, 153-154
See also CAB (change advisory	risk management, 153-154
board).	risk management container-based
CD (continuous deployment)	deployment, 144–145
addressing the culture, 141	sarin gas, real-world example,
attended automation, 145	154–155
banking system, real-world example,	smoke testing, 156–157
156	in the software development process,
bimonthly deployments, real-world	41
example, 146–147	traceability, 147-148
breaking into smaller pieces, 145-146	training, 147
CI (continuous integration), 138	trusted base, 151-152
container-based deployment, 144	validation, 150–151
versus continuous delivery, 22,	verification, 150–151
139–140	walkthroughs, 154-155
copying files, 142	WIP (work in progress), 149
data processing director, real-world	workflow automation, 148-150
example, 149	Center for Internet Security (CIS), 209
definition, 22	Centralized service desks, 210
deployment pipeline, 141–142	Ceremony
dress rehearsal, 154-155	adjusting, 75
eliminating problems, real-world	in agile process maturity, 62
example, 41	definition, 12
emergency medical tech, real-world	retrospectives, 245
example, 142	Change advisory board (CAB), 176,
environments that mirror production,	202. See also CCB (change control
152–153	board).
ergonomics, 150	Change control
failure, 155	bypassing on mainframe ALM, 301
getting started, 141	in the software development process,
goals of, 139–140	47
Hibernate, real-world example,	Change control board (CCB), 176, 291.
153–154	See also CAB (change advisory
identifying dependencies, 152	board).
importance of, 140	Change evaluation, standards and frame-
Kanban, 148–150	works, 204
Maven, real-world example, 153–154	Change management
monitoring, real-world example, 152	in ALM, 166
moving targets, real-world example,	best practices, 19
143–144	CAB (change advisory board), 176
nuclear power plant, real-world exam-	CCB (change control board), 176
ple, 150	change ecosystem, 167
overview, 22	cloud-based ALM, 290–292
plan B, 155–156	collecting feedback, 171–172
police force, real-world example, 149	command center, 169–170
practicing, 146-147	communication, 165–166

Change management, continued	preapproved changes, 180
compliance, 164	a priori changes, 177
continuous process improvement,	process change control, 179
183–184	RFC (requests for change), 177–178
cross-enterprise coordination, 180-181	SEPG (software engineering process
cross-platform coordination, 180	group), 179
escalating problems, 172-173	standard changes, 180
event monitoring, 168–169	Change management, process description
feedback loops, 171	change request boards, 174. See also
fiefdoms, 181	CAB (change advisory board);
getting started, 163–164, 177	CCB (change control board).
goal of, 22, 161	entry/exit criteria, 174-175
importance of, 162	overview, 173–174
incident response, 170–172	post-implementation reviews, 175. See
IT operations, 205–206	also Retrospectives.
last responsible moment, 118	pre-approved changes, 174
normal changes, 175	Change management, real-world
organizational structure, 176	examples
overview, 22	automation system, 173
pre-approved changes, 174, 175	banking systems, 165-166
a priori change control, 19	collecting feedback, 171-172
problem management, 172–173	global incident response, 170
problems <i>versus</i> incidents, 172–173	in a government agency, 181
publishing changes back to the system.	mainframe outage, 171
See Rebasing.	negative attitudes towards, 163
QA (quality assurance), 167–168	problems, learning from, 173
real-world example, 205-206	QA (quality assurance), 168
risk assessment, 164-165	service providers, 183
risk management, 164-165	storage, 162
SaaS change control, 182–183	technical debt, 165
SEPG (software engineering process	troubleshooting, 169
group), 166	upgrading a GPS, 183
in the software development process,	Change planning, software development
33–34	process requirements, 36
specialized change control, 182	Change request boards, change manage-
standard changes, 175	ment, 174
standards and frameworks, 202, 205	Chaos monkeys, real-world example, 227
testing, 167–168	Cherry picking, 124
traceability, 164	Chicago Board Options Exchange
troubleshooting, 169	(CBOE) shut down, real-world
vendor change control, 182	example, 329
Change management, change control	CI (configuration item)
topology	change status, tracking, 202
configuration control, 178–179	versus CI (continuous integration),
E-change control, 179–180	151n
emergency change control, 179	naming conventions, 203
gatekeeping, 177	status accounting, 203
normal changes, 180	version IDs, embedding, 97
overview, 176–177	version IDs, verifying, 151

CI (continuous integration)	best practices, 124-125
across the enterprise, 135–136	broken builds, fixing, 127
blaming, 132–133	finding issues, 126
build and deploy framework, 129	nightly builds, 133–134
challenges of, 123–124	problems, fixing, 126–127
cherry picking, 124	CI (continuous integration), real-world
code reviews, 127	examples
collaboration, 131–132	build farms, 128
communication, 131–132	information overload, 131
continuous deployment, 138	merges, 122
definition, 121	off-shore support and collaboration,
deployment, 136	132
fingering, 132–133	process managers, 137
getting started, 123	stock trading, 124
goals of, 121–122	tax preparation, 134
identifying milestone releases, 138	CI (continuous integration), tools for
importance of, 122–123	CI server, selecting, 134–135
integrating smaller units, 126	shared repositories, selecting, 135
late-binding integration, 122, 124	CIRT (critical incident response team),
Lean processes, 137–138	189–190
left-shift preflight builds, 129	CIS (Center for Internet Security), 209
merges, problems with, 125	Cloud capabilities, 287–288
overview, 21–22	Cloud-based ALM
	build farms, 128–129
preflight builds, 129	
principles of, 123	change management, 290–292
rapid iterative development, 86–87	cloud capabilities, 287–288
real-world example, 40	CMDB (configuration management
rebasing, 125	database), 296
right-shift preflight builds, 129	community editions of vendor tools,
server, selecting, 134–135	287
in the software development process,	cost control, 296
39	customer interface, 293–294
testing, 136	development environments, 295
traceability, 130–131	DevOps, 296
training and support, 136	DML (definitive media library), 296
tuning, 137–138	environment management, 295–296
vendor-provided resources, 129	getting started, 286–287
version control, 124–125	goals of, 285–286
CI (continuous integration)	gold copies, 295–296
versus CI (configuration item), 151n	importance of, 286
CI (continuous integration), build farms	IT operations, 209
cloud computing, 128–129	iterative development, 293
definition, 127	managing the lifecycle, 292
ON-PREM (on premises) hypervisors,	overview, 24–25
128–129	PaaS (Platform-as-a-Service), 287
real-world example, 128	planning, 296
virtualization, 128–129	risk management, 294
CI (continuous integration), frequency	SaaS (Software-as-a-Service),
benefits of, 126–127	287, 293

Cloud-based ALM, <i>continued</i> seamless integrations, 292–293 service provider change notification,	Communication. <i>See also</i> Collaboration; DevOps; Personality and ALM. anecdote: the ship and the lighthouse,
291 SLAs (service-level agreements), 294 test environments, 295 tools, 292	change management, 165–166 CI (continuous integration), 131–132 delivering bad news, 238
Cloud-based ALM, developing in the cloud	with management, real-world example, 14–15
build management, 289	planning, 197–198
canary deployment, real-world exam-	rhythms, 319
ple, 290	siloed mentality, 44–45
deployment, 290	with stakeholders, 44–45
nonrepudiation, 290	styles, 317
overview, 288	transparency to senior management.
release engineering, 289–290	See IT governance.
source code management, 288–289	up the chain of command, 264–265
Cloud-based ALM, real-world examples	Compile dependencies, build engineer-
bad service, 292	ing, 98
upselling, 292	Complexity management
CM (configuration management)	rapid iterative development, 86
assessment, 263 in ISACA Cobit, 205	in the software development process, 33–34
source code management, 17–18	Compliance, change management, 164
CMDB (configuration management database), 115, 296	Comprehensive processes, agile process maturity, 66–67
Cobit as framework for IT controls, 280	Computer-aided software engineering (CASE), 53
Code quality instrumentation, automating, 111–112	Configuration audits, 203, 228 Configuration change control, standards
Code reviews, CI (continuous integra-	and frameworks, 203
tion), 127	Configuration control, 178–179, 228
Code scans, 100	Configuration identification, standards
Collaboration. See also Communication;	and frameworks, 203
DevOps.	Configuration item (CI). See CI (configu-
CI (continuous integration), 131–132	ration item).
DevOps developers and operations,	Configuration management (CM). See
216–218	CM (configuration management).
off-shore support, real-world example,	Configuration Management Best Prac-
132	tices: Practical Methods that Work
Collective unconscious, 318–319	in the Real World, 18, 348
Command center for change management, 169–170	Configuration management database (CMDB), 115, 296
Commercial off-the-shelf (COTS) software, 32	Configuration verification, standards and frameworks, 203
Commercial tools <i>versus</i> open source, 106–107	Conflicts, DevOps developers and operations, 216
Committee of Sponsoring Organizations (COSO), 279	Consensus within the agile community, agile process maturity, 71

Consistency	Cryptographic hashes, 96
across the enterprise, agile process	Csikszentmihalyi, Mihaly, 335–336
maturity, 78–79	Customer collaboration, in agile ALM,
of purpose, 48	58–59
Container-based deployment, 144–145,	Customer interface, cloud-based ALM,
227–228	293–294
Continuous delivery	Customers, retrospective participation,
· ·	
versus continuous deployment, 22,	240
139–140	Cutting corners, real-world example, 44
feature toggle, 22, 139	Cybersecurity and the future of ALM,
hiding new features from the users. See	348–349
Feature toggle.	~
in the software development process, 41	D
Continuous deployment (CD). See CD	Data processing director, real-world
(continuous deployment).	example, 149
Continuous integration (CI). See CI (con-	Database administrators, real-world ex-
tinuous integration).	ample of communication with, 198
Continuous process improvement. See	The deaf, real-world example of deliver-
also Retrospectives, as process	ing retrospectives, 238–239
improvement.	Defect triage with retrospectives, 243
agile process maturity, 69, 79	Defects, linking to requirements, 110
change management, 183-184	Definitive media library (DML), 115, 296
DevOps, 231	Delivering on time within budget, agile
IT governance, 270	process maturity, 77
IT operations, 200	Deming, W. Edwards
in the software development process,	consistency of purpose, 48
48	importance of healthy behaviors,
Continuous testing, 311	335–336
Controlled isolation, rapid iterative	productivity, 78
development, 85–86	quality management, 77–78
Copying files, continuous deployment,	testing <i>versus</i> building quality in,
142	77–78
Core configuration management, over-	Deming, W. Edwards, driving out fear
view, 17–21	agile transformation, 72
Corporate politics, retrospectives, 245	communicating up the chain of com-
COSO (Committee of Sponsoring Or-	mand, 265
ganizations), 279	communicating with stakeholders, 44
Cost control, cloud-based ALM, 296	fear of criticism, 224
COTS (commercial off-the-shelf) soft-	organizational culture, 328
ware, 32	planning, 68
Crisis management, retrospectives,	
	testing requirements, 34
243–244	Dependencies, identifying for continuous
Critical incident response team (CIRT),	deployment, 152
189–190	Dependency control, DevOps, 227–228
Cross-enterprise coordination, change	Deployment
management, 180-181	automating, 225–227
Cross-functional teams, 220–221	automation, DevOps, 225
Cross-platform coordination, change	best practices, 20–21
management, 180	CI (continuous integration), 129, 136

Deployment, continued	importance of, 214
cloud-based ALM, 290	information security, 229
continuous. See CD (continuous	infrastructure as code, 229-230
deployment).	IT operations, 200
goal of, 21	knowledge management, 219-220
rolling back a promotion, 20-21	mainframe ALM, 302
Deployment pipeline, 141–142, 225–227	managing power and influence,
Designing circuit chips, real-world exam-	321–323
ple, 58	microservices, 227
Designing systems, in the software devel-	need for rapid change, 218-219
opment process, 37–38	organizational ecosystem, 222-223
Developer and operations collaboration,	overview, 23
real-world example, 217, 218	positive psychology, 342–344
Developer view, on transitioning from	QA (quality assurance), 229
hybrid agile to agile, 256	retrospectives, 241
Developers, retrospective participation,	secure trusted application base, 228
240	in the software development process,
Developing software. See Software devel-	43–44
opment process.	stakeholders, earlier involvement,
Development environments, cloud-based	223–224
ALM, 295	team size, 219
Development lifecycle, versus ALM, 9	two-pizza theory, 219
DevOps	waterfall development, 222
agile development, 221–222	DevOps, moving the process upstream
automating, 115–116	left-shift, 223–224
automating deployment, 225-227	overview, 223
automation, 230	right-shift, 224
business continuity, 230	DevOps, real-world examples
cloud-based ALM, 296	AFB (American Foundation for the
complexity, 230	Blind), 218
configuration audits, 228	attended automation, 226
configuration control, 228	chaos monkeys, 227
container-based deployments,	cross-functional teams, 221
227–228	deployment automation, 226
continuous process improvement, 231	developer and operations collabora-
cross-functional teams, 220–221	tion, 217, 218
for customers, 59	DevOps in development, 225
dependency control, 227–228	document review, 218
deployment automation, 225	earlier team involvement, 223
deployment pipeline, 225–227	getting started, 214, 215
developers and operations, collabora-	implementing DevOps, 215–216
tion and conflicts, 216–218	knowledge management, 220
in development, 224–227	management, effects on team behavior
disaster recovery, 230	221
document review, 218	moving the process upstream, 223
driving out silo mentality, 119	team size, 219
getting started, 214–215	two-pizza theory, 219
goals of, 213	volleyball behaviors, 221
implementing, 215–216	waterfall development, 222

DevOps in development, real-world	cloud-based ALM, 295-296
example, 225	overview, 19
Disaster recovery, 230	Epics and stories
Disciplined Agile Delivery, 347	agile process maturity, 70
Disk space shortage, troubleshooting,	automating creation of, 111
189	definition, 70
DML (definitive media library), 115, 296	in the software development process,
Document review, 218	36
Documentation	Ergonomics, continuous deployment, 150
agile ALM, 60	Escalating problems, change manage-
on an ambulance, real-world example,	ment, 172–173
12	Event monitoring, change management,
requirements for transitioning from	168–169
hybrid agile to agile, 257	Events
in the software development process,	definition, 168
42–43	monitoring, 188–189
working software over comprehensive	External audits, 277
documentation, 56, 110-111	Extremism in the workplace, 333–335
writing, real-world example, 43	
Dress rehearsal, continuous deployment,	F
154–155	Facilitating training, in the software
Driving out fear	development process, 47-48
agile transformation, 72	Facilities management, IT operations,
communicating up the chain of com-	207
mand, 265	Failing fast, definition, 94–95
communicating with stakeholders, 44	False positives, 96–97
fear of criticism, 224	Family vacation, real-world example of
organizational culture, 328	hybrid agile, 255
planning, 68	Feature toggle, 22, 139
testing requirements, 34	Federal guidelines. See Audit and regula-
Dysfunctional agile, agile process matu-	tory compliance, federal guidelines.
rity, 65	Feedback
E	change management, real-world example, 171–172
Eccentric behavior in the workplace,	from change management, 171-172
333–335	Feedback loops, change management,
E-change control, 179–180	171
Embedding testers, 312	Fiefdoms, change management, 181
Emergency change control, 179	Financial systems infrastructure, real-
Emergency medical tech, real-world	world example, 14
example, 142	Fingering, 132–133
Emperor's New Clothes, anecdote, 71-72	Finley, Michael, 332
Enterprise	FINRA (Financial Industry Regulatory
agile process maturity, 78-79	Authority, Inc.), 280
cross-enterprise change management,	Firmware
180–181	aligning software to, real-world exam-
Environment management	ple, 84
automating, 114-115	development, agile process maturity,
best practices, 19	80

Five-factor model of intergroup conflict,	Hierarchy of needs and drives, 339
323–324	HIPAA (Health Insurance Portability
Fixed timebox sprints, 57–58	and Accountability Act) (1966),
Fixing what isn't broken, real-world	280–281
example in retrospectives, 235	
	Hybrid agile
Flooding in an IT facility, real-world	coexisting with non-agile projects, 68
example, 207	definition, 15, 249
Football player, real-world example of	getting started, 250–251
retrospectives, 236–237	goals of, 249
Friedman, Meyer, 331	importance of, 250
Functional requirements, 35–36	pragmatic choices, 251
Functional testing, 39	versus waterfall method, 251–252,
Future of ALM, 347–349	254, 256
Tuture of Meivi, 547–547	
G	Hybrid agile, real-world examples
_	family vacation, 255
GAO (Government Accountability Of-	hidden agile, 250
fice), 281–282	making a baby in one month, 254
Gatekeeping, 177	management decision making, 258
Gold copies, 114–115, 295–296	measuring agility, 252
Government agency, real-world example	Hybrid agile, transitioning to agile
of change management, 181	agile disasters, 255
GPS upgrade, real-world example of	choosing an agile pilot, 253
change management, 183	decisions at last responsible moment,
Group dynamics. See Personality and	257
ALM, group dynamics.	defining requirements, 254
**	developer view, 256
H	documenting requirements, 257
Hackers, 95	information radiators, 256
Hardware development, agile process	IT governance requirements, 258
maturity, 80	mature agile, 258
Health Insurance Portability and Ac-	organizational ecosystem, 257–258
countability Act (HIPAA) (1966),	overview, 252–253
280–281	securing sensitive information, 256
Hedge fund trading systems, real-world	technology risk, 257
examples	tracking progress, 255
IT governance, 268	versus waterfall method, 256
IT operations, 188	T
Help desks. See also Service desks.	I
automating, 116–117	IDEs (integrated development environ-
avatars, real-world example, 194–195	ments), 93
real-world example, 193	Immature processes, recognizing, 72
virtual, real-world example, 194–195	Incident escalation, real-world example,
Help desks, IT operations	199
developers on, 195	Incident management, automating, 117
overview, 192–193	Incident response, 170–172, 190
remote work, 194	Incidents. See also Problems.
virtual, 193–195	CIRT (critical incident response team),
Hibernate, real-world example, 153–154	189–190
Hidden agile, real-world example, 250	escalating, 198-200

identifying with retrospectives,	goals of, 261–262
242–243	importance of, 262
IT operations, 212	learning from mistakes, 270
monitoring, 189–190	organizational ecosystem, 270
versus problems, 172–173	overview, 23
retrospectives, 236–237	requirements for transitioning hybrid
Information overload, real-world exam-	agile to agile, 258
ple, 131	retrospectives, 244
Information radiators, 256	risk management, 266–267
Information security, DevOps, 229	scalability and resources, 268
Infrastructure as code, 229–230	time and resource management,
In-group behaviors, 320–321	267–268
Instrumenting code, 101	workload assessment, 265–266
Insurance company use of RAD, real-	IT governance, real-world examples
world example, 53	configuration management assessment,
Integrated development environments	263
(IDEs), 93	hedge funds, 268
Integration across the enterprise	police force, 265
coordinating across systems, 307	reporting risks, 267
enterprise ecosystem, 308	senior management, best practices,
getting started, 306–307	270
goals of, 305	senior management, decision making,
importance of, 305–306	263
interfaces, 307–308	senior management, role of, 264
multiplatform, 307	tool selection, 266
overview, 25	trading firms, 268
procurement and standards, real-world	IT governance, senior management
example, 306	communicating up the chain of com-
release coordination, 308	mand, 264–265
Intergroup conflict. See Personality and	decision making, 263
ALM, intergroup conflict.	excessive direct involvement, 269
Internal audits, 275–276	reporting risks, 267, 269
International corporations, cultures of,	IT operations
317	application management, 208
Introspection and the postmortem,	automating, 116
327–329	automation, 195–196
ISACA Cobit, 205, 281	business management, 205–206
ISO 12207, 30–31	change management, 205–206
ISO 15288, 32	CIRT (critical incident response team), 189–190
IT controls, audit and regulatory compli-	
ance, 275–276	CIS (Center for Internet Security), 209 cloud based, 209
IT governance	
agile process maturity, 67–68, 75–76	communication planning, 197
audit and regulatory compliance, 271	continuous process improvement, 200
communicating up the chain of com-	controls, 206
mand, 264–265	DevOps, 200
continuous process improvement, 270	facilities management, 207
delays, 268–269	getting started, 186–187 goals of, 185–186
getting started, 202-203	guais 01, 103–100

IT operations, continued	IT facilities management, 207
importance of, 186	KCG (Knight Capital Group), 187
incident escalation, 198-200	knowledge management, 195-196
incidents, 212	mainframe programmers, 191-192
interfacing with vendor operations, 209	offshoring production support, 191–192
knowledge management, 195–196, 212	outsourcing service desks, 211–212 rebooting the system, 190
management, 206-207	segregation of duties, 207
middleware support, 208	standards and frameworks, 201
organizational silos, 197	troubleshooting disk space shortage,
outsourcing, 209	189
overview, 22–23	VCS (version control system) failure,
problem escalation, 198–200	197
problems, 212	virtual help desks, 194-195
product management, 205–206	workflow automation, 196
production support, 191–192	working across time zones, 193
retrospective participation, 241	IT operations, service desks. See also IT
security, 208–209	operations, help desks.
shared services, 208	agile principles, 210
technical management, 206	centralized, 210
workflow automation, 196	outsourcing, 211–212
IT operations, help desks. See also IT	overview, 210
operations, service desks.	specialized, 211
developers on, 195	staffing, 211–212
overview, 192–193	vendor escalation, 211
remote work, 194	virtual, 211
virtual, 193-194	IT operations, standards and frameworks
virtual world, 194–195	CAB (change advisory board), 202
IT operations, monitoring the	change evaluation, 204
environment	change management, 205
events, 188–189	change management processes, 202
incidents, 189–190	configuration audit, 203
problem management, 190–191	configuration change control, 203
IT operations, real-world examples	configuration identification, 203
agile principles, 210	configuration management, 205
agile service catalog, 186	configuration verification, 203
change management, 205-206	ISACA Cobit, 205
communication planning, 197–198	ITIL v3, 201–204
database administrators, communica-	knowledge management, 204-205
tion with, 198	need for, 201
escalating problems and incidents,	overview, 201
199	RCV (release control and validation
fixing what's not broken, 187	framework). See ITIL v3.
flooding, 207	RDM (release and deployment man-
hedge fund trading systems, 188	agement), 203–204
help desk avatars, 194–195	request fulfillment, 204
help desks, 193	SACM (service asset and configuration
incident response, 190	management), 202-203

Lifecycle phases, defining in the software
development process, 41–42
Lifecycle testing, automating, 112
Lifeguard rule, QA and testing real-world
example, 310
The lighthouse and the ship, anecdote, 45
M
Mainframe ALM
DevOps, 302
getting started, 300–302
goals of, 299
importance of, 299–300
overview, 25
Mainframe ALM, real-world examples
bypassing change control, 301
defining the ALM, 300–301
mainframe culture, 300
outages, 171
programmers, 191–192
root access, 302
tribal knowledge, 300–301
Mainframe culture, 300
Maintenance and bugfixes, in the soft-
ware development process, 46
Maintenance of the lifecycle, in the soft-
ware development process, 47
Making a baby in one month, hybrid
agile real-world example, 254
Management. See also Senior
management.
decision making, hybrid agile real-
world example, 258
effects on team behavior, real-world
example, 221
traits of strong leaders, 336
Marketing the new agile approach, 79
Martin, James, 53
Maslow, Abraham, 339
Mature agile
hybrid agile, transitioning to agile,
258
one CIO's view of agile process matu-
rity, real-world example, 73
Mature processes versus fluid, 16–17
Maven, real-world example, 153-154
Measuring agility, real-world example,
252
Meetings, retrospectives, 241

Merges	Off-shore support and collaboration,
continuous integration problems with,	real-world example, 132
125	Offshoring production support, real-
real-world example, 122	world example, 191–192
Metrics	ON-PREM (on premises) hypervisors,
measuring agility, real-world example,	128–129
252 measuring the ALM, 79–80	Open source tools <i>versus</i> commercial, 106–107
PMO (project management office)	Operations. See IT operations.
metrics, 80	Organizational culture, agile ALM, 51–52
retrospectives, 245	Out-group behaviors, 320–321
Microservices, 227	Outsourcing
Middleware support, IT operations, 208	IT operations, 209
Milestone releases, identifying, 138	service desks, 211–212
Mistakes	Overly agreeable people, 323–325
as feedback loops, retrospectives, 236,	Oxley, Michael, 278
237	
management reaction to, 327	P
Mistakes, learning from	PaaS (Platform-as-a-Service), 287
crises as opportunities, 48	Paradigm shift for agile ALM, 51-52
IT governance, 270	Personality and ALM
in a police force, real-world example, 52	archetypes, 319
positive psychology of, 340–342	collective unconscious, 318-319
Monitoring continuous deployment, real-	communication rhythms, 319
world example, 152	communication styles, 317
Motivation through threats, 334	goals of, 315
Moving the process upstream	importance of, 315–316
left-shift, 223–224	international corporations, 317
overview, 223	keyman risk, 317
real-world example, 223	managerial conflicts, real-world exam-
right-shift, 224	ple, 316
	organizational structures, 317-318
N	in retrospectives, 237
New York Stock Exchange crash, 97-98	role of, overview, 26
Nonfunctional requirements, 36	Personality and ALM, getting started
Nonrepudiation, 290	organizational psyche, 318-319
Normal changes, 175, 180	understanding the culture, 316–318
Nuclear power plant	Personality and ALM, group dynamics
continuous deployment, real-world	driving out silos, 320–321
example, 150	in-group and out-group behaviors,
testing, real-world example, 39	320–321
O	managing power and influence, 321–323
OCC (Office of the Comptroller of the	overview, 320
Currency), 282	Personality and ALM, intergroup conflict
OCEAN (openness, conscientiousness,	desired personality traits, 328
extraversion, agreeableness, neuroti-	five-factor model, 323–324
cism) model of intergroup conflict,	introspection and the postmortem,
323–324	327–329

learned helplessness, 325-327	Probing and questioning, retrospectives,
management reaction to mistakes, 327	241
OCEAN (openness, conscientiousness,	Problem escalation
extraversion, agreeableness, neu-	automating, 117-118
roticism) model, 323-324	IT operations, 198–200
overly agreeable people, 323-325	real-world example, 199
Personality and ALM, positive	Problem management
psychology	change management, 172-173
autonomy, 339	CIRT (critical incident response team),
benefits of, 335–337	189–190
in DevOps, 342–344	Problems. See also Incidents.
hierarchy of needs and drives, 339	CIRT (critical incident response team),
learning from mistakes, 340–342	189–190
pillars of, 337–338	escalating, 198-200
team motivation, 339–340	identifying with retrospectives,
traits of strong leaders, 336	242–243
Personality and ALM, stress management	versus incidents, 172-173
aggressive team members, 331–333	IT operations, 212
eccentric behavior in the workplace,	learning from, real-world example,
333–335	173
extremism in the workplace, 333-335	monitoring, 189–191
learned complacency, 329–331	versus problems, 172–173
motivation through threats, 334	retrospectives, 236–237
personality types, 331–333	Process change control, 179
type A and B personalities, 331–333	Process managers, real-world example,
Personality types, 331–333	137
Physical configuration audit, 98, 115	Process maturity. See Agile process
Pilot system. See Proof of technology.	maturity.
Planning	Process modeling, automating, 108
agile process maturity, 68-69	Processes
as a barrier to efficiency, 5	adjusting ceremony, 75
cloud-based ALM, 296	testing, 39
testing processes, 311–313	Product management, IT operations,
Platform-as-a-Service (PaaS), 287	205–206
Platforms, cross-platform change man-	Production support
agement, 180	IT operations, 191–192
PMO (project management office)	in the software development process,
automating, 118	45–46
metrics, 80	Productivity, improving through audit
POC (proof-of-concept), 106, 119	and regulatory compliance, 283
Police force, real-world examples	Project management, automating, 118
continuous deployment, 149	Project management office (PMO)
IT governance, 265	automating, 118
Positive psychology. See Personality and	metrics, 80
ALM, positive psychology.	Proof of technology, real-world example,
Postmortems, introspection, 327–329	8
Preapproved changes, 174, 175, 180	Proof-of-concept (POC), 106, 119
Preflight builds, 129	Psychology of personality. See Personal-
Principles, of agile process maturity, 64–65	ity and ALM, positive psychology.

Publishing changes back to the system. See Rebasing. Purity measure, agile process maturity, 64	RDM (release and deployment management), 203–204 Repeatability, continuous deployment, 147–148
Q QA (quality assurance). See also Testing. change management, 167–168 continuous testing, 311 DevOps, 229 ensuring quality, 313–314 getting started, 310–311 goals of, 309 importance of, 309–310	Rebasing, 125 Rebooting the system, real-world example, 190 Recognition by the agile community, agile process maturity, 70–71 Red tape. See Ceremony. Regulatory compliance. See Audit and regulatory compliance. Release engineering, cloud-based ALM, 289–290
overview, 25 planning the testing process, 311–313 test cases, creating, 313 withholding information from, real-	Release management best practices, 19–20 goal of, 20 overview, 19–20
world example, 113 QA (quality assurance), real-world examples bypassing quality assurance, 311 embedding testers, 312 first rule for lifeguards, 310 testing framework, creating, 312	Repeatable processes, agile process maturity, 76–77 Request fulfillment, standards and frame works, 204 Requests for change (RFCs), 177–178 Requirements agile ALM, 59–60
Quality building in, build engineering, 100 building in <i>versus</i> testing, 77 improving through audit and regulatory compliance, 283	agile process maturity, 69–70 ALM effect on, 12–13 for audit and regulatory compliance, 283 linking to defects, 110
RAD (rapid application development),	in the software development process. See Software development process, requirements.
52–54 Rapid incremental deployment, 143–144 Rapid iterative development agile ALM, 52–53 in ALM, overview, 17 CI (continuous integration), 86–87	tracking to test cases, 110 for transitioning from hybrid agile to agile, 254, 257 Requirements management, automating, 110–111 Resource and time management, IT gov-
controlled isolation, 85–86 designing architecture, 87 development view, 85 getting started, 84–85 goals of, 83 importance of, 84	ernance, 267–268 Responding to change over valuing a plan, 56, 118 Retrospectives. <i>See also</i> Reviews. audit and regulatory compliance, 244
managing complexity, 86 technical risk, 85, 87 technology, 87 VCS (version control system), 87	corporate politics, 245 as crisis management, 243–244 defect triage, 243 DevOps, cross-functional view, 241

epics and stories, 241	RFCs (requests for change), 177–178
getting started, 234	Right-shift
goals of, 234	moving the process upstream, 224
importance of, 234	preflight builds, 129
incidents and problems, 242-243	Risk assessment
as leadership, 241-242	change management, 164-165
metrics and measurement, 245	continuous deployment, 153-154
overview, 23	vendor risks, 32
probing and questioning, 241	Risk management
red tape, 245	change management, 164-165
risk management, 244	cloud-based ALM, 294
running the meeting, 241	continuous deployment, 153-154
supporting IT governance, 244	IT governance, 266–267
supporting ITIL, 242–243	retrospectives, 244
use cases, 241–242	self-administered risk assessment
vendor management, 244-245	surveys, 280
Retrospectives, as process improve-	Risks
ment. See also Continuous process	from a business focus, 13–15
improvement.	cloud-based resources, 129
assessing success, 235–236	keyman, 108
delivering bad news, 238	reporting, real-world example, 267
incidents and problems, 236-237	technical risk, rapid iterative develop-
mistakes as feedback loops, 236,	ment, 85, 87
237	vendor-provided resources, 129
overview, 235	Robbins, Harvey, 332
personality factors, 237	Root access, mainframe ALM, 302
Retrospectives, delivery modes	Rosenman, Ray, 331
online, 239	Royce, Winston, 256
in person, 238–239	Rubin, Ken, 347
teleconference, 239	
video conferencing, 239	S
virtual worlds, 239-240	SaaS (Software-as-a-Service), 287, 293
Retrospectives, participant perspective	SaaS change control, change manage-
customers, 240	ment, 182–183
developers, 240	SACM (service asset and configuration
operations, 241	management), 202-203
testers, 240	SAFE (Scaled Agile Framework), 347
Retrospectives, real-world examples	Sarbanes, Paul, 278
baseball players and mistakes, 236	Sarbanes-Oxley Act of 2002, 278-280
delivery by the blind or deaf,	Sarin gas, real-world example of continu
238–239	ous deployment, 154–155
fixing what isn't broken, 235	Scalability
football player, 236–237	agile process maturity, 66, 77
mistakes as feedback loops, 236	and resources, IT governance, 268
Reviews. See also Retrospectives.	Scientific Management, 10
after change management, 175	SCMP (software configuration manage-
code, 127	ment plan), 203
document, 218	Scope, of ALM, 9
post-implementation, 175	Scope creep, real-world example, 11

SDLC (software development life cycle),	SEPG (software engineering process
29. See also ALM (application	group), 47, 166, 179
lifecycle management); Software development process.	Service asset and configuration management (SACM), 202–203
developing, real-world example, 42	Service desk, automating, 117
managing, real-world example, 30	Service desks. <i>See also</i> Help desks.
overview, 10–11	agile principles, 210
versus software development process,	centralized, 210
29–31	outsourcing, 211–212
versus systems development, 32	overview, 210
Seamless integrations, cloud-based ALM,	specialized, 211
292–293	staffing, 211–212
Secure trusted base	vendor escalation, 211
creating, 95–96	virtual, 211
DevOps, 228	Service providers, real-world example of
Securities firms, federal guidelines on	change management, 183
oversight of, 280	Service-level agreements (SLAs), 294
Security	Shared services, IT operations, 208
CIS (Center for Internet Security), 209	The ship and the lighthouse, anecdote, 45
cryptographic hashes, 96	Silo mentality
cybersecurity and the future of ALM,	business silos, overview, 13
348–349	communication, 44–45
detecting unauthorized changes,	driving out, 119, 320–321
96–97	IT operations, 197
false positives, 96–97	when selecting automation tools,
hackers, 95	119
information security, DevOps, 229	SLAs (service-level agreements), 294
IT operations, 208–209	Sliger, Michele, 6
physical configuration audit, 98, 115	Smoke testing, continuous deployment,
securing sensitive information, 256	156–157
Segregation of duties, real-world exam-	Software, real-world example of aligning
ple, 207	to firmware, 84
Self correction, agile process maturity, 79	Software configuration management plan
Seligman, Martin, 326, 335–336, 337,	(SCMP), 203
343	Software delivery lifecycle, versus ALM, 7
Senior management of banking, fed-	Software development life cycle (SDLC).
eral guidelines on responsibility,	See SDLC (software development
278-280. See also Management.	life cycle).
Senior management of IT governance	Software development process. See also
communicating up the chain of com-	ALM (application lifecycle manage-
mand, 264–265	ment); SDLC (software development
decision making, 263	life cycle).
excessive direct involvement, 269	change control, 47
reporting risks, 267, 269	CI (continuous integration), 39
Senior management of IT governance,	continuous delivery, 41
real-world examples	continuous deployment, 41
best practices, 270	continuous process improvement, 48
decision making, 263	creating the knowledge base, 47–48
role of, 264	creating the right size process, 46
1010 01, 20 1	creating the right size process, 10

cutting corners, real-world example, 44	Software engineering process group
designing systems, 37–38	(SEPG), 47, 166, 179
DevOps, 43–44	The Software Project Manager's Bridge
documentation, 42–43	to Agility, 6
facilitating training, 47–48	Software-as-a-Service (SaaS), 287,
lifecycle phases, defining, 41–42	293
maintenance and bugfixes, 46	Source code management
maintenance of the lifecycle, 47	best practices, 17–18
production support, 45–46	cloud-based ALM, 288–289
SEPG (software engineering process	goal of, 18
group), 47	overview, 17–18
software development, 38	Specialized change control, 182
technical debt, 46	Specialized service desks, 211
Software development process, defining	Staffing service desks, 211–212
change management, 33–34	Stakeholders
complexity management, 33–34	communicating with, 44–45
COTS (commercial off-the-shelf)	earlier involvement, 223–224
software, 32	Standard changes, 175, 180
epics and stories, 36	Standards and frameworks
getting started, 29	agile process maturity, 68
goals of, 27–28	common lifecycle processes. See ISO
importance of, 28	15288.
SDLC (software development life	for IT operations. See IT operations,
cycle), 29	standards and frameworks.
versus SDLC (software development	real-world example, 201
life cycle), 29–31	software lifecycle processes. See ISO
test cases, real-world example, 35	12207.
use cases, 35–36	Status accounting, standards and frame-
vendor risk analysis, 32	works, 203
Software development process,	Stock trading, real-world continuous
requirements	integration example, 124
change planning, 36	Stopping the line
defining, 32–33	build engineering, 94–95
functional, 35–36	TDD (test-driven development), 37
nonfunctional, 36	Storage, real-world example of change
testing, 35	management, 162
validity, 34	Stories. See Epics and stories.
workflow for defining, 37	Stress management. See Personality and
Software development process, testing.	ALM, stress management.
See also QA (quality assurance);	Sullivan, Harry Stack, 333
TDD (test-driven development);	Systems delivery lifecycle, versus ALM, 7
Testing.	Systems design, automating, 111
applications, 39	Systems development, versus SDLC, 32
functional, 39	Systems thinking, definition, 25
nuclear power plants, real-world	т
example, 39	<u>T</u>
overview, 38–39	Tax preparation, continuous integration
processes, 39	real-world example, 134
unit, 39	Taylor, Winslow, 10

TDD (test-driven development). See also	Testing. See also QA (quality assurance);
Testing.	Software development process, test-
automated test scripts, 37	ing; TDD (test-driven development).
automating, 113–114	change management, 167–168
overview, 37	CI (continuous integration), 136
stopping the line, 37	continuous testing, 311
Teams. See also Personality and ALM.	ensuring quality, 313–314
aggressive team members, 331–333	getting started, 310–311
cross-functional, 220–221	goals of, 309
earlier involvement, 223–224. See also	importance of, 309–310
Moving the process upstream.	overview, 25
management, effects on team behavior,	planning the testing process, 311–313
221	requirements, 35
motivating, 339–340	test cases, creating, 313
optimal size, 219	testing framework, creating, 312
two-pizza theory of team size, 219	Testing, real-world examples
Technical debt	bypassing testing, 311
	embedding testers, 312
change management, real-world exam-	
ple, 165	first rule for lifeguards, 310 Time and motion studies, 10
in the software development process,	
46	Time and resource management, IT gov-
Technical management, IT operations,	ernance, 267–268
206	Time zones, working across, 193
Technical risk, rapid iterative develop-	Tool agnosticism, 106
ment, 85, 87	Tools
Technology, rapid iterative development,	for CI (continuous integration),
87	134–135
Technology risk, transitioning from	cloud-based ALM, 287, 292
hybrid agile to agile, 257	selecting for IT governance, real-world
Terminology pollution, 140	example, 266
Test case management, automating,	Tools, for automation
112–113	build engineering, 101
Test cases. See also Use cases.	commercial <i>versus</i> open source,
linking to defects, 110	106–107
real-world example, 35	evaluating, 106, 119. See also POC
tracking requirements to, 109	(proof-of-concept).
for trading systems, real-world exam-	keeping current, 120
ple, 70	POC (proof-of-concept), 106, 119
user written, 59–60	scope of, 109
Test environments, cloud-based ALM,	seamless integration, 109–110
295	selecting, 119
Test-driven development (TDD). See	tool agnosticism, 106
TDD (test-driven development).	uses for, 94
Testers	Traceability
embedding, 312	agile process maturity, 67
retrospective participation, 240	change management, 164
withholding information from, real-	CI (continuous integration), 130–131
world example, 113	continuous deployment, 147–148

Trading firms, real-world example of IT Vendor management governance, 268 agile process maturity, 80 Training and support with retrospectives, 244–245 CI (continuous integration), 136 Vendor operations, interfacing with continuous deployment, 147 escalating problems, 211 programs, developing, 120 IT operations, 209 Transitioning to agile. See Hybrid agile, Vendor relationships, 120 Vendor-provided resources, CI (continutransitioning to agile. Transparency, agile process maturity, ous integration), 129 67, 76 Verification, continuous deployment, Tribal knowledge, mainframe ALM, 150 - 151300-301 Version control Troubleshooting, real-world examples CI (continuous integration), 124–125 change management, 169 real-world example, 63 disk space shortage, 189 VCS (version control system), 87, Trusted base, continuous deployment, 124-125, 197 151 - 152Version IDs, build engineering, 97–98 Tuning, CI (continuous integration), Virtual help desks, 193-194 137-138 Virtualization, build farms, 128-129 Two-pizza theory of team size, 219 Volleyball behaviors, real-world exam-Type A and B personalities, 331–333 ple, 221 W U Unauthorized changes, detecting, 96-97 Walkthroughs, continuous deployment, Unit testing, 39 154-155 Unit tests, build engineering, 100 Waterfall development Upselling from cloud-based ALM, real-DevOps, 222 world examples, 292 dysfunctional processes, 73-74 Use cases. See also Test cases. versus hybrid agile, 251-252, 254, 256 automating creating of, 119 pitfalls, 73–74 definition, 35-36 predicting the future, 16 retrospectives, 241–242 real-world example, 222 User stories. See Epics and stories. Winston, Royce, 57, 73 Utilities. See Tools. WIP (work in progress), 149 Workflow, defining requirements, 37 V Workflow automation Validation, continuous deployment, continuous deployment, 148-150 150 - 151overview, 108 Validity, requirements, 34 Working software over comprehensive documentation, 56, 110-111 VCS (version control system), 87, 124–125, 197 Workload assessment, IT governance, Vendor change control, 182 265-266