



# TIBCO Architecture Fundamentals



#### Praise for TIBCO® Architecture Fundamentals

*"TIBCO"* Architecture Fundamentals is a must-read for anybody involved with the architecture and design of distributed systems, with system integration issues, or with service-based application design. In particular, solution architects responsible for TIBCO-based systems architectures should consider reading this book and its planned follow-on titles.

"The product portfolio of TIBCO today is simply too broad for anybody to have an ongoing detailed understanding of what is in there and what elements of the portfolio are best suited in a given business scenario. Paul Brown provides the required oversight in this book, helping both experienced solution architects and newcomers in the field find their way through the myriad technology options TIBCO offers today."

—Bert Hooyman, Chief Architect, Europe for MphasiS (an HP Company)

"In his previous books, Dr. Brown developed the 'total architecture concept' in a generic setting. In this one, he presents a concrete application of it to the TIBCO product line. It will be a valuable resource to anyone developing solutions with those tools."

-Glenn Smith, Principal Consultant, Appian

"This material is spot on for what is needed in enterprises today, to give a level set to all the architecture teams and project teams they interact with, to outline what is expected, and the roles that each play. In addition, it is a timely overview of the latest TIBCO product suites, and I am anxious to see the follow-ups to this (BusinessEvents- and BPM-focused materials).

"This book provides a detailed look at what happens in the creation of an integration architecture for a business problem. Paul's attempt to capture in words the years of project experience will be a benefit for groups getting familiar with establishing an enterprise architecture standard, as well as a refresher for those performing this function today.

"I would like for all the folks on my team to read this to ensure we are all on the same page with the deliverables that are expected from architecture teams involved in global projects, and the role that the TIBCO tools play in implementing these solutions."

-Joseph G. Meyer, Director of Architecture Services and R&D, Citi

"Brown's approach to presenting the highly complex architectural issues is by far the best I have encountered. While each of the individual areas has been detailed in other texts, this is the only publication I have read that lays out each aspect of the architectural issues and describes them in an easy-to-read, comfortable style."

—James G. Keegan Jr., President, Intrepico, Inc.

"I recommend the book wholeheartedly. The combination of breadth and depth is not usually found in technical books."

-Lloyd Fischer, Senior Software Architect, WellCare Health Plans

This page intentionally left blank

# TIBCO<sup>®</sup> Architecture Fundamentals

This page intentionally left blank

# TIBCO<sup>®</sup> Architecture Fundamentals

Paul C. Brown

♣ Addison-Wesley

Upper Saddle River, NJ • Boston • Indianapolis • San Francisco New York • Toronto • Montreal • London • Munich • Paris • Madrid Capetown • Sydney • Tokyo • Singapore • Mexico City Many of the designations used by manufacturers and sellers to distinguish their products are claimed as trademarks. Where those designations appear in this book, and the publisher was aware of a trademark claim, the designations have been printed with initial capital letters or in all capitals.

TIB, TIBCO, TIBCO Software, TIBCO Adapter, Predictive Business, Information Bus, The Power of Now, TIBCO ActiveMatrix® Adapter for Database, TIBCO ActiveMatrix® Adapter for Files (Unix/Win), TIBCO ActiveMatrix® Adapter for IBM I, TIBCO ActiveMatrix® Adapter for Kenan BP, TIBCO ActiveMatrix® Adapter for Lotus Notes, TIBCO ActiveMatrix® Adapter for PeopleSoft, TIBCO ActiveMatrix® Adapter for SAP, TIBCO ActiveMatrix<sup>®</sup> Adapter for Tuxedo, TIBCO ActiveMatrix<sup>®</sup> Adapter for WebSphere MQ, TIBCO ActiveMatrix<sup>®</sup> Administrator, TIBCO ActiveMatrix<sup>®</sup> Binding Type for Adapter, TIBCO ActiveMatrix<sup>®</sup> Binding Type for EJB, TIBCO ActiveMatrix<sup>®</sup> BPM, TIBCO ActiveMatrix BusinessWorks<sup>™</sup>, TIBCO ActiveMatrix BusinessWorks<sup>™</sup> BPEL Extension, TIBCO ActiveMatrix BusinessWorks™ Service Engine, TIBCO ActiveMatrix® Implementation Type for C++, TIBCO ActiveMatrix® Lifecycle Governance Framework, TIBCO ActiveMatrix® Service Bus, TIBCO ActiveMatrix® Service Grid, TIBCO® Ádapter for CICS, TIBCO® Adapter for Clarify, TIBCO® Adapter for COM, TIBCO® Adapter for CORBA, TIBCO® Adapter for EJB, TIBCO® Adapter for Files i5/OS, TIBCO® Adapter for Files z/OS (MVS), TIBCO® Adapter for Infranet, TIBCO® Adapter for JDE OneWorld Xe, TIBCO® Adapter for Remedy, TIBCO® Adapter SDK, TIBCO® Adapter for Siebel, TIBCO® Adapter for SWIFT, TIBCO® Adapter for Teradata, TIBCO Business Studio<sup>™</sup>, TIBCO BusinessConnect<sup>™</sup>, TIBCO BusinessEvents<sup>™</sup>, TIBCO BusinessEvents<sup>™</sup> Data Modeling, TIBCO BusinessEvents<sup>™</sup> Decision Manager, TIBCO BusinessEvents<sup>™</sup> Event Stream Processing, TIBCO BusinessEvents<sup>™</sup> Standard Edition, TIBCO BusinessEvents<sup>™</sup> Views, TIBCO BusinessWorks<sup>™</sup>, TIBCO BusinessWorks<sup>™</sup> BPEL Extension, TIBCO BusinessWorks<sup>™</sup> SmartMapper, TIBCO BusinessWorks<sup>™</sup> XA Transaction Manager, TIBCO Collaborative Information Manager<sup>™</sup>, TIBCO Enterprise Message Service<sup>™</sup>, TIBCO Enterprise Message Service<sup>™</sup> Central Administration, TIBCO Enterprise Message Service<sup>™</sup> OpenVMS Client, TIBCO Enterprise Message Service<sup>™</sup> OpenVMS C Client, TIBCO<sup>®</sup> EMS Client for AS/400, TIBCO<sup>®</sup> EMS Client for i5/ OS, TIBCO® EMS Client for IBM I, TIBCO® EMS Client for z/OS, TIBCO® EMS Client for z/OS (CICS), TIBCO® EMS Client for z/OS (MVS), TIBCO® EMS Transport Channel for WCF, TIBCO® General Interface, TIBCO Rendezvous®, and TIBCO Runtime Agent are either registered trademarks or trademarks of TIBCO Software Inc. and/or its affiliates in the United States and/or other countries.

The author and publisher have taken care in the preparation of this book, but make no expressed or implied warranty of any kind and assume no responsibility for errors or omissions. No liability is assumed for incidental or consequential damages in connection with or arising out of the use of the information or programs contained herein.

The publisher offers excellent discounts on this book when ordered in quantity for bulk purchases or special sales, which may include electronic versions and/or custom covers and content particular to your business, training goals, marketing focus, and branding interests. For more information, please contact:

U.S. Corporate and Government Sales (800) 382-3419 corpsales@pearsontechgroup.com

For sales outside the United States please contact:

International Sales international@pearson.com

Visit us on the Web: informit.com/aw

Library of Congress Cataloging-in-Publication Data

Brown, Paul C.

TIBCO architecture fundamentals / Paul C. Brown.

p. cm.

Includes bibliographical references and index.

ISBN 978-0-321-77261-9 (pbk. : alk. paper) 1. Service-oriented architecture (Computer science) 2. Business—Data processing. I. Title.

TK5105.5828.B76 2011 00.5—dc22

0.5—ac22

2011006244

Copyright © 2011 Pearson Education, Inc.

All rights reserved. Printed in the United States of America. This publication is protected by copyright, and permission must be obtained from the publisher prior to any prohibited reproduction, storage in a retrieval system, or transmission in any form or by any means, electronic, mechanical, photocopying, recording, or likewise. For information regarding permissions, write to:

Pearson Education, Inc. Rights and Contracts Department 501 Boylston Street, Suite 900 Boston, MA 02116 Fax: (617) 671-3447

ISBN-13: 978-0-321-77261-9 ISBN-10: 0-321-77261-X Text printed in the United States on recycled paper at RR Donnelley in Crawfordsville, Indiana. First printing, May 2011 For Jessica and Philip, my most prized creations. This page intentionally left blank

# Contents

Preface	xvii
Acknowledgments	xxiii
About the Author	xxv
PART I: Concepts	1
Chapter 1: The IT World Is Evolving	3
From Systems to Processes	3
Architecture and Architects	7
Summary	8
Chapter 2: The Scope of Total Architecture	9
Chapter 3: Aspects of Architecture	13
Process Models	13
Architecture Patterns	17
Process-Pattern Mapping	18
Why Should You Care about Architecture?	19
An ATM Architecture Example	20
ATM Architecture Pattern	20
ATM Withdraw Cash Process Model	21
ATM Withdraw Cash Process-Pattern Mapping	24
ATM Architecture Example with Services	25
Summary	26
Chapter 4: Reference Architecture	29
Reference Process Model	30
Reference Architecture Pattern	31

Reference Process-Pattern Mapping	32
Applications of Reference Architectures	32
Summary	33
Chapter 5: Architects and Their Roles	35
Business Processes and Organizational Silos	35
Development Processes	36
The Architecture Step	38
The Project Charter	40
Quantifying Business Expectations	40
Establishing Cost and Schedule Expectations	41
Quantifying Business Process Risks	41
The Integration Test Step	42
Architecture Improves Project Schedules	42
The Roles of Project and Enterprise Architects	44
Project Architect Responsibilities	45
Defining the End-to-End Business Process and Systems Dialog	45
Identifying and Applying Reference Architectures	45
Identifying and Applying Existing Services	46
Identifying New Service Opportunities	46
Enterprise Architect Responsibilities	47
Defining the Target Architecture for the Enterprise	47
Defining a Practical Evolution Strategy	47
Defining Reference Architecture(s) Consistent with the Target Architecture	48
Guiding Project Teams in Evolving toward the Enterprise Architecture	48
Directly Participating in Projects Requiring Complex Designs	49
Train and Mentor Project Architects	49
The Importance of Vision	50
Summary	51

Chapter 6: SCA Concepts and Notation	
An Example Service Design	54
Components and Composites	55
Services	56
References	57
Component Type	58
Implementation Type	59
Complex Composites	59
Summary	60
PART II: TIBCO Product Architecture	61
Chapter 7: The TIBCO Product Suite	63
Chapter 8: TIBCO Enterprise Message Service™	67
Enterprise Message Service™ Product Structure	67
Message Delivery Transports	69
Conventional Message Delivery	69
High-Fanout Message Delivery	69
Multicast Message Delivery	70
Enterprise Message Service Feature Highlights	72
Chapter 9: TIBCO ActiveMatrix <sup>®</sup>	73
The TIBCO ActiveMatrix Product Suite	73
Basic TIBCO ActiveMatrix Architecture Patterns	74
Implementation Types	75
Binding Types	77
ActiveMatrix Node	78
TIBCO ActiveMatrix Service Bus	78
TIBCO ActiveMatrix Service Grid	81
ActiveMatrix Environments and Administration	82
Perspectives on Run-Time Environments	82
Logical Environments	83
Physical Environments	83

Administration Organization	84
ActiveMatrix File System Folder Structures	86
ActiveMatrix Solution Life Cycle	88
Deploying SCA Designs on ActiveMatrix Nodes	91
Service and Component Deployment	91
Service, Component, and Reference Deployment	92
Complex Composite	94
TIBCO ActiveMatrix BPM	96
BPM Functional Organization	96
BPM Solution Deployment	98
Summary	98
Chapter 10: TIBCO BusinessEvents <sup>™</sup>	101
Complex Event Processing	101
Information Extraction, Caching, and Persistence	103
State Machine Modeling	103
Event Channels	104
Rules and Decisions	105
Queries	105
Visualization	105
BusinessEvents Solution Roles	106
Basic Solution Role of a Complex Event Processor	106
Director Role	106
TIBCO BusinessEvents Product Suite	107
TIBCO BusinessEvents <sup>™</sup> Views	108
TIBCO BusinessEvents <sup>™</sup> Data Modeling	108
TIBCO BusinessEvents <sup>™</sup> Decision Manager	109
TIBCO BusinessEvents <sup>™</sup> Event Stream Processing	109
BusinessEvents Solution Deployment	110
BusinessEvents Solution Life Cycle	112
Summary	114

PART III: Design Patterns with TIBCO ActiveMatrix <sup>®</sup>	
Chapter 11: Basic Interaction Patterns	119
Basic Interaction Pattern Overview	120
Example Case Study: A Newspaper	121
In-Only Example and Implementation Options	122
In-Out Example and Implementation Options	123
Synchronous Variation	124
Asynchronous Variations	125
Out-Only Example and Implementation Options	127
Out-In Example and Implementation Options	130
Summary	131
Chapter 12: Event-Driven Interaction Patterns	133
The Pub-Sub Architecture Pattern	134
Queue Semantics	135
Topic Semantics	137
Bridge Semantics	137
Other Sources of Events	139
Summary	139
Chapter 13: ActiveMatrix Policy Framework	141
Aspect-Oriented Design	141
The ActiveMatrix Policy Approach	143
Policies and Policy Sets	144
Policy	144
Policy Sets	144
Policy Set Templates	146
Policy Applicability	148
Policy Enforcement Points	148
Associating Policy Sets with Design Elements	148
Policies That Access External Systems	150
An Example: Implementing a Policy Accessing LDAP	153
Policy Intents	157
Summary	158

Chapter 14: Mediation Patterns	161
Straight-Wire Mapping	162
Mediation Flow Design	163
Use Case: Access Control	164
Use Case: Transport Mapping	164
Content Transformation	165
Data Augmentation	166
Routing	168
Mediation Capabilities and Limitations	170
Summary	171
Chapter 15: System Access Patterns	173
Approaches to Accessing External Systems	173
Application Programming Interface (API)	
Interaction	174
Database Interaction	174
File-Based Interaction	175
Protocol-Based Interaction	175
The Event Recognition Challenge	175
Combining API and Database Interactions	177
Direct Interaction via ActiveMatrix-Supported Protocols	177
Indirect Interaction via ActiveMatrix Adapters	179
Direct Interaction via Non-ActiveMatrix-Supported	
Protocols	181
General Considerations	182
Database Interactions	182
File Interactions	183
Summary	183
Chapter 16: Two-Party Coordination Patterns	185
Fire-and-Forget Coordination	186
Request-Reply Coordination	187
Delegation	188

Delegation with Confirmation	189
Distributed Transactions	190
Two-Phase Commit	191
Messaging and Transactions	193
Distributed Transaction Limitations	193
Third-Party Process Coordinator	194
Compensating Transactions	195
Approximating a Two-Phase Commit with Compensating Transactions	195
Compensating Transaction Strengths and Limitations	195
Summary	197
Chapter 17: Multi-Party Coordination Patterns	199
Multi-Party Fire-and-Forget	200
Multi-Party Request-Reply	200
Multi-Party Delegation with Confirmation	201
Data Validation	202
Types of Validation	202
Where to Validate Impacts Coordination Pattern Selection	203
Multi-Party Breakdown Detection	205
Adding Feedback to Improve Breakdown Detection	205
Third-Party Process Monitoring	206
Evaluating an Architecture for Breakdown Detection	207
Summary	207
PART IV: Building Solutions	209
Chapter 18: Services	211
Traditional Approach	211
Service-Oriented Architecture (SOA) Approach	212
Standardized Data Semantics: Common Data Models	213
Standardized Operation Semantics	213

	Benefits of Services	213
	Most SOA Benefits Require Service Interface Stability	214
	Where Do Services Make Sense?	214
	Service Granularity	216
	Summary	217
Chapt	er 19: Solutions	219
	Solution Architecture	219
	Membership Validation Service	220
	Membership Validation Service Requirements	220
	Membership Validation Solution Architecture	221
	Refinement	224
	Process Model Refinement	224
	Architecture Pattern Refinement	224
	Mapping Refinement	226
	Reference Architecture as the Entire Solution	228
	Process Model Refinement	228
	Architecture Pattern Refinement	230
	Mapping Refinement	230
	Reference Architecture as a Solution Fragment	231
	Architecture Pattern Refinement	232
	Mapping Refinement	232
	Summary	235
Chapt	er 20: Beyond Fundamentals	237
	Recap	237
	Looking Ahead	238
Index		239

## **About This Book**

The subject matter for this book lies at the intersection of three very broad topics: architecture, solutions, and TIBCO products (Figure P-1). Each of these topics, individually, has been the subject of many volumes. The purpose of this book is to begin to tie these three topics together in a very pragmatic way, providing a foundation for architecting solutions with TIBCO products.

This book is not intended to provide a comprehensive introduction into any one of the three broader topic areas. Nevertheless, some coverage of these topics is a necessary prerequisite to discussing the specifics of architecting solutions with TIBCO products. Part I provides an introduction to some of the essential concepts of architecture. Part II provides a cursory overview of the TIBCO product stack and explores the architecture of some of the most broadly used products,

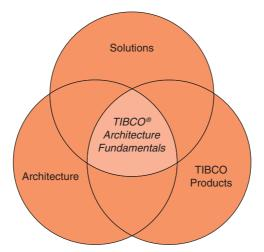


Figure P-1: Subject Matter for TIBCO® Architecture Fundamentals

emphasizing information not readily found in the individual product manuals. Part III takes a bottom-up approach to exploring the most basic and commonly found design patterns used in architecting solutions with TIBCO products. Part IV begins the discussion of services and solutions, emphasizing the application of the design patterns discussed earlier.

Solutions built with TIBCO products tend to be distributed solutions involving multiple systems, multiple data stores, and multiple business processes along with the people participating in those business processes. Thus, the discussion in this book covers the structure and organization of both the participants and the work being performed, with particular emphasis on the mapping of the work onto the participants.

TIBCO<sup>®</sup> Architecture Fundamentals lays the groundwork for architecting these systems. Part I provides simple working definitions for architecture and reference architecture. It discusses the roles to be played by project and enterprise architects, and the measurable reduction in project duration (up to 25%) that can be achieved by paying appropriate attention to architecture. Part II discusses the organization of the major TIBCO products and describes how solutions progress from design into production. Part III uses design patterns to explore dozens of design choices defining how people and systems can interact and coordinate their work. Part IV examines solution architecture, exploring the notion of services and discussing how reference architectures can be applied when building solutions.

### **TIBCO** Architecture Book Series

As the first book in a series, *TIBCO® Architecture Fundamentals* only begins the discussion of architecting solutions with TIBCO products (Figure P-2). It lays the foundation for architecting TIBCO-based solutions and serves as a common foundation for the series. Each of the more advanced books explores a different style of solution, all based on TIBCO technology. Each explores the additional TIBCO products relevant to that style of solution. Each defines larger and more specialized architecture patterns relevant to the style, all built on top of the foundational set of design patterns presented in this book.

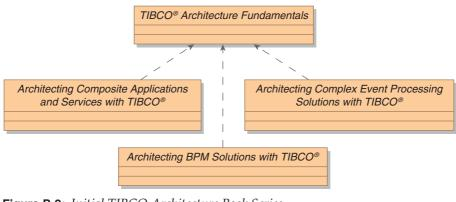


Figure P-2: Initial TIBCO Architecture Book Series

## **Intended Audience**

*TIBCO®* Architecture Fundamentals is written for architects and lead engineers designing solutions in which TIBCO products play a significant role. Enterprise architects will also gain some insight as to how they can employ reference architectures to document design patterns. Such reference architectures give voice to their design intent and serve to efficiently give direction to project teams.

To derive maximum benefit from this book, it is useful for the reader to already have some familiarity with the TIBCO product set. The provided overview of the major TIBCO products and their organization is supplementary and is intended to augment the information contained in the product manuals.

Throughout this book the majority of the diagrams employ UML notations, particularly Class, Activity, and Composite Structure diagrams, with occasional use of other UML notations. For the most part, the meaning of these diagrams should be intuitively obvious, and thus a formal understanding of the UML notation is not a requirement for reading this book. On the other hand, the UML notations have a formality and precision that, when properly understood, allow the reader to extract even more information from the diagrams. The *Unified Modeling Language Reference Manual, Second Edition*,<sup>1</sup> is an excellent reference in this regard.

<sup>1.</sup> James Rumbaugh, Ivar Jacobson, and Grady Booch, *The Unified Modeling Language Reference Manual, Second Edition*, Boston: Addison-Wesley (2004).

# **Detailed Learning Objectives**

After reading this book, you should be able to:

- Explain the design perspective required for modern IT projects and the concepts of total architecture, architecture, and reference architecture
- Predict the positive impact that architecture can have upon project duration, and explain the roles of project and enterprise architects in achieving this benefit
- Explain the basic SCA concepts and read an SCA diagram
- Describe the core TIBCO products: TIBCO Enterprise Message Service<sup>™</sup>, TIBCO ActiveMatrix<sup>®</sup> Service Bus, TIBCO ActiveMatrix<sup>®</sup> Service Grid, TIBCO ActiveMatrix<sup>®</sup> BPM, and TIBCO BusinessEvents<sup>™</sup>
- Select appropriate design patterns for basic system interactions and identify and select the appropriate TIBCO products to be used
- Outline the capabilities of policies in TIBCO ActiveMatrix Service Bus
- Select appropriate design patterns for mediation, external system interaction, and coordination of activities
- Explain the concept of a service and the criteria for deciding when an investment in a service is warranted
- Explain how a solution architecture should be characterized and how reference architectures can be applied to the building of solutions

## **Organization of the Book**

The book is structured into four parts, as shown in Figure P-3. Part I covers foundational concepts: architecture, reference architecture, solution architecture, the role of architects, and Service-Component Architecture (SCA). The discussions in this portion of the book are relatively abstract (high level) and technology independent.

Part II covers the architecture of the most commonly used TIBCO products: TIBCO Enterprise Message Service (EMS), the TIBCO Active-Matrix product suite, and TIBCO BusinessEvents. The discussions in

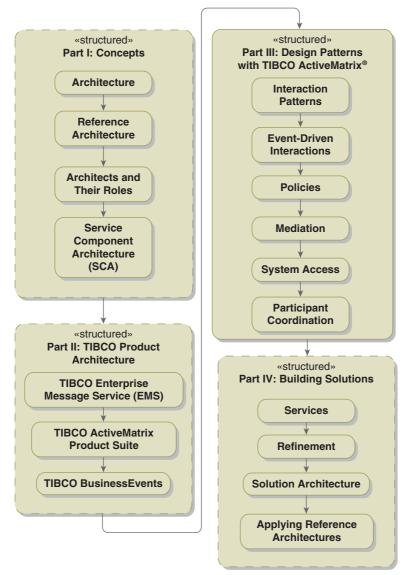


Figure P-3: Book Structure

this section are technology specific and detailed, getting into the product structure and architecture. Although the discussions are specific to the current version of the products (TIBCO Enterprise Message Service 6.x, TIBCO ActiveMatrix Service Bus and Service Grid 3.x, TIBCO ActiveMatrix BusinessWorks 5.9, TIBCO ActiveMatrix BPM 1.x, and TIBCO BusinessEvents 4.x), most of the discussions will remain valid as these products evolve. Most product changes will result in augmentations rather than alterations.

Part III examines foundational design patterns: interactions between pairs of components, event-driven interactions, policies, mediation, external system access, and the coordination of activities. The discussions in this section are a mixture of technology-neutral design patterns and product-specific implementation choices for these patterns. Some discussions, particularly those surrounding policies, get quite detailed.

Part IV looks at building solutions, examining the concept of services, building solutions through the process of refinement, and applying reference architectures (design patterns). The discussions in this section are, once again, abstract (high level) and technology independent.

The book is intended to be read linearly, but there is some flexibility in this. Parts I and II can be read independently, but the discussions in Part III require an understanding of both prior parts. Part IV can be read after Part I, but the reader will find its discussion more compelling if Parts II and III have been read first. Presenting material that touches on as many topics as this book does is, to say the least, challenging. This book series, and in fact the entire approach to presenting the material, would never have occurred without the persistent combination of challenge and encouragement provided by Michael Fallon, Madan Mashalkar, and Alan Brown over the past decade. Through them I have learned a great deal about both the challenges and techniques of knowledge transfer.

The design patterns presented in this book are a synthesis of the collective experience of the TIBCO global architects with whom I have worked over the years: Dave Ashton, Pong-Ning Ching, Richard Flather, Ben Gundry, Nochum Klein, Dave Leigh, Marco Malva, and Janet Strong. It is through their collaboration and the efforts of the other field architects that these patterns have been explored, refined, and tested.

I have received much support from TIBCO Software Inc. in the production of this book. For this I would like to thank Wen Miao, Paul Asmar, Jan Plutzer, and Murray Rode.

Many people reviewed the draft manuscript and provided valuable feedback. Comments from Bert Hooyman, Ignacio Silva-Lepe, and Lee Kleir led to significant improvements in the structure and content of the book. Feedback from Jose Carlos Estefania Aulet, Michael Blaha, Massimiliano Bonaveri, Antonio Bruno, Lloyd Fischer, Alex Garrison, Yuri Gogolitsyn, Jose Maria Lopez Higuera, Brian Hinsley, Alexandre Jeong, James Keegan, Joseph Meyer, Alexander Orsini, Mohan Sidda, Mark Shelton, and Moritz Weinrich helped to further refine the content. I thank you all for your support.

Finally, I would like to thank my wife, Maria, for supporting me in the writing of yet another book. Without her support, nothing is possible. This page intentionally left blank

# About the Author



**Dr. Paul C. Brown** is a principal software architect at TIBCO Software Inc., author of *Succeeding with SOA: Realizing Business Value Through Total Architecture* (Addison-Wesley, 2007) and *Implementing SOA: Total Architecture In Practice* (Addison-Wesley, 2008), and a coauthor of the SOA Manifesto (soamanifesto.org). His model-based tool architectures

are the foundation of a diverse family of applications that design distributed control systems, process control interfaces, internal combustion engines, and NASA satellite missions. Dr. Brown's extensive design work on enterprise-scale information systems led him to develop the total architecture concept: Business processes and information systems are so intertwined that they must be architected together. Dr. Brown received his Ph.D. in computer science from Rensselaer Polytechnic Institute and his BSEE from Union College. He is a member of IEEE and ACM. This page intentionally left blank

# Basic Interaction Patterns

This chapter examines the simplest possible interactions between two parties. The architecture pattern for these discussions (Figure 11-1) is, as you would expect, trivial. It consists of the two parties, here referred to as the service consumer and service provider. Despite the fact that we are referring to services, the patterns being discussed can be generalized to represent any interactions between two parties.

The examination of interactions will consider four of the most common ActiveMatrix protocol and transport options: SOAP over HTTP, SOAP over JMS, SOAP over ActiveMatrix Virtualization, and XML over JMS.

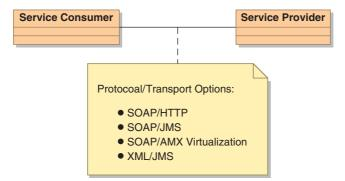


Figure 11-1: Architecture Pattern for Two-Party Interactions

## **Basic Interaction Pattern Overview**

There are four basic message exchange patterns between the two parties: In-Only, In-Out, Out-Only, and Out-In. The In-Only pattern is shown in Figure 11-2. In it, the service consumer sends a single message to the service provider and expects no response. The intent is generally that the arrival of the input will trigger the service provider to do something useful. Common examples of this pattern include e-mails and text messages.

The In-Out pattern (Figure 11-3), also referred to as the requestreply pattern, is a simple extension of the In-Only pattern that adds a response (the output) from the service provider. Here the intent is a bit more explicit: The service consumer provides the input and expects the arrival of the input to trigger the service provider to do something and then send a response. This is the pattern you encounter when you execute a search online: You submit the search terms (the input) and expect a list of "hits" as a response (the output).

The Out-Only pattern (Figure 11-4) is very similar to the In-Only pattern, the distinction being that the single message is an output going from the service provider to the service consumer. Common examples of this pattern include announcements of various sorts. It is common in this pattern for there to be many service consumers for a given input (this will be discussed further in Chapter 12). When the service provider is a system of record for some information, this pattern is suitable for announcing changes to this information.

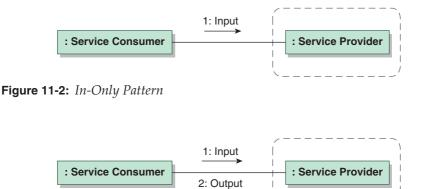


Figure 11-3: In-Out Pattern

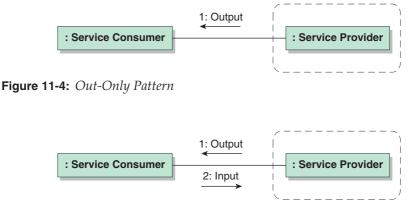


Figure 11-5: Out-In Pattern

The Out-In pattern (Figure 11-5) extends the Out-Only pattern to include a response back to the service provider. A common example of this is an automobile recall notice: The manufacturer sends you a notification that there is a defect in your automobile that requires correction. The manufacturer expects a response from you to schedule an appointment and get the defect corrected. Another example is an offer that requires a response.

## **Example Case Study: A Newspaper**

To illustrate these four interaction patterns and their implementation options we will use a simple example based on a newspaper business (Figure 11-6). In this example there are three participants: the newspaper itself, a party acting as a news source, and a customer of the newspaper.

We will examine four use cases (processes) involving these participants:

- The news source delivering a news tip to the newspaper (In-Only)
- The customer subscribing to the newspaper (In-Out)
- The newspaper sending the news electronically to the customer (Out-Only)
- The newspaper sending an offer to the customer that requires a response (Out-In)



Figure 11-6: Newspaper Example Architecture Pattern

# **In-Only Example and Implementation Options**

The In-Only example from the newspaper is the news source sending a news tip to the newspaper (Figure 11-7). Here the news source invokes a receiveTip() operation provided by the newspaper's service interface.

If you were to implement both the news source and the newspaper as ActiveMatrix components and indicate the news source's reference of the newspaper's service, the result would be a design similar to that shown in Figure 11-8.

For this design you have four transportation options in ActiveMatrix:

- SOAP over HTTP
- SOAP over JMS

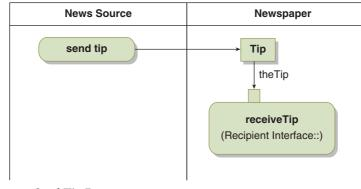


Figure 11-7: Send Tip Process

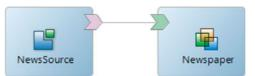


Figure 11-8: ActiveMatrix Design for Send Tip Process

- SOAP over ActiveMatrix Virtualization
- XML over JMS

The first of these options uses HTTP as a transport. The implication is that both parties need to be active simultaneously in order for an interaction to occur. The SOAP over JMS and XML over JMS options, because they use a JMS server as a communications intermediary, make it possible for the news source to send the tip when the newspaper is not actively receiving communications. The JMS server will forward the message when the newspaper becomes active.

Despite the fact that ActiveMatrix Virtualization also uses JMS as its underlying communications mechanism, it will not be able to forward a message if the newspaper is not active at the time it is sent. For an explanation, see the "ActiveMatrix Virtualization Transport Limitations" sidebar.

There are five implementation types that would be appropriate for the News Source: TIBCO ActiveMatrix BusinessWorks, Java, C++, Spring, and WebApp. There are four that would be appropriate for the Newspaper: BusinessWorks, Java, C++, and Spring. Note that WebApp would not be appropriate since its input is just the raw HTTP protocol.

#### ActiveMatrix Virtualization Transport Limitations

When the ActiveMatrix Virtualization transport is used, ActiveMatrix determines the routing between the service consumer and service provider. If the two parties are on different nodes (or if directed by policy), this communication will occur via the JMS server being automatically administered by ActiveMatrix.

When both parties are active, the communications will occur as expected. However, when one or both parties are stopped or undeployed, or the node is stopped, the JMS destination being used for communications between them will be destroyed and any pending messages will be lost.

## **In-Out Example and Implementation Options**

There are two variations on the In-Out pattern: synchronous and asynchronous. In the synchronous pattern, the service consumer (the Subscriber in the example) waits for the response from the service provider (the Newspaper). In the asynchronous variation, the service consumer does not have to wait for the response. Since there are significant differences between these variations in both behavior and implementation options, they will be discussed separately.

### **Synchronous Variation**

The subscribe In-Out process, implemented as a synchronous interaction, is shown in Figure 11-9. The subscriber is invoking the subscribe() operation on the newspaper, sending a SubscribeRequest and expecting a SubscribeResponse in return. In the synchronous variation, the subscriber is actively waiting for the response.

If both subscriber and newspaper were to be implemented as ActiveMatrix components, the result would be a design similar to Figure 11-10.

For this design you have four transportation options in ActiveMatrix:

- SOAP over HTTP
- SOAP over JMS
- SOAP over ActiveMatrix Virtualization
- XML over JMS

For this synchronous variation, the assumption is that both parties are active for the duration of the exchange. The loss of communications or

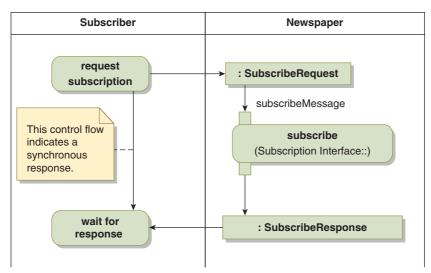


Figure 11-9: Synchronous Subscribe Process



Figure 11-10: ActiveMatrix Design for Subscribe Process

the restart of either party may cause exceptions, and both parties should be designed to handle these exceptions gracefully.

There are five implementation types that would be appropriate for the subscriber: BusinessWorks, Java, C++, Spring, and WebApp. There are four that would be appropriate for the Newspaper: BusinessWorks, Java, C++, and Spring. Note that WebApp would not be appropriate since its input is just the raw HTTP protocol.

#### **Asynchronous Variations**

There are actually two asynchronous variations for a request-reply exchange. One is the checkpoint pattern shown in Figure 11-11. In this pattern the requestor does not necessarily wait for the reply, but generally must take steps to ensure that, when the reply arrives, it is in a position to handle it. This generally means creating a *checkpoint*, a

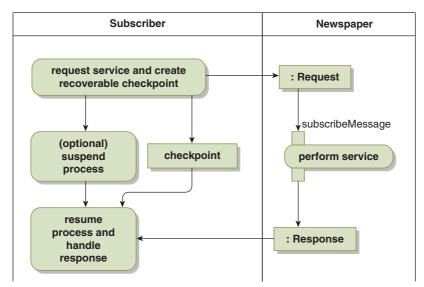


Figure 11-11: Checkpoint Asynchronous In-Out Pattern

recoverable snapshot of the requestor's state. In addition, the requestor (in this case the Subscriber) must be implemented in such a way that, should the requestor be halted for any reason, it is resurrected from the checkpoint and is ready to receive the response. Optionally, the process may be suspended to free up resources while waiting for the response.

The checkpoint asynchronous In-Out pattern is typically used when the performance of the requested service is expected to take significant time (minutes or longer). The idea is that, because of the long wait, there is a reasonable possibility that the requestor may be interrupted and you do not want the interruption to adversely impact the execution of the business process. Note, however, that this pattern ties up some resources for each outstanding request.

The other major variation is the third-party asynchronous In-Out pattern shown in Figure 11-12. Here the response is handled by a third party, either a different thread in the requesting process or a completely independent application. In this case there is usually a need for some additional communications between the party sending the request and the party receiving the response.

This additional communication conveys the context information required to handle the response. The content of this context varies from solution to solution, but typically includes information such as:

• Notification that there is an outstanding request. This information (in conjunction with a response-time SLA) enables the response handler to determine when responses are missing or overdue.

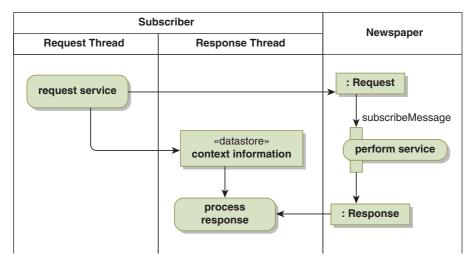


Figure 11-12: Third-Party Asynchronous In-Out Pattern

- An identifier for the request that will be returned as part of the response. This allows the response handler to correlate a particular request-response pair.
- Information about the nature of the request needed to properly handle the response. This can be the information itself or a reference to a location (database, file, etc.) in which this information can be found.

The communication of the context information is a design task that should not be overlooked when selecting this pattern. It always requires design and implementation work.

At present the only transport in ActiveMatrix that can support these asynchronous interaction patterns is XML over JMS. When using this transport, the JMSCorrelationID should be used in the request to uniquely identify the request. The value for this field is provided by the requestor and should be returned in the JMSCorrelationID field of the response. Also required is the JMSReplyTo field in the request. Its value should indicate the JMS destination to which the response should be sent.

There are four implementation types that would be appropriate for the subscriber: BusinessWorks, Java, C++, and Spring. The Business Works implementation type is particularly well suited to implementing the request side (e.g., the subscriber) of the checkpoint asynchronous In-Out pattern, as all the mechanisms required for checkpointing and recovery are provided as part of the product. There are four that would be appropriate for the Newspaper: BusinessWorks, Java, C++, and Spring. Note that WebApp would not be appropriate for either role since its input is just the raw HTTP protocol.

## **Out-Only Example and Implementation Options**

The process for delivering the newspaper is shown in Figure 11-13. This Out-Only interaction is inherently asynchronous—the Subscriber is not actively waiting for the paper to be delivered.

The only ActiveMatrix transport that can support this pattern today is XML over JMS.

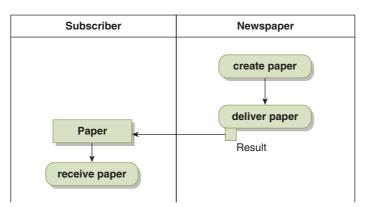
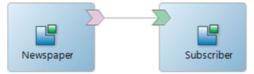


Figure 11-13: Deliver Paper Process

The Out-Only pattern is, unfortunately, not well represented in the current version of the SCA notation.<sup>1</sup> The closest you can come in the present notation is the design shown in Figure 11-14. There are two problems with this representation. One is that the diagram implies that it is the subscriber providing the service and the newspaper referencing the service, when in reality the opposite is true. The other is that, for most publications, it is unlikely that the wiring between the Out-Only service provider and service consumer would be done at design time. In other words, it is unlikely that you would ever show both the service provider and service consumer in the same SCA composite. Instead, this wiring would be done either at deployment time or at run time.

What you would create in ActiveMatrix today (until such time as the SCA Event Processing Specification is completed) is a composite containing just the service provider (Figure 11-15). Note that the



**Figure 11-14:** Inappropriate Attempt to Represent Out-Only Pattern in Present SCA Notation

<sup>1.</sup> The SCA Event Processing Specification is presently under development (see www. osoa.org).

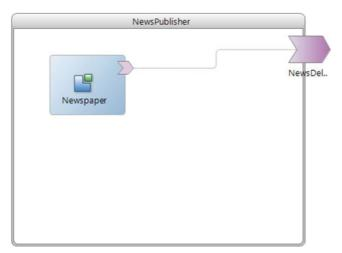


Figure 11-15: SCA Approximation of an Out-Only Service Provider

composite shows a reference to the service; the reason is that when you generate implementations, references generate outbound calls, which is consistent with the design intent. This structure (the component referencing the service) can be incorporated into any composite wishing to send Out-Only notifications.

Similarly, you would create the service consumer as a composite with a promoted service (Figure 11-16). From an implementation perspective, this is appropriate since, when you generate the implementation, the generated structure will be appropriate for an inbound call. This structure (the service and its association with a component) can be incorporated into any composite that wishes to receive Out-Only notifications from a service provider.

There is a bit of hidden JMS administrative configuration required to connect the two parties in this pattern. The JMS destination must be created (or the JMS server must be configured to auto-create destinations), and both parties must be configured to use the same destination. This is generally straightforward when the configuration is done at deployment time, but dynamic connection at runtime will require extra design work. For example, if you wanted to have a subscriber dynamically create the subscription, the subscribe() operation would have to return the JMS destination and the subscriber would have to have code to alter its configuration to receive messages from this destination.

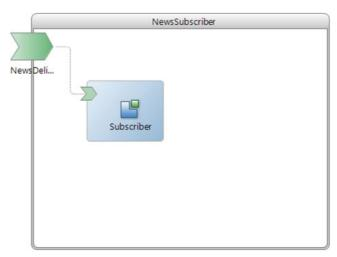


Figure 11-16: SCA Approximation of an Out-Only Service Consumer

There are five implementation types that would be appropriate for the newspaper: BusinessWorks, Java, C++, Spring, and WebApp. There are four that would be appropriate for the subscriber: BusinessWorks, Java, C++, and Spring. Note that WebApp would not be appropriate for the subscriber since its input is just the raw HTTP protocol.

# **Out-In Example and Implementation Options**

The process of the newspaper making an offer to a subscriber and then handling the response is shown in Figure 11-17. The interactions here are, by definition, asynchronous: Neither party is actively waiting for an input. Furthermore, the service provider (the newspaper) will likely have separate threads (or applications) for sending the offers and processing the responses. Consequently, there will likely be a need to communicate context information between these two threads as was discussed in the earlier asynchronous In-Out example.

As with the Out-Only pattern, the only suitable protocol and transport combination available in ActiveMatrix is XML over JMS. The SCA design would be similar to that discussed in the Out-Only example, and the JMSCorrelationID and JMSReplyTo properties would have to be used as described in the Asynchronous In-Out example.

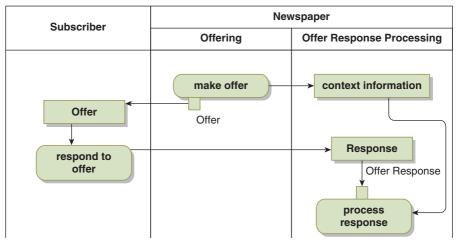


Figure 11-17: Make Offer Process

There are five implementation types that would be appropriate for the newspaper: BusinessWorks, Java, C++, and Spring. There are four that would be appropriate for the subscriber: BusinessWorks, Java, C++, and Spring. Note that WebApp would not be appropriate for either role since its input is just the raw HTTP protocol.

# Summary

There are four basic message exchange patterns between two parties: In-Only, In-Out, Out-Only, and Out-In. The In-Only pattern and the synchronous variation of the In-Out pattern have many protocol and transport options in ActiveMatrix, including SOAP over HTTP, JMS, and ActiveMatrix Virtualization as well as XML over JMS. The BusinessWorks, Java, C++, Spring, and WebApp implementation types are all suitable for the service-consumer side of these interactions, while the BusinessWorks, Java, C++, and Spring implementation types are appropriate for the service-provider side.

The asynchronous variation of the In-Out pattern and the Out-Only and Out-In patterns all involve asynchronous interactions. At present, the only suitable protocol and transport combination in ActiveMatrix for asynchronous interactions is XML over JMS. For the asynchronous In-Out and Out-In, the JMSCorrelationID and JMSReplyTo properties should be used to correlate the request and reply messages and indicate the JMS destination to which the replies should be sent. For these patterns, the BusinessWorks, Java, C++, and Spring implementation types are all suitable for both parties.

# Index

#### A

Abstraction. See Reference architecture Access control Aspect-Oriented Design considerations, 141-143 direct interaction via ActiveMatrixsupported protocols and, 178 policy enforcement points in, 78-79, 148 standardizing using services, 212 straight-wire mapping mediation pattern and, 164 Accidental architecture, 7 ActiveMatrix adapters, 178-179 ActiveMatrix composite implementation type, 76 ActiveMatrix hosts administration organization of, 84-86 architecture pattern and, 88-89 configuration folder, 87 creating with TIBCO Configuration Tool, 86-87 folders for, 87 overview of, 80 physical environment, 83-84 SOAP over ActiveMatrix Virtualization used only with, 178 solution life cycle and, 88–91 ActiveMatrix nodes deploying SCA designs on, 91-96 enforcing policies in, 148, 159 example of, 78-79 within internal structure, 74–75 in logical environments, 83-84 overview of, 78 in physical environments, 83-84 as Service Bus element, 80 ActiveMatrix policy framework accessing external systems, 150–153

accessing LDAP, 153-157 approach to, 143-144 Aspect-Oriented Design, 141-143 associating policy sets with design elements, 148-150 policy applicability, 148 policy enforcement points, 148 policy intents, 157-158 policy set templates, 146-148 policy sets, 144-146 summary review, 158–159 ActiveMatrix Virtualization transport, 123 Activities ATM withdraw cash process example, 21–22 implementing in parallel, 23-24 process-pattern mapping, 18-19 structuring through process models, 13 - 16Adapter binding type, 77 Adapter SDK, TIBCO<sup>®</sup>, 180–181 Adapters. See TIBCO ActiveMatrix adapters Add Resource dialog, policy in LDAP, 155 - 156Administration stand-alone EMS tool for, 69 using Administrator. See TIBCO ActiveMatrix<sup>®</sup> Administrator Advice, in Aspect-Oriented Design, 142 Agile development process, 37 AMX hosts. See ActiveMatrix hosts Announcements bridge delivery semantics for, 137-138 Out-Only message pattern, 120–121 requests vs., 133 topic delivery semantics for, 137

API (application programming interface) accessing external systems, 174 combining Database interactions with, 177 Application program, two-phase commit transactions, 191-193 Applications policy, 148 reference architecture, 32-33 Architects architecture and, 7 maintaining total perspective, 11 project vs. enterprise, 7-8 Architects, roles of avoiding policeman approach, 40 business processes and organizational silos, 35-36 creating architecture steps, 38-39 development processes, 36-37 enterprise architects, 47-49 importance of vision, 50-51 improving project schedules, 42-44 integration test step, 42 project architects, 44-46 project charter, 40-42 summary review, 51-52 Architecture, aspects of architecture patterns, 17-18 ATM architecture example, 20-25 ATM architecture example with services, 25-26 overview of, 13 process models, 13-16 process-pattern mapping, 18-19 reasons to care about architecture, 19 - 20summary review, 26-27 Architecture concepts architects. See Architects business process management, 5-6 collaborative business process design focus, 5 service-oriented architecture design focus, 3–5 summary review, 8 system-centric design focus of past, 3 - 4

Architecture patterns accessing external systems, 151 ActiveMatrix administrative, 88-89 data augmentation, 166-167 data transformation, 165–166 direct interaction via ActiveMatrixsupported protocols, 178 evaluating for breakdown detection, 207 - 208mediation, 161 Membership Validation Service, 222 multicast message delivery, 69-71 overview of, 17-18 process-pattern mapping. See Mapping, process-pattern pub-sub, 134-135 reference, 31-33 reference architecture used as entire solution, 230 reference architecture used as fragment of, 232 routing, 168-169 sketch of, 13-14 solution architecture, 219, 224–226 straight-wire mapping, 162 system-initiated direct interaction via non-ActiveMatrix protocol, 181 - 182system-initiated indirect interaction via adapters, 179 TIBCO ActiveMatrix®, 74-78 TIBCO BusinessEvents deployment, 111 TIBCO BusinessEvents<sup>™</sup> life cycle, 113 two-party interactions, 119 why you should care about, 19–20 Architecture, solution. See Solution architecture Architecture step, 37–39 Architecture vision, of enterprise architect, 47 Aspect-Oriented Design, 141–143 Asynchronous delegation with confirmation pattern, 189-190 Asynchronous In-Out message pattern, 125 - 127Asynchronous Out-In message pattern, 130-131

Asynchronous request-reply coordination, 188 ATM (automated teller machine) architecture example architecture pattern, 20-21 architecture pattern refinement, 224 - 226Aspect-Oriented Design in, 141–142 defined, 20 process-pattern mapping after refinement, 226-228 with services, 25-26 withdraw cash process model, 21-24 withdraw cash process-pattern mapping, 24-25 Authentication ATM withdraw cash process example, 21–22 EMS supporting JAAS for, 72 Service Bus policy templates for, 147 using policies for, 144 Authorization ATM withdraw cash process example, 21–22 disbursal, 24-25 EMS supporting JAAS and JACI for, 72 Service Bus policy templates for, 147 using policies for, 144 Automated teller machine. See ATM (automated teller machine) architecture example Automobile recall notice example, Out-In pattern, 121

### B

Back-end systems in architecture step, 38–39 placing validation in, 204 Balancing Agility and Discipline: A Guide for the Perplexed (Boehm and Turner), 37 Basic route, mediation flow, 169 Behavior, addressing concern in design with, 142 Binding types, 77, 80 BPM (business process management). See also TIBCO ActiveMatrix<sup>®</sup> BPM

business processes and organizational silos, 35-36 design focus, 5-6 TIBCO product suite for, 64-65 BPM composite, TIBCO ActiveMatrix® BPM, 98 Breakdown detection, multi-party adding feedback to improve, 205 coordination patterns, 205-208 delegation with confirmation pattern, 201-202 evaluating architecture, 207-208 request-reply confirmation pattern, 200 - 201third-party process monitoring for, 206-207 Breakdown detection, two-party compensating transactions, 195 delegation pattern, 189 impossible with fire-and-forget coordination, 186 overview of, 185 request-reply confirmation pattern, 187 Bridge semantics, event-driven interaction patterns, 137-138 Browser-based interfaces, TIBCO ActiveMatrix® BPM, 97 Business expectations, project charter, 40 - 42Business process management. See BPM (business process management); TIBCO ActiveMatrix® BPM Business processes in architecture step, 38–39 collaborative, 5 identifying in solution architecture, 219 Membership Validation solution architecture, 221-222 organizational silos and, 35-36 project architect responsibilities, 45 project charter quantifying risks in, 41 - 42scope of total architecture, 9-11 TIBCO product suite for, 64 Business Studio. See TIBCO Business Studio™

Business Works. See TIBCO ActiveMatrix<sup>™</sup> BusinessWorks<sup>™</sup> BusinessEvents. See TIBCO BusinessEvents<sup>™</sup> BWSE (TIBCO Business Works<sup>™</sup> Service Engine), 76

#### C

C++ implementation type defined, 75 TIBCO ActiveMatrix® Service Grid and, 81-82 TIBCO supporting, 56 C programming language, EMS client library for, 68-69 C# programming language, EMS client library for, 68-69 Categories, Service Bus policy templates, 147-148 Central Administration server, 69 Change Data Capture, 177 check order status process model, 15-16 process-pattern mapping, 18 Checkpoint asynchronous In-Out pattern, 125-126 Cloud platform, TIBCO product suite for, 64 COBOL, EMS client library for, 68-69 Collaborative business processes, 5-6 Combining API and database interactions, 177 Communication of architectural vision, 50-51 TIBCO Architecture Fundamentals, 63 Compensating transactions, 195–197 Complex composites, SCA, 59-60, 94-96 Complex designs, and enterprise architect, 49 Complex event processing, **BusinessEvents** basic solution role of, 106 capturing technical events in, 138 defined, 65 event channels, 104-105 information extraction, caching and persistence, 103 overview of, 101-102

queries, 105 rules and decisions, 105 state machine modeling, 103–104 visualization, 105 Component type, SCA, 58-59 Components administrator, 86 TIBCO ActiveMatrix<sup>®</sup> BPM, 98 TIBCO Enterprise Message Service<sup>™</sup>, 67-69 Components, SCA deploying SCA designs on Active-Matrix nodes, 91-94 overview of, 55-56 with reference, 57-58 services, 56-57 summary review, 60 Composites, SCA ActiveMatrix composite implementation type, 76 associating policy sets with, 154-155 BPM solution, 98 complex, 59-60 components contained within, 55-56 mediation flow in, 162 with promoted services, 56-57 summary review, 60 TIBCO Active Matrix product suite for, 64-65 Concerns Aspect-Oriented Design addressing, 141 - 142Service Bus policies addressing, 143-144 Configuration folder, ActiveMatrix, 86-87 Content transformation, mediation, 165-166, 171 Conventional delivery, TIBCO Enterprise Message Service<sup>™</sup>, 69–70 Coordination patterns multi-party. See Multi-party coordination patterns two-party. See Two-party coordination patterns Cost, business expectations for project, 41 Credential mapping, Service Bus policy templates for, 148

Credential server keystore, administrator, 86 Credentials, ATM withdraw cash process, 21–22 Crosscutting concern, in Aspect-Oriented Design, 141–142

## D

DAA (distributed application archive), 89-90, 151 Data augmentation, mediation, 166–168, 171 - 172Data transformation mediation flow, 165 - 166Data validation, multi-party coordination patterns, 202-205 Database administrator, 86 implementing two-phase commit transactions with, 191 Database adapter, 176, 182-183 Database interactions accessing external systems, 174-175 combining API interactions with, 177 strategies for, 182-183 Database triggers, 174, 176–177 Delegation pattern, two-party coordination, 188-189, 198 Delegation with confirmation pattern multi-party, 201-202 two-party, 189–190 Design focus of business process management, 5-6 of collaborative business processes, 5 of service-oriented architecture, 3-5 system-centric, 3-4 why you should care about architecture, 19-20 Design patterns, TIBCO ActiveMatrix® basic interaction. See Interaction patterns event-driven interaction. See Eventdriven interaction patterns mediation. See Mediation patterns overview of, 117 policy framework. See ActiveMatrix policy framework

system access. See System access patterns two-party coordination. See Twoparty coordination patterns Development processes, 36–37 Direct interaction with databases, 182-183 with files, 183 via ActiveMatrix-supported protocols, 178 via non-ActiveMatrix-supported protocols, 181-182 Director role, BusinessEvents, 106-107 Disbursal authorization, process-pattern mapping, 24-25 Distributed application archive (DAA), 89-90, 151 Distributed systems, TIBCO products for. 63 Distributed transactions limitations of, 193-194 messaging and, 193 overview of, 190-191 summary review, 198 two-phase commit protocol, 191-193 Documentation advantages of, 27 project architect responsibilities, 45 reference architecture advantages, 33 Dynamic routing, mediation flow, 169-170

# E

E-mails, In-Only pattern, 120 EJB binding type, 77 EJBs (enterprise java beans), 77 EMS (Enterprise Message Service). *See* TIBCO Enterprise Message Service™ (EMS) EMS servers ActiveMatrix architecture pattern, 88–89 administration, 69, 86 EMS client libraries interacting with, 68–69 overview of, 67–68 as Service Bus element, 80 End-to-end business process, defined by project architect, 45 Enterprise architects overview of, 7-8 responsibilities of, 47-49 role of, 44 Enterprise java beans (EJBs), 77 Enterprise Message Service. See TIBCO Enterprise Message Service<sup>™</sup> (EMS) Environments, TIBCO ActiveMatrix®, 82 - 84ETL (extract-transform-load) interactions, 176 Event collector, TIBCO ActiveMatrix® BPM, 97 Event-driven interaction patterns bridge semantics, 137–138 defined, 134-135 other sources of events, 139 overview of, 133-134 pub-sub architecture pattern, 134-135 queue semantics, 135-136 summary review, 139 topic semantics, 137 Events. See TIBCO BusinessEvents<sup>™</sup> Evolution strategy, enterprise architect defining, 47-48 Execution environment, AMX, 89 External reference checks, data validation, 203-205 External systems, accessing API interaction, 174 combining API and Database interactions for, 177 database interaction, 174-175 direct interaction via ActiveMatrixsupported protocols, 177-178 event recognition challenge, 175–177 file-based interaction, 175 indirect interaction via ActiveMatrix adapters, 179-181 overview of, 173-174 policies for, 150-153 protocol-based interaction, 175 Extract-transform-load (ETL) interac-

tions, 176

#### F

Failures, transaction. See also Breakdown detection, 193-194 Fault mapping, mediation flow design, 163 - 164Fault tolerance, EMS servers for, 67-68 Feedback, improving breakdown detection with, 205-206 File Adapter, 183 File-based interactions accessing external systems, 175 overview of, 183 File system folder structure, Active-Matrix, 86-87 Fire-and-forget coordination pattern delegation pattern using, 189 delegation with confirmation pattern using, 189–190 multi-party, 200 two-party, 186, 197 Flexibility of services, 213 folder structures, ActiveMatrix, 86-87 Front-end systems architecture step examining, 38-39 placing validation in, 203-204 Functional organization, TIBCO ActiveMatrix® BPM, 96-97

# G

Google Web Toolkit (GWT), OpenSpace BPM client, 97 Governance applications accessing external systems, 150–152 implementing policy accessing LDAP, 153–155, 157 summary review, 159 Granularity, service, 216

# Η

High-fanout message delivery, EMS, 69 HTTP (Hypertext Transfer Protocol), 63 HyperSQL database, Service Bus, 80–81

# I

Identification, ATM withdraw cash process, 21–22 Implementation types ActiveMatrix, 75–76

content transformation, 165–166 In-Only message pattern, 123 Out-In message pattern, 131 In-Out message pattern, 125, 127 Out-Only message pattern, 130 SCA, 55-56, 59 Service Grid, 81-82 straight-wire mapping, 162 Implementing SOA (Brown), 38, 41 In-Only message exchange pattern defined, 120 delegation with confirmation pattern, 190 example and implementation options, 122-123 summary review, 131 In-Out message exchange pattern examining interactions of, 120 example and implementation options, 123-127 fire-and-forget coordination pattern using, 186 summary review, 131-132 Inbound to external system, 173-175, 177 Indirect interaction with databases, 182-183 via ActiveMatrix adapters, 179-181 Input ATM withdraw cash process, 21-22 mediation flow design for mapping, 163 - 164Installation folder, ActiveMatrix, 86 Integration test step, 42 Interaction patterns event-driven. See Event-driven interaction patterns mediation. See Mediation patterns newspaper case study example, 121 - 122In-Only implementation, 122–123 In-Out implementation, 123-127 Out-In implementation, 130–131 Out-Only implementation, 127-130 overview, 120-121 overview of, 119 summary review, 131-132 system access. See System access patterns

TIBCO Architecture Fundamentals, 63 Interface investment required for stability of, 215–216 mediation flow design, 163–164 Membership Validation Service, 220–221 services standardizing, 212 stability of SOA, 213 in system-centric design focus, 3–4 TIBCO ActiveMatrix<sup>®</sup> BPM browserbased, 97 Investment, interface stability, 215–216 Isolation, services benefiting, 213

# J

JAAS, EMS supporting, 72 JACI, EMS supporting, 72 Java, EMS client library for, 68-69 Java implementation type defined, 75 TIBCO ActiveMatrix® Service Grid, 81-82 TIBCO supporting, 56 JDBC interactions, 182, 187 JMS (Java Messaging Service). See also XML over JMS binding type, 77 as communication mechanism, 63 conventional message delivery, 69–70 high-fanout message delivery, 69 pub-sub architecture pattern and, 135 queue semantics, 135–136 JMX commands, ActiveMatrix solution life cycle, 88–89

### L

LDAP access policies, 150–157 Leadership, proactive architectural, 40 Libraries, EMS client, 68–69 Life cycle solution, 88–91 TIBCO ActiveMatrix® Lifecycle Governance, 73–74 TIBCO BusinessEvents<sup>™</sup> solution, 112–114 Logical environment structure, Active-Matrix, 83, 89–90

#### Μ

Machine model, AMX execution environment, 89 Manager role, distributed transactions, 191 Mapping, process-pattern advantages of, 27 after refinement, 226-228 Aspect-Oriented Design and, 141–142 ATM withdraw cash examples, 24–26 documentation of, 27 Membership Validation, 222–223 overview of, 18-19 reference architecture, 32-34 reference architecture used as entire solution, 230-231 reference architecture used as fragment of, 232-235 solution architecture, 219 why you should care about, 19-20 Mediation flow design interface, 163 - 164Mediation Flow implementation type ActiveMatrix, 75 content transformation, 165 data augmentation, 166–167 features, 164 routing, 169 as Service Bus element, 80 straight-wire mediation, 162 summary review, 172 Mediation patterns content transformation, 165–166 data augmentation, 166-168 flow capabilities and limitations, 170 - 171mediation flow design, 163-164 overview of, 161 routing, 168-170 straight-wire mapping, 162 summary review, 171 use case: access control, 164 use case: transport mapping, 164-165 Membership Validation Service example reference architecture used as entire solution, 231-235 requirements, 220-221 solution architecture, 221-223

Mentoring, enterprise architect role, 49 Message delivery transports, 69–72, 144 Messages distributed transactions and, 193 event-drive interaction patterns. See Event-driven interaction patterns as pub-sub communications channel, 135 Migration strategy, enterprise architect defining, 47-48 Multi-party coordination patterns breakdown detection, 205-208 data validation, 202-205 delegation with confirmation, 201-202 fire-and-forget, 200 overview of, 199-200 request-reply, 200-201, 222-223 summary review, 207-208 Multicast message delivery, EMS, 70-72 Multiple message storage options, EMS, 72

### Ν

Newspaper case study example In-Only implementation, 122–123 In-Out implementation, 123–127 Out-In implementation, 130–131 Out-Only implementation, 127–130 overview of, 121–122 Nodes. *See* ActiveMatrix nodes Notifications delivered to multiple parties, 133–134 requests vs., 133 topic delivery semantics for, 137

### 0

OpenSpace client, 97 Operation semantics, 212–213 Optimization, TIBCO product suite for, 64 Organizational silos, business processes and, 35–36 OSGI Plugins, AMX execution environment, 89, 92 Out-In message exchange pattern asynchronous variation of, 131–132 defined, 121 example and implementation options, 130–131 fire-and-forget coordination pattern, 186 Out-Only message exchange pattern asynchronous variation of, 131–132 defined, 120–121 delegation with confirmation pattern, 190 example and implementation options, 127–131 Outbound from external system, 173–175, 177 Output mapping, mediation flow design, 163–164

# P

Parallelism, implementing processes with, 23-24 Patterns architecture. See Architecture patterns design. See Design patterns, TIBCO ActiveMatrix<sup>®</sup> event-driven interaction. See Eventdriven interaction patterns mediation. See Mediation patterns system access. See System access patterns two-party coordination. See Twoparty coordination patterns People, in scope of total architecture, 9 - 11PEPs (policy enforcement points) ActiveMatrix nodes, 78-79 direct interaction via ActiveMatrixsupported protocols, 178 overview of, 148 straight-wire mapping for access control, 164 Physical environment structure administration organization of, 86 architecture pattern for, 88 overview of, 83-84 Platform neutrality, of services, 213 Point-of-view interfaces, system-centric design, 3-4 Policeman approach, architects avoiding, 40

Policies concerns addressed by Service Bus, 143 - 144framework. See ActiveMatrix policy framework governing node behavior, 78 overview of, 144 Policy agent, 78, 80 Policy enforcement points. See PEPs (policy enforcement points) Policy intents overview of, 157-158 summary review, 159 Policy set templates. See Policy templates Policy sets applicability of, 148 associating with design elements, 148-150 implementing policy accessing LDAP, 153-154 overview of, 144-146 summary review, 158-159 Policy templates accessing external system from policy set, 151 concerns addressed by ActiveMatrix Service Bus using, 143-144 overview of, 146-148 summary review, 158-159 Port types, in straight-wire mapping, 162 Practical evolution strategy, enterprise architect defining, 47-48 Problem-solving, with reference architecture, 33 Process-centric design coordinating changes to multiple systems, 37 IT moving from system-centric to, 5-6Process coordinator, third-party, 194–195 Process manager, 5-6, 96-97 Process models ATM withdraw cash example, 21-24 check order status, 15 overview of, 13-16 process-pattern mapping, 18-19, 24 - 25

Process models (continued) reference architecture, 30-31, 228-229 refining solution architecture, 224 - 225why you should care about, 19-20 Process-pattern mapping. See Mapping, process-pattern Product structure, TIBCO Enterprise Message Service<sup>™</sup>, 67–69 Product suites BusinessEvents, 107–110 TIBCO, 63-65 TIBCO ActiveMatrix<sup>®</sup>, 73–74 Production BusinessEvents deployment example, 111-112 Project architects enterprise architect role in training, 49 overview of, 7-8 responsibilities of, 45-46 role of, 44 Project charter, 40-42 Project teams, 48-49 Promoted reference, SCA, 57-58 Promoted service, SCA, 56-57 Protocols, Active-Matrix supported accessing external systems, 175, 177 - 178accessing external systems with non, 181-182 advantages, 182 fire-and-forget coordination using, 186 synchronous request-reply coordination using, 187 provides attribute, policy sets, 158 Pub-sub architecture pattern, 134-135

# Q

QA (quality assurance), development process, 36 Quantification of business expectations, project charter, 40–41 Queue delivery semantics, event-driven interactions, 135–138

# R

Reference architecture applications of, 32–33 architecture pattern, 31–32

essential aspects of, 29-30 process model, 30-31 process-pattern mapping, 32 role between project and enterprise architects, 45-46, 48, 52 summary review, 33-34 using as entire solution, 228-231 using as fragment of solution, 231 - 235References, SCA associating policy sets with, 149-150 defining component type with, 58-59 deploying SCA designs on ActiveMatrix nodes, 92-94 overview of, 57-58 straight-wire mapping for mediation, 162 summary review, 60 Refinement process, solutions overview of, 224-228 reference architecture as entire solution, 228-231 reference architecture as solution fragment, 232-235 Reliability, policy intents associated with, 158 Request-reply coordination pattern. See also In-Out message exchange pattern delegation pattern using, 189 multi-party, 200–201 two-party, 187-188 Requests bridge message delivery semantics for, 137–138 notifications vs., 133 queue delivery semantics for, 135-136 Resource managers, two-phase commit transactions, 191-193 Resource templates, ActiveMatrix solution life cycle, 90-91 Resource Templates dialog, accessing LDAP, 155 Results, ATM withdraw cash process, 21 - 22Return on investment (ROI), services, 215-216

Reuse, of services, 213 Risks, quantifying business process, 41–42 ROI (return on investment), services, 215–216 Roles architect. *See* Design patterns, TIBCO ActiveMatrix<sup>®</sup> process coordinator, 194–195 TIBCO BusinessEvents<sup>™</sup>, 106–107 transaction manager, 191 Rollbacks, transaction, 193 Routing, mediation, 168–170, 172 Rules, ActiveMatrix policy, 144 Run-time environments, 82–84

# S

SCA (service-component architecture) architectural decisions, 38-39 business processes/organizational silos, 35-36 components and composites, 55–56, 58 - 60deploying designs on ActiveMatrix nodes, 91-96 design focus, 3-5 example service design, 54-55 implementation type, 59 Out-Only pattern not well represented in, 128-130 overview of, 53-54 policy intents, 158 policy sets, 144 references, 57-58 Service Bus as foundation of, 73-74 Service Bus policy framework, 143-144 services, 56-57 summary review, 60 Schedule, project, 41-44 Scope, 7-11 Security, policy intents, 158 Select/Create a Policy Set dialog, 149–150 Self-consistency checks, data validation, 203 Sequencing activities, process models, 22 - 23Servers. See EMS servers

Service Bus. See TIBCO ActiveMatrix® Service Bus Service-component architecture. See SCA (service-component architecture) Service Grid. See TIBCO ActiveMatrix® Service Grid service-level agreements (SLAs) multi-party request-reply coordination, 200 two-party request-reply coordination, 187 service-oriented architecture. See SOA (service-oriented architecture) Service providers, for data validation, 204 Services accessing via two different transports, 164-165 ATM withdraw cash example, 25–26 benefits of, 213-214 defined, 211 granularity of, 216 overview of, 211 policy governing access to, 144 policy sets associated with, 154-155 practical evolution strategy for, 47-48 project architect identifying, 46 SCA, 56-59, 91-94 situations warranting investment in, 215-216 SOA approach to, 212–214 straight-wire mapping and, 162 summary review, 217 traditional approach vs., 211-212 SLAs (service-level agreements) multi-party request-reply coordination, 200 two-party request-reply coordination. 187 SOA (service-oriented architecture) approach to services, 212–213 business processes in, 35-36 design concept of, 3-4 requiring service interface stability, 214SCA based on. See SCA (servicecomponent architecture) service-centric design focus and, 4-5 TIBCO product suite for, 64

SOAP fire-and-forget coordination using, 186 protocol binding type, 77 synchronous request-reply coordination using, 187 SOAP faults, 204, 222-223 SOAP over ActiveMatrix Virtualization, 124 SOAP over HTTP direct interaction via ActiveMatrixsupported protocols, 178 interactions of, 119 In-Only message pattern, 122–123 In-Out message pattern, synchronous, 124 SOAP over JMS direct interaction via ActiveMatrixsupported protocols, 178 interactions of, 119 In-Only message pattern, 122–123 In-Out message pattern, synchronous, 124 Software Architecture in Practice, Second Edition (Bass et al.), 29 Solution architecture architecture pattern refinement, 224-226 mapping refinement, 226-227 Membership Validation Service example, 221–222 overview of, 219-220 process model refinement, 224–225 refinement, 224 Solution composite, TIBCO Active-Matrix<sup>®</sup> BPM, 98 Solution life cycle, 88–91 Solutions adding refinement to, 224-228 BusinessEvents life cycle, 112-114 deploying BusinessEvents, 110-112 Membership Validation Service example, 220-223 overview of, 219 reference architecture as fragment of, 231-235 reference architecture defining, 228-231

solution architecture. See Solution architecture summary review, 235 TIBCO ActiveMatrix® BPM, 98 Spring implementation type defined, 75 TIBCO ActiveMatrix® Service Grid, 81-82 TIBCO supporting, 56 Standardized data semantics, 213 Straight-wire mapping mediation flow design, 163-164 overview of, 162 summary review, 171 use case: access control, 164 use case: transport mapping, 164-165 Succeeding with SOA (Brown), 42 Synchronous In-Out pattern, 124–125 Synchronous request-reply coordination, multi-party, 200-201 Synchronous request-reply coordination, two-party, 187 Syntactic validation, 203 System access patterns accessing external systems, 173-177 database interactions, 182-183 direct interaction via non-Active-Matrix-supported protocols, 181-182 direct interaction vs. ActiveMatrixsupported protocols, 177-178 file interactions, 183 general considerations, 182 indirect interaction via ActiveMatrix adapters, 179–181 overview of, 173 summary review, 183-184 System-centric design accidental architecture based on, 7 business process change using, 35-36 development process, 36-37 no longer sufficient for today's projects, 3-6 System Environment, 86 System Host, 86 System integration test step, 42 System Node, 86, 88-89 Systems, scope of total architecture, 9-11

## T

Target architecture, 47-48 TAS (total architecture synthesis) methodology, 41 TCT (TIBCO Configuration Tool), 86-87 Technology, access standardizing using services, 212-213 traditional vs. service approaches, 211 - 212Templates, policy set, 146–148 Text messages, In-Only message patterns, 120 Third-party asynchronous In-Out pattern, 126-127 Third-party process coordinators, 194 - 195Third-party process monitoring, 206–207 Threads, EMS server, 68 TIBCO ActiveMatrix Adapter for Database, 176, 182–183 **TIBCO** ActiveMatrix adapters for Database, 176, 182-183 defined, 73-74 deploying implementations in, 76 for Files, 183 indirect interaction via, 179-181 other components playing role of, 181 solving event recognition using, 176-177 TIBCO ActiveMatrix Business Works<sup>™</sup>, 73-76 TIBCO ActiveMattrix® product suite, 73-74 TIBCO ActiveMatrix® Administrator accessing external system from policy set. 151 of ActiveMatrix nodes, 78 administration organization, 84-86 deployment and run-time management, 80-81 implementing policy accessing LDAP, 154–156 plugins for EMS, 69 solution life cycle, 88–91 TIBCO ActiveMatrix® BPM defined, 65, 73-74 functional organization, 96–97 overview of, 96 process coordinator role of, 195

solution deployment, 98 TIBCO ActiveMatrix® Lifecycle Governance Framework, 73-74 TIBCO ActiveMatrix<sup>®</sup> Service Bus administration organization, 84-86 architecture patterns, 74-78 associating policy sets with design elements, 148-150 defined, 73 deploying SCA designs on Active-Matrix nodes, 91–96 design patterns. See Design patterns, TIBCO ActiveMatrix® file system folder structures, 86-87 implementing policy for accessing LDAP, 153-157 logical environments, 83 Mediation Flow implementation type in, 56, 75 overview of, 78-81 physical environments, 83-84 policies accessing external systems, 151-153 policy applicability, 148 policy enforcement points, 148 policy framework, 143-144 policy intents, 157-158 policy set templates, 146-148 policy sets, 144-146 references, 57-58 run-time environments, 82-83 Service Grid built on, 81 services, 56-57 solution life cycle, 88-91 summary review, 98-100 TIBCO ActiveMatrix® Service Grid defined, 64, 73-74 deploying implementations in, 75 overview of, 81-82 TIBCO ActiveMatrix<sup>™</sup> BusinessWorks<sup>™</sup> architecture pattern example, 17 defined, 64 deploying implementations in, 75-76 direct interaction with databases, 182 - 183direct interaction with files, 183 messaging and transactions in, 193 process coordinator role of, 195 taking role of adapter, 181

TIBCO Business Studio<sup>™</sup>, 56, 80 TIBCO Business Works<sup>™</sup> Service Engine (BWSE), 76 TIBCO BusinessEvents<sup>™</sup>. See also Complex event processing, **BusinessEvents** director role, 106-107 overview of, 101 process coordinator role of, 195 product suite, 107-110 solution deployment, 110-112 solution life cycle, 112-114 solution role of complex event processor, 106 summary review, 114-115 TIBCO Configuration Tool (TCT), 86-87 TIBCO Enterprise Message Service™ (EMS) conventional message delivery, 69-70 defined, 63 feature highlights, 72 high-fanout message delivery, 69 multicast message delivery, 70-72 overview of, 67 product structure, 67-69 as pub-sub communications channel, 135 queue delivery semantics, 136 TIBCO ActiveMatrix® architecture patterns, 74 TIBCO product suite overview of, 63-65 TIBCO Rendezvous<sup>™</sup>, 72 TIBCO SmartSockets<sup>™</sup>, 72 TIBCO® Adapter SDK, 180-181 TIBCO<sup>™</sup> General Interface, 97 Topic delivery semantics, event-driven interaction patterns, 137-138 Total architecture, scope of, 9–10 total architecture synthesis (TAS) methodology, 41 Traditional approach, to services, 211–212 Training, enterprise architect role, 49 Transactions implementing distributed, 190-194 policy intents associated with, 158 Transport mapping, in straight-wire mapping, 164-165

Two-party coordination patterns architecture pattern for, 119 compensating transactions, 195-197 delegation, 188-189 delegation with confirmation, 189-190 distributed transactions, 190-194 fire-and-forget coordination, 186 overview of, 185 request-reply coordination, 187-188 summary review, 197-198 third-party process coordinator, 194 - 195Two-phase commit transactions approximating with compensation patterns, 195-196 compensating transactions vs., 195 implementing distributed transactions, 191-193

#### U

UML (Unified Modeling Language) notations, using, 54 Understanding SCA (Marino and Rowley), 53 Unified Modeling Language (UML) notations, using, 54

#### V

Validation, data., 202–204 Virtualization, policy intents and, 158 Vision, architectural communicating, 50–51 creating reference architectures for, 45–46 enterprise architect's role in, 44, 47–49 project architect's role in, 44

#### W

WebApp implementation type, 56, 75, 81–82 Work manager, TIBCO ActiveMatrix® BPM, 96–97 Work patterns, project architect responsibilities, 46 WorkSpace client, TIBCO ActiveMatrix®

BPM, 97

WSDL portType, SCA services and references, 56–57, 60 WSS Consumer, Service Bus policy templates for, 148 WSS Provider, Service Bus policy templates for, 148

# X

XML files, defining policy sets with, 144 XML over JMS direct interaction via ActiveMatrixsupported protocols, 178 fire-and-forget coordination, 187–188 interactions of, 119, 123 Out-In message pattern, 130–131 In-Out message pattern, asynchronous, 127 In-Out message pattern, synchronous, 124 Out-Only message pattern, 127–129 request-reply coordination, synchronous, 187 XPath Route, mediation flow, 169