THE ADDISON-WESLEY MICROSOFT TECHNOLOGY SERIES





Essential C# 8.0

"Welcome to one of the most venerable and trusted franchises you could dream of in the world of C# books—and probably far beyond!"

> From the Foreword by Mads Torgersen, C# Lead Designer, Microsoft

> > MARK MICHAELIS with ERIC LIPPERT and KEVIN BOST, Technical Editors

> > > **IntelliTect**



SHARE WITH OTHERS

in

J.

8+

y

Essential C# 8.0

This page intentionally left blank

Essential C# 8.0

Mark Michaelis with Eric Lippert & Kevin Bost, Technical Editors

✦Addison-Wesley

Boston • Columbus • New York • San Francisco • Amsterdam • Cape Town • Dubai London • Madrid • Milan • Munich • Paris • Montreal • Toronto • Delhi • Mexico City São Paulo • Sydney • Hong Kong • Seoul • Singapore • Taipei • Tokyo Microsoft, Windows, Visual Basic, Visual C#, and Visual C++ are either registered trademarks or trademarks of Microsoft Corporation in the U.S.A. and/or other countries/regions.

Many of the designations used by manufacturers and sellers to distinguish their products are claimed as trademarks. Where those designations appear in this book, and the publisher was aware of a trademark claim, the designations have been printed with initial capital letters or in all capitals.

The author and publisher have taken care in the preparation of this book, but make no expressed or implied warranty of any kind and assume no responsibility for errors or omissions. No liability is assumed for incidental or consequential damages in connection with or arising out of the use of the information or programs contained herein.

For information about buying this title in bulk quantities, or for special sales opportunities (which may include electronic versions; custom cover designs; and content particular to your business, training goals, marketing focus, or branding interests), please contact our corporate sales department at corpsales@pearsoned.com or (800) 382-3419.

For government sales inquiries, please contact governmentsales@pearsoned.com.

For questions about sales outside the U.S., please contact intlcs@pearson.com.

Visit us on the Web: informit.com/aw

Library of Congress Control Number: 2020940544

Copyright © 2021 Pearson Education, Inc.

Cover image: Taras Hipp/Shutterstock

All rights reserved. This publication is protected by copyright, and permission must be obtained from the publisher prior to any prohibited reproduction, storage in a retrieval system, or transmission in any form or by any means, electronic, mechanical, photocopying, recording, or likewise. For information regarding permissions, request forms and the appropriate contacts within the Pearson Education Global Rights & Permissions Department, please visit www.pearson.com/ permissions/.

ISBN-13: 978-0-13-597226-7 ISBN-10: 0-13-597226-4 ScoutAutomatedPrintCode To my family: Elisabeth, Benjamin, Hanna, and Abigail. You have sacrificed a husband and daddy for countless hours of writing, frequently at times when he was needed most.

Thanks!

Also, to my friends and colleagues at IntelliTect. Thanks for filling in for me when I was writing rather than doing my job and for helping with the myriad of details in trying to improve the content and devops processes that help keep a code base like this running smoothly. This page intentionally left blank

Contents at a Glance

Contents ix Figures xvii Tables xix Foreword xxi Preface xxiii Acknowledgments xxxv About the Author xxxvii

1 Introducing C# 1

2 Data Types 45

3 More with Data Types 81

4 Operators and Flow Control 121

5 Methods and Parameters 195

6 Classes 255

7 Inheritance 335

8 Interfaces 377

9 Value Types 417

10 Well-Formed Types 451

11 Exception Handling 511

12 Generics 533

٩.

- viii Contents at a Glance
 - 13 Delegates and Lambda Expressions 587
 - 14 Events 625
 - 15 Collection Interfaces with Standard Query Operators 653
 - **16** LINQ with Query Expressions 705
 - 17 Building Custom Collections 727
 - 18 Reflection, Attributes, and Dynamic Programming 769
 - 19 Introducing Multithreading 813
 - 20 Programming the Task-Based Asynchronous Pattern 853
 - 21 Iterating in Parallel 895
 - 22 Thread Synchronization 913
 - 23 Platform Interoperability and Unsafe Code 947
 - 24 The Common Language Infrastructure 973

Index 995 Index of 8.0 Topics 1039 Index of 7.0 Topics 1041 Index of 6.0 Topics 1043

Contents

Figures xvii Tables xix Foreword xxi Preface xxiii Acknowledgments xxxv About the Author xxxvii

1 Introducing C# 1

Hello, World 2 C# Syntax Fundamentals 13 Working with Variables 22 Console Input and Output 26 Managed Execution and the Common Language Infrastructure 34 Multiple .NET Frameworks 39

2 Data Types 45

Fundamental Numeric Types46More Fundamental Types55Conversions between Data Types72

3 More with Data Types 81

Categories of Types 81 Declaring Types That Allow null 84 Implicitly Typed Local Variables 89 Tuples 92 Arrays 98

1

x Contents

4 Operators and Flow Control 121

Operators 122 Introducing Flow Control 138 Code Blocks ($\{\}$) 144 Code Blocks, Scopes, and Declaration Spaces 147 Boolean Expressions 149 Programming with null 155 Bitwise Operators (<<, >>, |, δ , ^, ~) 162 Control Flow Statements, Continued 168 Jump Statements 180 C# Preprocessor Directives 186 Summary 193

5 Methods and Parameters 195

Calling a Method 196 Declaring a Method 203 The using Directive 209 Returns and Parameters on Main() 214 Advanced Method Parameters 217 Recursion 229 Method Overloading 231 Optional Parameters 234 Basic Error Handling with Exceptions 239 Summary 253

6 Classes 255

Declaring and Instantiating a Class 259 Instance Fields 262 Instance Methods 265 Using the this Keyword 266 Access Modifiers 274 Properties 276 Constructors 293 Non-Nullable Reference Type Properties with Constructors 303 Nullable Attributes 306 Deconstructors 309 Static Members 311 Extension Methods 321 Encapsulating the Data 323 Nested Classes 326 Partial Classes 329 Summary 333

7 Inheritance 335

Derivation 336 Overriding the Base Class 346 Abstract Classes 357 All Classes Derive from System.Object 363 Pattern Matching with the is Operator 365 Pattern Matching within a switch Expression 371 Avoid Pattern Matching When Polymorphism Is Possible 373 Summary 374

8 Interfaces 377

Introducing Interfaces 378 Polymorphism through Interfaces 380 Interface Implementation 384 Converting between the Implementing Class and Its Interfaces 390 Interface Inheritance 390 Multiple Interface Inheritance 393 Extension Methods on Interfaces 394 Versioning 396 Extension Methods versus Default Interface Members 411 Interfaces Compared with Abstract Classes 413 Interfaces Compared with Attributes 415

9 Value Types 417

Structs 422 Boxing 428 Enums 437 Summary 447

10 Well-Formed Types 451

Overriding object Members 451 Operator Overloading 464 Referencing Other Assemblies 472 Encapsulation of Types 479 Defining Namespaces 481 XML Comments 485 Garbage Collection 489 Resource Cleanup 493 Lazy Initialization 508 Summary 510

11 Exception Handling 511

Multiple Exception Types 511 Catching Exceptions 514 Rethrowing an Existing Exception 517 General Catch Block 518 Guidelines for Exception Handling 519 Defining Custom Exceptions 523 Rethrowing a Wrapped Exception 527 Summary 530

12 Generics 533

C# without Generics 534 Introducing Generic Types 539 Constraints 553 Generic Methods 568 Covariance and Contravariance 573 Generic Internals 580 Summary 585

13 Delegates and Lambda Expressions 587

Introducing Delegates 588 Declaring Delegate Types 592 Lambda Expressions 600 Statement Lambdas 601 Anonymous Methods 606 Delegates Do Not Have Structural Equality 608 Outer Variables 611 Expression Trees 616 Summary 623

14 Events 625

Coding the Publish–Subscribe Pattern with Multicast Delegates 626 Understanding Events 641 Summary 651

15 Collection Interfaces with Standard Query Operators 653

Collection Initializers 654 What Makes a Class a Collection: IEnumerable 657 Standard Query Operators 663 Anonymous Types with LINQ 695 Summary 704

16 LINQ with Query Expressions 705

Introducing Query Expressions 706 Query Expressions Are Just Method Invocations 724 Summary 726

17 Building Custom Collections 727

More Collection Interfaces 728 Primary Collection Classes 731 Providing an Indexer 750 Returning null or an Empty Collection 753 Iterators 753 Summary 768

xiv Contents

18 Reflection, Attributes, and Dynamic Programming 769

Reflection 770 nameof Operator 781 Attributes 783 Programming with Dynamic Objects 800 Summary 811

19 Introducing Multithreading 813

Multithreading Basics 815 Asynchronous Tasks 822 Canceling a Task 843 Working with System.Threading 850 Summary 851

20 Programming the Task-Based Asynchronous Pattern 853

Synchronously Invoking a High-Latency Operation 854
Asynchronously Invoking a High-Latency Operation Using the TPL 856
The Task-Based Asynchronous Pattern with async and await 861
Introducing Asynchronous Return of ValueTask<T> 867
Asynchronous Streams 870
IAsyncDisposable and the await using Declaration and Statement 874
Using LINQ with IAsyncEnumerable 875
Returning void from an Asynchronous Method 877
Asynchronous Lambdas and Local Functions 881
Task Schedulers and the Synchronization Context 887
async/await with the Windows UI 890
Summary 893

21 Iterating in Parallel 895

Executing Loop Iterations in Parallel 895 Running LINQ Queries in Parallel 905 Summary 911

22 Thread Synchronization 913

Why Synchronization? 914 Timers 943 Summary 945

23 Platform Interoperability and Unsafe Code 947

Platform Invoke 948 Pointers and Addresses 960 Executing Unsafe Code via a Delegate 971 Summary 972

24 The Common Language Infrastructure 973

Defining the Common Language Infrastructure 974 CLI Implementations 975 .NET Standard 978 Base Class Library 979 C# Compilation to Machine Code 979 Runtime 982 Assemblies, Manifests, and Modules 986 Common Intermediate Language 989 Common Type System 990 Common Language Specification 991 Metadata 991 .NET Native and Ahead of Time Compilation 993 Summary 993

Index 995 Index of 8.0 Topics 1039 Index of 7.0 Topics 1041 Index of 6.0 Topics 1043 This page intentionally left blank

Figures

Figure 1.1:	Installing the C# extension for Visual Studio Code 4
Figure 1.2:	The Create a new project dialog box 7
Figure 1.3:	The new project dialog 7
Figure 1.4:	Dialog that shows the Program.cs file 8
Figure 3.1:	Value types contain the data directly 82
Figure 3.2:	Reference types point to the heap 83
Figure 4.1:	Corresponding placeholder values 162
Figure 4.2:	Calculating the value of an unsigned byte 162
Figure 4.3:	Calculating the value of a signed byte 163
Figure 4.4:	The numbers 12 and 7 represented in binary 165
Figure 4.5:	Collapsed region in Microsoft Visual Studio .NET 193
Figure 5.1:	Exception-handling control flow 243
FIGURE 6.1:	Class hierarchy 258
Figure 7.1:	<i>Refactoring into a base class</i> 337
Figure 8.1:	Working around single inheritance with aggregation and interfaces 396
Figure 9.1:	Value types contain the data directly 418
Figure 9.2:	Reference types point to the heap 420
Figure 10.1:	Identity 456
Figure 10.2:	The Project menu 476

FIGURE 10.3:	The Browse filter 477
Figure 10.4:	XML comments as tips in Visual Studio IDE 485
Figure 13.1:	Delegate types object model 597
FIGURE 13.2:	Anonymous function terminology 601
FIGURE 13.3:	The lambda expression tree type 619
Figure 13.4:	<i>Unary and binary expression tree types</i> 619
Figure 14.1:	Delegate invocation sequence diagram 635
FIGURE 14.2:	Multicast delegates chained together 637
Figure 14.3:	<i>Delegate invocation with exception sequence diagram</i> 638
Figure 15.1:	A class diagram of the IEnumerator <t> and IEnumerator interfaces 658</t>
FIGURE 15.2:	Sequence of operations invoking lambda expressions 675
Figure 15.3:	
Figure 17.1:	Collection class hierarchy 729
Figure 17.2:	List<> class diagrams 732
Figure 17.3:	Dictionary class diagrams 739
Figure 17.4:	Sorted Collections 746
Figure 17.5:	Stack <t> class diagram 747</t>
Figure 17.6:	<i>Queue<t> class diagram 748</t></i>
Figure 17.7:	LinkedList <t> and LinkedListNode<t> class diagrams 749</t></t>
Figure 17.8:	Sequence diagram with yield return application 758
FIGURE 18.1:	MemberInfo derived classes 778
	Clock speeds over time 813
FIGURE 19.2:	Deadlock timeline 822
FIGURE 19.3:	<i>CancellationTokenSource and CancellationToken</i> <i>class diagrams</i> 846
Figure 20.1:	Control flow within each task 866
FIGURE 20.2:	IAsycnEnumerable <t> and related interfaces 873</t>
FIGURE 23.1:	Pointers contain the address of the data 963
Figure 24.1:	Compiling C# to machine code 981
Figure 24.2:	Assemblies with the modules and files they reference 988

Tables

TABLE 1.1: C# Keywords 14

 TABLE 1.2:
 C# Comment Types
 32

TABLE 1.3: Predominant .NET Framework Implementations
 39

 TABLE 1.4:
 C# and .NET Versions
 41

 TABLE 2.1:
 Integer Types
 46

 TABLE 2.2:
 Floating-Point Types
 48
 TABLE 2.3: Decimal Type49
 TABLE 2.4:
 Escape Characters
 57

TABLE 2.5: string Static Methods
 63

 TABLE 2.6:
 string Methods
 63
 TABLE 3.1: *Sample Code for Tuple Declaration and Assignment* 93
TABLE 3.2: Array Highlights
 99

TABLE 3.3: Common Array Coding Errors
 117
TABLE 4.1: Control Flow Statements 139

TABLE 4.2: Relational and Equality Operators 150

TABLE 4.3: Conditional Values for the XOR Operator 153

 TABLE 4.4:
 Checking for null
 156

 TABLE 4.5:
 Preprocessor Directives
 186

TABLE 4.6: Sample Warnings 187

TABLE 4.7: Operator Order of Precedence
 194
TABLE 5.1: Common Namespaces 199

TABLE 5.2: Common Exception Types 247

TABLE 6.1: Nullable Attributes307

TABLE 7.2:	Why the New Modifier? 349 Members of System.Object 364 Type, var, and const Pattern Matching with the is Operator 367
Table 8.1: Table 8.2:	Default Interface Refactoring Features 401 Comparing Abstract Classes and Interfaces 413
TABLE 9.1:	Boxing Code in CIL 429
TABLE 10.1:	Accessibility Modifiers 481
TABLE 13.1:	Lambda Expression Notes and Examples 605
	Simpler Standard Query Operators 693 Aggregate Functions on System.Linq.Enumerable 693
TABLE 19.1:	List of Available TaskContinuationOptions Enums 831
Table 22.3:	Sample Pseudocode Execution 916 Interlocked's Synchronization-Related Methods 927 Execution Path with ManualResetEvent Synchronization 936 Concurrent Collection Classes 938
TABLE 24.1:	Implementations of the CLI 975

 TABLE 24.2:
 Common C#-Related Acronyms
 993

Foreword

WELCOME TO ONE OF THE MOST VENERABLE and trusted franchises you could dream of in the world of C# books—and probably far beyond! Mark Michaelis's *Essential C*# book has been a classic for years, but it was yet to see the light of day when I first got to know Mark.

In 2005, when LINQ (Language Integrated Query) was disclosed, I had only just joined Microsoft, and I got to tag along to the PDC conference for the big reveal. Despite my almost total lack of contribution to the technology, I thoroughly enjoyed the hype. The talks were overflowing, the printed leaflets were flying off the tables like hotcakes: It was a big day for C# and .NET, and I was having a great time.

It was pretty quiet in the hands-on labs area, though, where people could try out the technology preview themselves with nice scripted walkthroughs. That's where I ran into Mark. Needless to say, he wasn't following the script. He was doing his own experiments, combing through the docs, talking to other folks, busily pulling together his own picture.

As a newcomer to the C# community, I may have met a lot of people for the first time at that conference—people with whom I have since formed great relationships. But to be honest, I don't remember them—it's all a blur. The only one I remember is Mark. Here is why: When I asked him if he was liking the new stuff, he didn't just join the rave. He was totally level-headed: "I don't know yet. I haven't made up my mind about it." He wanted to absorb and understand the full package, and until then he wasn't going to let anyone tell him what to think.

So instead of the quick sugar rush of affirmation I might have expected, I got to have a frank and wholesome conversation, the first of many over

in a

the years, about details, consequences, and concerns with this new technology. And so it remains: Mark is an incredibly valuable community member for us language designers to have, because he is super smart, insists on understanding everything to the core, and has phenomenal insight into how things affect real developers. But perhaps most of all, he is forthright and never afraid to speak his mind. If something passes the Mark Test, then we know we can start feeling pretty good about it!

These are the same qualities that make Mark such a great writer. He goes right to the essence and communicates with great integrity, no sugarcoating, and a keen eye for practical value and real-world problems. Mark has a great gift of providing clarity and elucidation, and no one will help you get C# 8.0 like he does.

Enjoy!

—Mads Torgersen, C# Lead Designer, Microsoft

Preface

THROUGHOUT THE HISTORY of software engineering, the methodology used to write computer programs has undergone several paradigm shifts, each building on the foundation of the former by increasing code organization and decreasing complexity. This book takes you through these same paradigm shifts.

The beginning chapters take you through **sequential programming structure**, in which statements are executed in the order in which they are written. The problem with this model is that complexity increases exponentially as the requirements increase. To reduce this complexity, code blocks are moved into methods, creating a **structured programming model**. This allows you to call the same code block from multiple locations within a program, without duplicating code. Even with this construct, however, programs quickly become unwieldy and require further abstraction. Object-oriented programming, introduced in Chapter 6, was the response. In subsequent chapters, you will learn about additional methodologies, such as interface-based programming, LINQ (and the transformation it makes to the collection API), and eventually rudimentary forms of declarative programming (in Chapter 18) via attributes.

This book has three main functions.

- It provides comprehensive coverage of the C# language, going beyond a tutorial and offering a foundation upon which you can begin effective software development projects.
- For readers already familiar with C#, this book provides insight into some of the more complex programming paradigms and provides

in-depth coverage of the features introduced in the latest version of the language, C# 8.0 and .NET Framework 4.8/.NET Core 3.1.

• It serves as a timeless reference even after you gain proficiency with the language.

The key to successfully learning C# is to start coding as soon as possible. Don't wait until you are an "expert" in theory; start writing software immediately. As a believer in iterative development, I hope this book enables even a novice programmer to begin writing basic C# code by the end of Chapter 2.

Many topics are not covered in this book. You won't find coverage of topics such as ASP.NET, Entity Framework, Xamarin, smart client development, distributed programming, and so on. Although these topics are relevant to .NET, to do them justice requires books of their own. Fortunately, Addison-Wesley's Microsoft Windows Development Series provides a wealth of writing on these topics. *Essential C# 8.0* focuses on C# and the types within the Base Class Library. Reading this book will prepare you to focus on and develop expertise in any of the areas covered by the rest of the series.

Target Audience for This Book

My challenge with this book was to keep advanced developers awake while not abandoning beginners by using words such as *assembly*, *link*, *chain*, *thread*, and *fusion* as though the topic was more appropriate for blacksmiths than for programmers. This book's primary audience is experienced developers looking to add another language to their quiver. However, I have carefully assembled this book to provide significant value to developers at all levels.

- *Beginners:* If you are new to programming, this book serves as a resource to help transition you from an entry-level programmer to a C# developer who is comfortable with any C# programming task that's thrown your way. This book not only teaches you syntax but also trains you in good programming practices that will serve you throughout your programming career.
- *Structured programmers:* Just as it's best to learn a foreign language through immersion, learning a computer language is most effective

when you begin using it before you know all the intricacies. In this vein, this book begins with a tutorial that will be comfortable for those familiar with structured programming, and by the end of Chapter 5, developers in this category should feel at home writing basic control flow programs. However, the key to excellence for C# developers is not memorizing syntax. To transition from simple programs to enterprise development, the C# developer must think natively in terms of objects and their relationships. To this end, Chapter 6's Beginner Topics introduce classes and object-oriented development. The role of historically structured programming languages such as C, COBOL, and FORTRAN is still significant but shrinking, so it behooves software engineers to become familiar with object-oriented development. C# is an ideal language for making this transition because it was designed with object-oriented development as one of its core tenets.

- Object-based and object-oriented developers: C++, Java, Python, TypeScript, Visual Basic, and Java programmers fall into this category. Many of you are already completely comfortable with semicolons and curly braces. A brief glance at the code in Chapter 1 reveals that, at its core, C# is like other C- and C++-style languages that you already know.
- *C# professionals:* For those already versed in *C#*, this book provides a convenient reference for less frequently encountered syntax. Furthermore, it provides insight into language details and subtleties that are seldom addressed. Most important, it presents the guidelines and patterns for programming robust and maintainable code. This book also aids in the task of teaching *C#* to others. With the emergence of *C#* 3.0 through 8.0, some of the most prominent enhancements are
 - String interpolation (see Chapter 2)
 - Implicitly typed variables (see Chapter 3)
 - Tuples (see Chapter 3)
 - Nullable reference types (see Chapter 3)
 - Pattern matching (see Chapter 4)
 - Extension methods (see Chapter 6)
 - Partial methods (see Chapter 6)
 - Default interface members (see Chapter 8)
 - Anonymous types (see Chapter 12)
 - Generics (see Chapter 12)
 - Lambda statements and expressions (see Chapter 13)

- Expression trees (see Chapter 13)
- Standard query operators (see Chapter 15)
- Query expressions (see Chapter 16)
- Dynamic programming (Chapter 18)
- Multithreaded programming with the Task Programming Library and async (Chapter 20)
- Parallel query processing with PLINQ (Chapter 21)
- Concurrent collections (Chapter 22)

These topics are covered in detail for those not already familiar with them. Also pertinent to advanced C# development is the subject of pointers, covered in Chapter 23. Even experienced C# developers often do not understand this topic well.

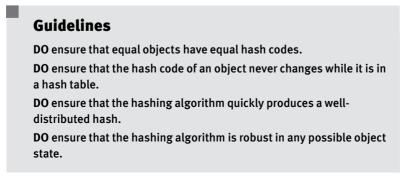
Features of This Book

Essential C# 8.0 is a language book that adheres to the core C# Language Specification. To help you understand the various C# constructs, it provides numerous examples demonstrating each feature. Accompanying each concept are guidelines and best practices, ensuring that code compiles, avoids likely pitfalls, and achieves maximum maintainability.

To improve readability, code is specially formatted and chapters are outlined using mind maps.

C# Coding Guidelines

One of the more significant enhancements included in *Essential C# 8.0* is the C# coding guidelines, as shown in the following example taken from Chapter 17:



These guidelines are the key to differentiating a programmer who knows the syntax from an expert who can discern the most effective code to write based on the circumstances. Such an expert not only gets the code to compile but does so while following best practices that minimize bugs and enable maintenance well into the future. The coding guidelines highlight some of the key principles that readers will want to be sure to incorporate into their development. Visit https://IntelliTect.com/Guidelines for a current list of all the guidelines.

Code Samples

The code snippets in most of this text can run on most implementations of the Common Language Infrastructure (CLI), but the focus is on the Microsoft .NET Framework and the .NET Core implementation. Platform- or vendor-specific libraries are seldom used except when communicating important concepts relevant only to those platforms (e.g., appropriately handling the single-threaded user interface of Windows). Any code that specifically relates to C# 5.0, 6.0, 7.0, or 8.0 is called out in the C# version indexes at the end of the book.

Here is a sample code listing.

LISTING 1.19: Commenting Your Code

```
class CommentSamples
 static void Main()
  ł
                                     single-line comment
      string firstName; //Variable for storing the first name
      string lastName; //Variable for storing the last name
      System.Console.WriteLine("Hey you!");
                        delimited comment inside statement
      System.Console.Write /* No new line */ (
          "Enter your first name: ");
      firstName = System.Console.ReadLine();
      System.Console.Write /* No new line */ (
          "Enter your last name: ");
      lastName = System.Console.ReadLine();
      /* Display a greeting to the console } delimited comment
         using composite formatting. */
      System.Console.WriteLine("Your full name is {0} {1}.",
          firstName, lastName);
      // This is the end
      // of the program listing
 }
}
```

Begin 2.0

The formatting is as follows.

• Comments are shown in italics.

```
/* Display a greeting to the console
    using composite formatting */
```

• Keywords are shown in bold.

static void Main()

• Highlighted code calls out specific code snippets that may have changed from an earlier listing, or demonstrates the concept described in the text.

```
System.Console.WriteLine(valerie);
miracleMax = "It would take a miracle.";
System.Console.WriteLine(miracleMax);
```

Highlighting can appear on an entire line or on just a few characters within a line.

```
System.Console.WriteLine(
    $"The palindrome \"{palindrome}\" is"
    + $" {palindrome.Length} characters.");
```

• Incomplete listings contain an ellipsis to denote irrelevant code that has been omitted.

// ...

• Console output is the output from a particular listing that appears following the listing. User input for the program appears in **boldface**.

ОUТРUТ 1.7

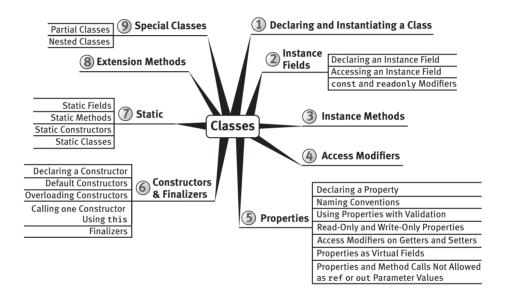
```
Hey you!
Enter your first name: Inigo
Enter your last name: Montoya
Your full name is Inigo Montoya.
```

Although it might have been convenient to provide full code samples that you could copy into your own programs, doing so would detract from your learning a particular topic. Therefore, you need to modify the code samples before you can incorporate them into your programs. The core omission is error checking, such as exception handling. Also, code samples do not explicitly include using System statements. You need to assume the statement throughout all samples.

You can find sample code at https://IntelliTect.com/EssentialCSharp.

Mind Maps

Each chapter's introduction includes a **mind map**, which serves as an outline that provides an at-a-glance reference to each chapter's content. Here is an example (taken from Chapter 6).



The theme of each chapter appears in the mind map's center. Highlevel topics spread out from the core. Mind maps allow you to absorb the flow from high-level to more detailed concepts easily, with less chance of encountering very specific knowledge that you might not be looking for.

Helpful Notes

Depending on your level of experience, special features will help you navigate through the text.

- Beginner Topics provide definitions or explanations targeted specifically toward entry-level programmers.
- Advanced Topics enable experienced developers to focus on the material that is most relevant to them.

- Callout notes highlight key principles in boxes so that readers easily recognize their significance.
- Language Contrast sidebars identify key differences between C# and its predecessors to aid those familiar with other languages.

How This Book Is Organized

At a high level, software engineering is about managing complexity, and it is toward this end that I have organized *Essential C# 8.0.* Chapters 1–5 introduce structured programming, which enable you to start writing simple functioning code immediately. Chapters 6–10 present the objectoriented constructs of C#. Novice readers should focus on fully understanding this section before they proceed to the more advanced topics found in the remainder of this book. Chapters 12–14 introduce additional complexity-reducing constructs, handling common patterns needed by virtually all modern programs. This leads to dynamic programming with reflection and attributes, which is used extensively for threading and interoperability in the chapters that follow.

The book ends with Chapter 24 on the Common Language Infrastructure, which describes C# within the context of the development platform in which it operates. This chapter appears at the end because it is not C# specific and it departs from the syntax and programming style in the rest of the book. However, this chapter is suitable for reading at any time, perhaps most appropriately immediately following Chapter 1.

Here is a description of each chapter (in this list, chapter numbers shown in **bold** indicate the presence of C# 7.0-8.0 material).

- *Chapter 1, Introducing C#:* After presenting the C# HelloWorld program, this chapter proceeds to dissect it. This should familiarize readers with the look and feel of a C# program and provide details on how to compile and debug their own programs. It also touches on the context of a C# program's execution and its intermediate language.
- *Chapter 2, Data Types:* Functioning programs manipulate data, and this chapter introduces the primitive data types of C#.
- *Chapter 3, More with Data Types:* This chapter includes coverage of two type categories, value types and reference types. From there, it delves into implicitly typed local variables, tuples, the nullable

modifier, and the C# 8.0–introduced feature, nullable reference types. It concludes with an in-depth look at a primitive array structure.

- *Chapter 4, Operators and Control Flow:* To take advantage of the iterative capabilities in a computer, you need to know how to include loops and conditional logic within your program. This chapter also covers the C# operators, data conversion, and preprocessor directives.
- *Chapter 5, Methods and Parameters:* This chapter investigates the details of methods and their parameters. It includes passing by value, passing by reference, and returning data via an out parameter. In C# 4.0, default parameter support was added, and this chapter explains how to use default parameters.
- *Chapter 6, Classes:* Given the basic building blocks of a class, this chapter combines these constructs to form fully functional types. Classes form the core of object-oriented technology by defining the template for an object. This chapter also includes the nullable attributes newly introduced in C# 8.0.
- *Chapter 7, Inheritance:* Although inheritance is a programming fundamental to many developers, C# provides some unique constructs, such as the new modifier. This chapter discusses the details of the inheritance syntax, including overriding.
- *Chapter 8, Interfaces:* This chapter demonstrates how interfaces are used to define the versionable interaction contract between classes. C# includes both explicit and implicit interface member implementation, enabling an additional encapsulation level not supported by most other languages. With the introduction of default interface members, there is a new section on interface versioning in C# 8.0.
- *Chapter 9, Value Types:* Although not as prevalent as defining reference types, it is sometimes necessary to define value types that behave in a fashion similar to the primitive types built into C#. This chapter describes how to define structures while exposing the idiosyncrasies they may introduce.
- *Chapter 10*, *Well-Formed Types:* This chapter discusses more advanced type definition. It explains how to implement operators, such as + and casts, and describes how to encapsulate multiple classes into a single library. In addition, the chapter demonstrates defining namespaces

and XML comments and discusses how to design classes for garbage collection.

- *Chapter 11, Exception Handling:* This chapter expands on the exception-handling introduction from Chapter 5 and describes how exceptions follow a hierarchy that enables creating custom exceptions. It also includes some best practices on exception handling.
- *Chapter 12, Generics:* Generics are perhaps the core feature missing from C# 1.0. This chapter fully covers this 2.0 feature. In addition, C# 4.0 added support for covariance and contravariance—something covered in the context of generics in this chapter.
- *Chapter 13, Delegates and Lambda Expressions:* Delegates begin clearly distinguishing C# from its predecessors by defining patterns for handling events within code. This virtually eliminates the need for writing routines that poll. Lambda expressions are the key concept that make C# 3.0's LINQ possible. This chapter explains how lambda expressions build on the delegate construct by providing a more elegant and succinct syntax. This chapter forms the foundation for the collection API discussed next.
- *Chapter 14, Events:* Encapsulated delegates, known as events, are a core construct of the Common Language Runtime. Anonymous methods, another C# 2.0 feature, are also presented here.
- *Chapter 15, Collection Interfaces with Standard Query Operators:* The simple and yet elegantly powerful changes introduced in C# 3.0 begin to shine in this chapter as we take a look at the extension methods of the Enumerable class. This class makes available a collection API known as the standard query operators, which is discussed in detail here.
- *Chapter 16*, *LINQ with Query Expressions:* Using standard query operators alone results in some long statements that are hard to decipher. However, query expressions provide an alternative syntax that matches closely with SQL, as described in this chapter.
- *Chapter 17, Building Custom Collections:* In building custom APIs that work against business objects, it is sometimes necessary to create custom collections. This chapter details how to do this and in the process introduces contextual keywords that make custom collection building easier.

- *Chapter 18, Reflection, Attributes, and Dynamic Programming:* Objectoriented programming formed the basis for a paradigm shift in program structure in the late 1980s. In a similar way, attributes facilitate declarative programming and embedded metadata, ushering in a new paradigm. This chapter looks at attributes and discusses how to retrieve them via reflection. It also covers file input and output via the serialization framework within the Base Class Library. In C# 4.0, a new keyword, dynamic, was added to the language. This removed all type checking until runtime, a significant expansion of what can be done with C#.
- *Chapter 19, Introducing Multithreading:* Most modern programs require the use of threads to execute long-running tasks while ensuring active response to simultaneous events. As programs become more sophisticated, they must take additional precautions to protect data in these advanced environments. Programming multithreaded applications is complex. This chapter introduces how to work with tasks, including canceling them, and how to handle exceptions executing in the task context.
- *Chapter 20*, *Programming the Task-Based Asynchronous Pattern:* This chapter delves into the task-based asynchronous pattern with its accompanying async/await syntax. It provides a significantly simplified approach to multithreaded programming. In addition, the C# 8.0 concept of asynchronous streams is included.
- *Chapter 21, Iterating in Parallel:* One easy way to introduce performance improvements is by iterating through data in parallel using a Parallel object or with the Parallel LINQ library.
- *Chapter 22, Thread Synchronization:* Building on the preceding chapter, this chapter demonstrates some of the built-in threading pattern support that can simplify the explicit control of multithreaded code.
- Chapter 23, Platform Interoperability and Unsafe Code: Given that C# is a relatively young language, far more code is written in other languages than in C#. To take advantage of this preexisting code, C# supports interoperability—the calling of unmanaged code—through P/Invoke. In addition, C# provides for the use of pointers and direct memory manipulation. Although code with pointers requires special

xxxiv Preface

privileges to run, it provides the power to interoperate fully with traditional C-based application programming interfaces.

- *Chapter 24, The Common Language Infrastructure:* Fundamentally, C# is the syntax that was designed as the most effective programming language on top of the underlying Common Language Infrastructure. This chapter delves into how C# programs relate to the underlying runtime and its specifications.
- *Indexes of C# 6.0, 7.0, and 8.0:* These indexes provide quick references for the features added in C# 6.0 through 8.0. They are specifically designed to help programmers quickly update their language skills to a more recent version.

I hope you find this book to be a great resource in establishing your C# expertise and that you continue to reference it for those areas that you use less frequently well after you are proficient in C#.

—Mark Michaelis IntelliTect.com/mark Twitter: @Intellitect, @MarkMichaelis

Register your copy of *Essential C# 8.0* on the InformIT site for convenient access to updates and/or corrections as they become available. To start the registration process, go to informit.com/register and log in or create an account. Enter the product ISBN (9780135972267) and click Submit. Look on the Registered Products tab for an Access Bonus Content link next to this product, and follow that link to access any available bonus materials. If you would like to be notified of exclusive offers on new editions and updates, please check the box to receive email from us.

Acknowledgments

No BOOK CAN BE PUBLISHED by the author alone, and I am extremely grateful for the multitude of people who helped me with this one. The order in which I thank people is not significant, except for those who come first. Given that this is now the seventh edition of the book, you can only imagine how much my family has sacrificed to allow me to write over the last 14 years (not to mention the books before that). Benjamin, Hanna, and Abigail often had a Daddy distracted by this book, but Elisabeth suffered even more so. She was often left to take care of things, holding the family's world together on her own. (While on vacation in 2017, I spent days indoors writing while they would much have preferred to go to the beach.)

The difference when I was writing *Essential C# 8.0* is that instead of sacrificing as much home life, my work is really what suffered. I am so grateful to be surrounded by a team of amazing software engineers who produce such excellence autonomously from me. If that wasn't enough, several engineers stepped in to help me with myriad details, from errata, devops, and listing numbering to technical edits. Special thanks to Cameron Osborn, Phil Spokas (who helped with portions of the writing in Chapter 24), Andres Scott, and, more recently, Austen Frostad.

I have worked with Kevin Bost at IntelliTect since 2013, and he continues to surprise me with his incredible aptitude for software development. Not only is the depth of his C# knowledge phenomenal, but he is a level-10 expert in so many additional development technologies. For all this and more, I asked Kevin Bost to review the book as an official technical editor this year, and I am truly grateful. He brought insights and improvements to content that has been in the book since the early editions, which no one else thought to mention. This attention to detail, combined with his unswerving demand for excellence, truly establishes *Essential C# 8.0* as a quintessential C# book for those looking to focus on the language.

Of course, Eric Lippert is no less than amazing as well. His grasp of C# is truly astounding, and I am very appreciative of his edits, especially when he pushed for perfection in terminology. His improvements to the C# 3.0 chapters were incredibly significant, and in the second edition my only regret was that I didn't have him review all the chapters. However, that regret has since been mitigated: Eric painstakingly reviewed every *Essential C# 4.0* chapter and even served as a contributing author for *Essential C# 5.0* and *Essential C# 6.0*. I am extremely grateful for his role as a technical editor for *Essential C# 8.0*. Thanks, Eric! I can't imagine anyone better for the job. You deserve all the credit for raising the bar from good to great.

As is the case with Eric and C#, there are fewer than a handful of people who know .NET multithreading as well as Stephen Toub. Accordingly, Stephen concentrated on the two rewritten (for a third time) multithreading chapters and their new focus on async support in C# 5.0. Thanks, Stephen!

Over the years, many technical editors have reviewed each chapter in minute detail to ensure technical accuracy. I was often amazed by the subtle errors these folks still managed to catch: Paul Bramsman, Kody Brown, Andrew Comb, Ian Davis, Doug Dechow, Gerard Frantz, Dan Haley, Thomas Heavey, Anson Horton, Brian Jones, Shane Kercheval, Angelika Langer, Neal Lundby, John Michaelis, Jason Morse, Nicholas Paldino, Jason Peterson, Jon Skeet, Michael Stokesbary, Robert Stokesbary, and John Timney.

Thanks to everyone at Pearson/Addison-Wesley for their patience in working with me in spite of my frequent focus on everything else except the manuscript. Thanks to Chris Zahn for his work to format the content and make it readable. Thanks to Jill Hobbs! People like you and your attention to detail and knowledge of the English language astound me. Thanks to the production team, Rob Mauhar and Viola Jasko, who laid out the pages. Your exceptional abilities meant my comments were essentially limited to things that I didn't get right in the manuscript. Thanks to Rachel Paul and her constant follow-up whenever a jot or tittle was found out of place, in addition to all the management she did behind the scenes. Thanks also to Malobika Chakraborty for helping me through the entire process from proposal to production.

About the Author

Mark Michaelis is the founder of IntelliTect, an innovative software architecture and development firm where he serves as the chief technical architect and trainer. Mark leads his successful company while flying around the world delivering conference sessions on leadership or technology and conducting speaking engagements on behalf of Microsoft or other clients. He has also written numerous articles and books, and is an adjunct professor at Eastern Washington University, founder of the Spokane .NET Users Group, and co-organizer of the annual TEDx Coeur d'Alene events.

A world-class C# expert, Mark has been a Microsoft Regional Director since 2007 and a Microsoft MVP for more than 25 years.

Mark holds a bachelor of arts in philosophy from the University of Illinois and a master's degree in computer science from the Illinois Institute of Technology.

When not bonding with his computer, Mark is busy showing his kids real life in other countries or playing racquetball (having suspended competing in Ironman back in 2016). Mark lives in Spokane, Washington, with his wife, Elisabeth, and three children, Benjamin, Hanna, and Abigail.

About the Technical Editors

Kevin Bost is a successful Microsoft MVP and senior software architect at IntelliTect. He has been instrumental in the building of several innovative products, including System.CommandLine, Moq.AutoMocker, and ShowMeTheXAML. When not at work, Kevin can be found online mentoring other developers on YouTube (youtube.keboo.dev) and maintaining the

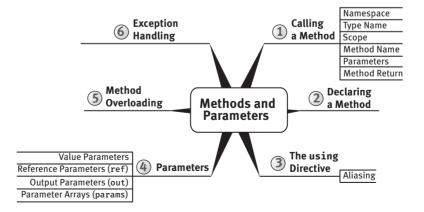
xxxviii About the Author

popular Material Design in XAML toolkit (http://materialdesigninxaml.net/). He also enjoys board games, Ultimate Frisbee, and riding his motorcycle.

Eric Lippert works on developer tools at Facebook; he is a former member of the C# language design team at Microsoft. When not answering C# questions on StackOverflow or editing programming books, Eric does his best to keep his tiny sailboat upright. He lives in Seattle, Washington, with his wife, Leah.

5Methods and Parameters

FROM WHAT YOU HAVE LEARNED about C# programming so far, you should be able to write straightforward programs consisting of a list of statements, similar to the way programs were created in the 1970s. Programming has come a long way since the 1970s, however; as programs have become more complex, new paradigms have emerged to manage that complexity. *Procedural* or *structured* programming provides constructs by which statements are grouped together to form units. Furthermore, with structured programming, it is possible to pass data to a group of statements and then have data returned once the statements have executed.



Besides the basics of calling and defining methods, this chapter covers some slightly more advanced concepts—namely, recursion, method overloading, optional parameters, and named arguments. All method calls discussed so far and through the end of this chapter are static (a concept that Chapter 6 explores in detail).

Even as early as the HelloWorld program in Chapter 1, you learned how to define a method. In that example, you defined the Main() method. In this chapter, you will learn about method creation in more detail, including the special C# syntaxes (ref and out) for parameters that pass variables rather than values to methods. Lastly, we will touch on some rudimentary error handling.

Calling a Method

BEGINNER TOPIC

What Is a Method?

Up to this point, all of the statements in the programs you have written have appeared together in one grouping called a Main() method. When programs become any more complex than those we have seen thus far, a single method implementation quickly becomes difficult to maintain and complex to read through and understand.

A **method** is a means of grouping together a sequence of statements to perform a particular action or compute a particular result. This provides greater structure and organization for the statements that compose a program. Consider, for example, a Main() method that counts the lines of source code in a directory. Instead of having one large Main() method, you can provide a shorter version that allows you to hone in on the details of each method implementation as necessary. Listing 5.1 shows an example.

LISTING 5.1: Grouping Statements into Methods

```
class LineCount
{
   static void Main()
   {
      int lineCount;
      string files;
      DisplayHelpText();
```

```
files = GetFiles();
lineCount = CountLines(files);
DisplayLineCount(lineCount);
}
// ...
```

Instead of placing all of the statements into Main(), the listing breaks them into groups called methods. The System.Console.WriteLine() statements that display the help text have been moved to the DisplayHelpText() method. All of the statements used to determine which files to count appear in the GetFiles() method. To actually count the lines, the code calls the CountLines() method before displaying the results using the DisplayLineCount() method. With a quick glance, it is easy to review the code and gain an overview, because the method name describes the purpose of the method.

Guidelines

DO give methods names that are verbs or verb phrases.

A method is always associated with a type—usually a **class**—that provides a means of grouping related methods together.

Methods can receive data via **arguments** that are supplied for their **parameters**. Parameters are variables used for passing data from the **caller** (the code containing the method call) to the invoked method (Write(), WriteLine(), GetFiles(), CountLines(), and so on). In Listing 5.1, files and lineCount are examples of arguments passed to the CountLines() and DisplayLineCount() methods via their parameters. Methods can also return data to the caller via a **return value** (in Listing 5.1, the GetFiles()) method call has a return value that is assigned to files).

To begin, we reexamine System.Console.Write(), System.Console .WriteLine(), and System.Console.ReadLine() from Chapter 1. This time we look at them as examples of method calls in general instead of looking at the specifics of printing and retrieving data from the console. Listing 5.2 shows each of the three methods in use.

LISTING 5.2: A Simple Method Call

The parts of the method call include the method name, argument list, and returned value. A fully qualified method name includes a namespace, type name, and method name; a period separates each part of a fully qualified method name. As we will see, methods are often called with only a part of their fully qualified name.

Namespaces

Namespaces are a categorization mechanism for grouping all types related to a particular area of functionality. Namespaces are hierarchical and can have arbitrarily many levels in the hierarchy, though namespaces with more than half a dozen levels are rare. Typically the hierarchy begins with a company name, and then a product name, and then the functional area. For example, in Microsoft.Win32.Networking, the outermost namespace is Microsoft, which contains an inner namespace Win32, which in turn contains an even more deeply nested Networking namespace.

Namespaces are primarily used to organize types by area of functionality so that they can be more easily found and understood. However, they can also be used to avoid type name collisions. For example, the compiler can distinguish between two types with the name Button as long as each type has a different namespace. Thus you can disambiguate types System.Web.UI.WebControls.Button and System.Windows .Controls.Button.

Begin 4.0

In Listing 5.2, the Console type is found within the System namespace. The System namespace contains the types that enable the programmer to perform many fundamental programming activities. Almost all C# programs use types within the System namespace. Table 5.1 provides a listing of other common namespaces.

Namespace	Description
System	Contains the fundamental types and types for conversion between types, mathematics, program invocation, and environment management.
System.Collections.Generics	Contains strongly typed collections that use generics.
System.Data	Contains types used for working with databases.
System.Drawing	Contains types for drawing to the dis- play device and working with images.
System.IO	Contains types for working with direc- tories and manipulating, loading, and saving files.
System.Linq	Contains classes and interfaces for querying data in collections using a Language Integrated Query.
System.Text	Contains types for working with strings and various text encodings, and for con- verting between those encodings.
System.Text.RegularExpressions	Contains types for working with regular expressions.
System.Threading	Contains types for multithreaded programming.
System.Threading.Tasks	Contains types for task-based asynchrony.
System.Web	Contains types that enable browser-to- server communication, generally over HTTP. The functionality within this namespace is used to support ASP.NET.

TABLE 5.1	: Common	Namespaces
-----------	----------	------------

continues

Namespace	Description
System.Windows	Contains types for creating rich user interfaces starting with .NET 3.0 using a UI technology called Windows Presen- tation Framework (WPF) that leverages Extensible Application Markup Lan- guage (XAML) for declarative design of the UI.
System.Xml	Contains standards-based support for XML processing.

TABLE 5.1: Common Namespaces (continued)

End 4.0

It is not always necessary to provide the namespace when calling a method. For example, if the call expression appears in a type in the same namespace as the called method, the compiler can infer the namespace to be the namespace that contains the type. Later in this chapter, you will see how the using directive eliminates the need for a namespace qualifier as well.

Guidelines

DO use PascalCasing for namespace names. **CONSIDER** organizing the directory hierarchy for source code files to match the namespace hierarchy.

Type Name

Calls to static methods require the type name qualifier as long as the target method is not within the same type.¹ (As discussed later in the chapter, a using static directive allows you to omit the type name.) For example, a call expression of Console.WriteLine() found in the method HelloWorld.Main() requires the type, Console, to be specified. However, just as with the namespace, C# allows the omission of the type name from a method call whenever the method is a member of the type containing the call expression. (Examples of method calls such as this appear in Listing 5.4.) The type name is unnecessary in such cases because the compiler

^{1.} Or base class.

infers the type from the location of the call. If the compiler can make no such inference, the name must be provided as part of the method call.

At their core, types are a means of grouping together methods and their associated data. For example, Console is the type that contains the Write(), WriteLine(), and ReadLine() methods (among others). All of these methods are in the same *group* because they belong to the Console type.

Scope

In Chapter 4, you learned that the *scope* of a program element is the region of text in which it can be referred to by its unqualified name. A call that appears inside a type declaration to a method declared in that type does not require the type qualifier because the method is in scope throughout its containing type. Similarly, a type is in scope throughout the namespace that declares it; therefore, a method call that appears in a type in a particular namespace need not specify that namespace in the method call name.

Method Name

Every method call contains a method name, which might or might not be qualified with a namespace and type name, as we have discussed. After the method name comes the argument list, which is a parenthesized, comma-separated list of the values that correspond to the parameters of the method.

Parameters and Arguments

A method can take any number of parameters, and each parameter is of a specific data type. The values that the caller supplies for parameters are called the **arguments**; every argument must correspond to a particular parameter. For example, the following method call has three arguments:

```
System.IO.File.Copy(
    oldFileName, newFileName, false)
```

The method is found on the class File, which is located in the namespace System.IO. It is declared to have three parameters, with the first and second being of type string and the third being of type bool. In this example, we use variables (oldFileName and newFileName) of type string for the old and new filenames, and then specify false to indicate that the copy should fail if the new filename already exists.

Method Return Values

In contrast to System.Console.WriteLine(), the method call System.Console.ReadLine() in Listing 5.2 does not have any arguments because the method is declared to take no parameters. However, this method happens to have a **method return value**. The method return value is a means of transferring results from a called method back to the caller. Because System.Console.ReadLine() has a return value, it is possible to assign the return value to the variable firstName. In addition, it is possible to pass this method return value itself as an argument to another method call, as shown in Listing 5.3.

LISTING 5.3: Passing a Method Return Value as an Argument to Another Method Call

```
class Program
{
   static void Main()
   {
     System.Console.Write("Enter your first name: ");
     System.Console.WriteLine("Hello {0}!",
        System.Console.ReadLine());
   }
}
```

Instead of assigning the returned value to a variable and then using that variable as an argument to the call to System.Console.WriteLine(), Listing 5.3 calls the System.Console.ReadLine() method within the call to System.Console.WriteLine(). At execution time, the System.Console .ReadLine() method executes first, and its return value is passed directly into the System.Console.WriteLine() method, rather than into a variable.

Not all methods return data. Both versions of System.Console.Write() and System.Console.WriteLine() are examples of such methods. As you will see shortly, these methods specify a return type of void, just as the HelloWorld declaration of Main returned void.

Statement versus Method Call

Listing 5.3 provides a demonstration of the difference between a statement and a method call. Although System.Console.WriteLine("Hello {0}!", System.Console.ReadLine()); is a single statement, it contains two method calls. A statement often contains one or more expressions, and in this example, two of those expressions are method calls. Therefore, method calls form parts of statements. Although coding multiple method calls in a single statement often reduces the amount of code, it does not necessarily increase the readability and seldom offers a significant performance advantage. Developers should favor readability over brevity.

NOTE

In general, developers should favor readability over brevity. Readability is critical to writing code that is self-documenting and therefore more maintainable over time.

Declaring a Method

This section expands on the explanation of declaring a method to include parameters or a return type. Listing 5.4 contains examples of these concepts, and Output 5.1 shows the results.

LISTING 5.4: Declaring a Method

```
class IntroducingMethods
 public static void Main()
  ł
     string firstName;
     string lastName;
     string fullName;
     string initials:
     System.Console.WriteLine("Hey you!");
     firstName = GetUserInput("Enter your first name: ");
     lastName = GetUserInput("Enter your last name: ");
     fullName = GetFullName(firstName, lastName);
     initials = GetInitials(firstName, lastName);
     DisplayGreeting(fullName, initials);
 }
 static string GetUserInput(string prompt)
  ł
     System.Console.Write(prompt);
     return System.Console.ReadLine();
  }
 static string GetFullName( // C# 6.0 expression bodied method
     string firstName, string lastName) =>
         $"{ firstName } { lastName }";
```

Begin 6.0

```
static void DisplayGreeting(string fullName, string initials)
{
    System.Console.WriteLine(
        $"Hello { fullName }! Your initials are { initials }");
    return;
}
static string GetInitials(string firstName, string lastName)
{
    return $"{ firstName[0] }. { lastName[0] }.";
}
```

ОUТРUТ 5.1

```
Hey you!
Enter your first name: Inigo
Enter your last name: Montoya
Hello Inigo Montoya! Your initials are I. M.
```

Five methods are declared in Listing 5.4. From Main() the code calls GetUserInput(), followed by a call to GetFullName() and GetInitials(). All of the last three methods return a value and take arguments. In addition, the listing calls DisplayGreeting(), which doesn't return any data. No method in C# can exist outside the confines of an enclosing type; in this case, the enclosing type is the IntroducingMethods class. Even the Main method examined in Chapter 1 must be within a type.

Language Contrast: C++/Visual Basic—Global Methods

C# provides no global method support; everything must appear within a type declaration. This is why the Main() method was marked as static—the C# equivalent of a C++ global and Visual Basic "shared" method.

BEGINNER TOPIC

Refactoring into Methods

Moving a set of statements into a method instead of leaving them inline within a larger method is a form of **refactoring**. Refactoring reduces code duplication, because you can call the method from multiple places instead of duplicating the code. Refactoring also increases code readability. As part

End 6.0

of the coding process, it is a best practice to continually review your code and look for opportunities to refactor. This involves looking for blocks of code that are difficult to understand at a glance and moving them into a method with a name that clearly defines the code's behavior. This practice is often preferred over commenting a block of code, because the method name serves to describe what the implementation does.

For example, the Main() method that is shown in Listing 5.4 results in the same behavior as does the Main() method that is shown in Listing 1.16 in Chapter 1. Perhaps even more noteworthy is that although both listings are trivial to follow, Listing 5.4 is easier to grasp at a glance by just viewing the Main() method and not worrying about the details of each called method's implementation.

Visual Studio allows you to right-click on a block of code within a method and click **Quick Actions and Refactorings...** (Ctrl+.) to extract the block into its own method, automatically inserting code to call the new method from the original location.

Formal Parameter Declaration

Consider the declarations of the DisplayGreeting(), GetFullName(), and the GetInitials() methods. The text that appears between the parentheses of a method declaration is the **formal parameter list**. (As we will see when we discuss generics, methods may also have a **type parameter list**. When it is clear from the context which kind of parameters we are discussing, we simply refer to them as *parameters* in a *parameter list*.) Each parameter in the parameter list includes the type of the parameter along with the parameter name. A comma separates each parameter in the list.

Behaviorally, most parameters are virtually identical to local variables, and the naming convention of parameters follows accordingly. Therefore, parameter names use camelCase. Also, it is not possible to declare a local variable (a variable declared inside a method) with the same name as a parameter of the containing method, because this would create two *local variables* of the same name.

Guidelines

DO use camelCasing for parameter names.

Method Return Type Declaration

In addition to GetUserInput(), GetFullName(), and the GetInitials() methods requiring parameters to be specified, each of these methods includes a **method return type**. You can tell that a method returns a value because a data type appears immediately before the method name in the method declaration. Each of these method examples specifies a string return type. Unlike with parameters, of which there can be any number, only one method return type is allowable.

As with GetUserInput() and GetInitials(), methods with a return type almost always contain one or more return statements that return control to the caller. A return statement consists of the return keyword followed by an expression that computes the value the method is returning. For example, the GetInitials() method's return statement is return \$"{ firstName[0] }. { lastName[0] }.";. The expression (an interpolated string in this case) following the return keyword must be compatible with the stated return type of the method.

If a method has a return type, the block of statements that makes up the body of the method must not have an *unreachable end point*. That is, there must be no way for control to "fall off the end" of a method without returning a value. Often the easiest way to ensure that this condition is met is to make the last statement of the method a return statement. However, return statements can appear in locations other than at the end of a method implementation. For example, an if or switch statement in a method implementation could include a return statement within it; see Listing 5.5 for an example.

LISTING 5.5: A return Statement before the End of a Method

```
class Program
{
  static bool MyMethod()
  {
    string command = ObtainCommand();
    switch(command)
    {
        case "quit":
            return false;
        // ... omitted, other cases
        default:
            return true;
     }
  }
}
```

(Note that a return statement transfers control out of the switch, so no break statement is required to prevent illegal fall-through in a switch section that ends with a return statement.)

In Listing 5.5, the last statement in the method is not a return statement; it is a switch statement. However, the compiler can deduce that every possible code path through the method results in a return, so that the end point of the method is not reachable. Thus this method is legal even though it does not end with a return statement.

If particular code paths include unreachable statements following the return, the compiler will issue a warning that indicates the additional statements will never execute.

Though C# allows a method to have multiple return statements, code is generally more readable and easier to maintain if there is a single exit location rather than having multiple returns sprinkled through various code paths of the method.

Specifying void as a return type indicates that there is no return value from the method. As a result, a call to the method may not be assigned to a variable or used as a parameter type at the call site. A void method call may be used only as a statement. Furthermore, within the body of the method the return statement becomes optional, and when it is specified, there must be no value following the return keyword. For example, the return of Main() in Listing 5.4 is void, and there is no return statement within the method. However, DisplayGreeting() includes an (optional) return statement that is not followed by any returned result.

Although, technically, a method can have only one return type, the return type could be a tuple. As a result, starting with C# 7.0, it is possible to return multiple values packaged as a tuple using C# tuple syntax. For example, you could declare a GetName() method, as shown in Listing 5.6.

LISTING 5.6: Returning Multiple Values Using a Tuple

```
class Program
{
    static string GetUserInput(string prompt)
    {
        System.Console.Write(prompt);
        return System.Console.ReadLine();
    }
    static (string First, string Last) GetName()
    {
        string firstName, lastName;
        firstName = GetUserInput("Enter your first name: ");
    }
}
```

Begin 7.0

```
208 Chapter 5: Methods and Parameters
```

```
lastName = GetUserInput("Enter your last name: ");
return (firstName, lastName);
}
static public void Main()
{
   (string First, string Last) name = GetName();
   System.Console.WriteLine($"Hello { name.First } { name.Last }!");
}
```

Technically, we are still returning only one data type, a ValueTuple<string, string>. However, effectively, you can return any (preferably reasonable) number you like.

Expression Bodied Methods

To support the simplest of method declarations without the formality of a method body, C# 6.0 introduced **expression bodied methods**, which are declared using an expression rather than a full method body. Listing 5.4's GetFullName() method provides an example of the expression bodied method:

```
static string GetFullName( string firstName, string lastName) =>
```

In place of the curly brackets typical of a method body, an expression bodied method uses the "goes to" operator (fully introduced in Chapter 13), for which the resulting data type must match the return type of the method. In other words, even though there is no explicit return statement in the expression bodied method implementation, it is still necessary that the return type from the expression match the method declaration's return type.

Expression bodied methods are syntactic shortcuts to the fuller method body declaration. As such, their use should be limited to the simplest of method implementations—generally expressible on a single line.

Language Contrast: C++-Header Files

Unlike in C++, C# classes never separate the implementation from the declaration. In C#, there is no header (. h) file or implementation (. cpp) file. Instead, declaration and implementation appear together in the same file. (C# does support an advanced feature called *partial methods*, in which the method's defining declaration is separate from its implementation, but for the purposes of this chapter, we consider only nonpartial methods.) The lack of a separate declaration and implementation in C# removes the requirement to maintain redundant declaration information in two places found in languages that have separate header and implementation files, such as C++.

Begin 6.0

End 7.0

BEGINNER TOPIC

Namespaces

As described earlier, **namespaces** are an organizational mechanism for categorizing and grouping together related types. Developers can discover related types by examining other types within the same namespace as a familiar type. Additionally, through namespaces, two or more types may have the same name as long as they are disambiguated by different namespaces.

The using Directive

Fully qualified namespace names can become quite long and unwieldy. It is possible, however, to import all the types from one or more namespaces into a file so that they can be used without full qualification. To achieve this, the C# programmer includes a using directive, generally at the top of the file. For example, in Listing 5.7, Console is not prefixed with System. The namespace may be omitted because of the using System directive that appears at the top of the listing.

```
LISTING 5.7: using Directive Example
```

```
// The using directive imports all types from the
// specified namespace into the entire file
using System;
class HelloWorld
{
    static void Main()
    {
        // No need to qualify Console with System
        // because of the using directive above
        Console.WriteLine("Hello, my name is Inigo Montoya");
    }
}
```

The results of Listing 5.7 appear in Output 5.2.

ОUТРUТ 5.2

Hello, my name is Inigo Montoya

A using directive such as using System does not enable you to omit System from a type declared within a child namespace of System. For example, if your code accessed the StringBuilder type from the System.Text namespace, you would have to either include an additional using System.Text; directive or fully qualify the type as System .Text.StringBuilder, not just Text.StringBuilder. In short, a using directive does not import types from any **nested namespaces**. Nested namespaces, which are identified by the period in the namespace, always need to be imported explicitly.

Language Contrast: Java—Wildcards in the import Directive

Java enables importing namespaces using a wildcard such as the following:

import javax.swing.*;

In contrast, C# does not support a wildcard using directive but instead requires each namespace to be imported explicitly.

Language Contrast: Visual Basic .NET—Project Scope Imports Directive

Unlike C#, Visual Basic .NET supports the ability to specify a using directive equivalent, Imports, for an entire project rather than for just a specific file. In other words, Visual Basic .NET provides a command-line version of the using directive that will span an entire compilation.

Frequent use of types within a particular namespace implies that the addition of a using directive for that namespace is a good idea, instead of fully qualifying all types within the namespace. Accordingly, almost all C# files include the using System directive at the top. Throughout the remainder of this book, code listings often omit the using System directive. Other namespace directives are included explicitly, however.

One interesting effect of the using System directive is that the string data type can be identified with varying case: String or string. The former version relies on the using System directive, and the latter uses the string keyword. Both are valid C# references to the System.String data

type, and the resultant Common Intermediate Language (CIL) code is unaffected by which version is chosen.²

ADVANCED TOPIC

Nested using **Directives**

Not only can you have using directives at the top of a file, but you can also include them at the top of a namespace declaration. For example, if a new namespace, EssentialCSharp, were declared, it would be possible to add a using declarative at the top of the namespace declaration (see Listing 5.8).

LISTING 5.8: Specifying the using Directive inside a Namespace Declaration

```
namespace EssentialCSharp
{
    using System;
    class HelloWorld
    {
        static void Main()
        {
            // No need to qualify Console with System
            // because of the using directive above
            Console.WriteLine("Hello, my name is Inigo Montoya");
        }
    }
}
```

The results of Listing 5.8 appear in Output 5.3.

О**U**ТРUT 5.3

Hello, my name is Inigo Montoya

The difference between placing the using directive at the top of a file and placing it at the top of a namespace declaration is that the directive is active only within the namespace declaration. If the code includes a new namespace declaration above or below the EssentialCSharp declaration,

^{2.} I prefer the string keyword, but whichever representation a programmer selects, the code within a project ideally should be consistent.

212 Chapter 5: Methods and Parameters

the using System directive within a different namespace would not be active. Code seldom is written this way, especially given the standard practice of providing a single type declaration per file.

using static Directive

The using directive allows you to abbreviate a type name by omitting the namespace portion of the name—such that just the type name can be specified for any type within the stated namespace. In contrast, the using static directive allows you to omit both the namespace and the type name from any member of the stated type. A using static System.Console directive, for example, allows you to specify WriteLine() rather than the fully qualified method name of System.Console.WriteLine(). Continuing with this example, we can update Listing 5.2 to leverage the using static System.Console directive to create Listing 5.9.

LISTING 5.9: using static Directive

In this case, there is no loss of readability of the code: WriteLine(), Write(), and ReadLine() all clearly relate to a console directive. In fact, one could argue that the resulting code is simpler and therefore clearer than before.

Begin 6.0

However, sometimes this is not the case. For example, if your code uses classes that have overlapping behavior names, such as an Exists() method on a file and an Exists() method on a directory, then perhaps a using static directive would reduce clarity when you invoke Exists(). Similarly, if the class you were writing had its own members with overlapping behavior names—for example, Display() and Write()—then perhaps clarity would be lost to the reader.

This ambiguity would not be allowed by the compiler. If two members with the same signature were available (through either using static directives or separately declared members), any invocation of them that was ambiguous would result in a compile error.

Aliasing

The using directive also allows **aliasing** a namespace or type. An alias is an alternative name that you can use within the text to which the using directive applies. The two most common reasons for aliasing are to disambiguate two types that have the same name and to abbreviate a long name. In Listing 5.10, for example, the CountDownTimer alias is declared as a means of referring to the type System.Timers.Timer. Simply adding a using System.Timers directive will not sufficiently enable the code to avoid fully qualifying the Timer type. The reason is that System.Threading also includes a type called Timer; therefore, using just Timer within the code will be ambiguous.

LISTING 5.10: Declaring a Type Alias

```
using System;
using System.Threading;
using CountDownTimer = System.Timers.Timer;
class HelloWorld
{
    static void Main()
    {
        CountDownTimer timer;
        // ...
    }
}
```

Listing 5.10 uses an entirely new name, CountDownTimer, as the alias. It is possible, however, to specify the alias as Timer, as shown in Listing 5.11.

End 6.0

```
LISTING 5.11: Declaring a Type Alias with the Same Name
```

```
using System;
using System.Threading;
// Declare alias Timer to refer to System.Timers.Timer to
// avoid code ambiguity with System.Threading.Timer
using Timer = System.Timers.Timer;
class HelloWorld
{
    static void Main()
    {
        Timer timer;
        // ...
    }
}
```

Because of the alias directive, "Timer" is not an ambiguous reference. Furthermore, to refer to the System. Threading. Timer type, you will have to either qualify the type or define a different alias.

Returns and Parameters on Main()

So far, declaration of an executable's Main() method has been the simplest declaration possible. You have not included any parameters or non-void return type in your Main() method declarations. However, C# supports the ability to retrieve the command-line arguments when executing a program, and it is possible to return a status indicator from the Main() method.

The runtime passes the command-line arguments to Main() using a single string array parameter. All you need to do to retrieve the parameters is to access the array, as demonstrated in Listing 5.12. The purpose of this program is to download a file whose location is given by a URL. The first command-line argument identifies the URL, and the second argument is the filename to which to save the file. The listing begins with a switch statement that evaluates the number of parameters (args.Length) as follows:

- 1. If there are not two parameters, display an error indicating that it is necessary to provide the URL and filename.
- 2. The presence of two arguments indicates the user has provided both the URL of the resource and the download target filename.

```
LISTING 5.12: Passing Command-Line Arguments to Main
```

```
using System;
using System.IO;
using System.Net.Http;
class Program
ł
  static int Main(string[] args)
  ł
      int result:
      switch (args.Length)
      ł
          default:
              // Exactly two arguments must be specified; give an error
              Console.WriteLine(
                  "ERROR: You must specify the "
                  + "URL and the file name");
              Console.WriteLine(
                  "Usage: Downloader.exe <URL> <TargetFileName>");
              result = 1;
              break;
          case 2:
              WebClient webClient = new WebClient();
              webClient.DownloadFile(args[0], args[1]);
              result = 0;
              break:
      }
      return result;
  }
}
```

The results of Listing 5.12 appear in Output 5.4.

ОUТРUТ 5.4

```
>Downloader.exe
ERROR: You must specify the URL to be downloaded
Downloader.exe <URL> <TargetFileName>
```

If you were successful in calculating the target filename, you would use it to save the downloaded file. Otherwise, you would display the help text. The Main() method also returns an int rather than a void. This is optional for a Main() declaration, but if it is used, the program can return a status code to a caller (such as a script or a batch file). By convention, a return other than zero indicates an error. Although all command-line arguments can be passed to Main() via an array of strings, sometimes it is convenient to access the arguments from inside a method other than Main(). The System.Environment .GetCommandLineArgs() method returns the command-line arguments array in the same form that Main(string[] args) passes the arguments into Main().

ADVANCED TOPIC

Disambiguate Multiple Main() Methods

If a program includes two classes with Main() methods, it is possible to specify which one to use as the entry point. In Visual Studio, right-clicking on the project from Solution Explorer and selecting **Properties** provides a user interface on top of the project file. By selecting the **Application** tab on the left, you can edit the Startup Object and select which type's Main() method will start the program. On the command line, you can specify the same value, setting the StartupObject property when running a build. For example:

dotnet build /p:StartupObject=AddisonWesley.Program2

where AddisonWesley.Program2 is the namespace and class that contains the selected Main() method.

BEGINNER TOPIC

Call Stack and Call Site

As code executes, methods call more methods, which in turn call additional methods, and so on. In the simple case of Listing 5.4, Main() calls GetUserInput(), which in turn calls System.Console.ReadLine(), which in turn calls even more methods internally. Every time a new method is invoked, the runtime creates an *activation frame* that contains information about the arguments passed to the new call, the local variables of the new call, and information about where control should resume when the new method returns. The set of calls within calls within calls, and so on, produces a series of activation frames that is termed the **call stack**.³

^{3.} Except for async or iterator methods, which move their activator records onto the heap.

As program complexity increases, the call stack generally gets larger and larger as each method calls another method. As calls complete, however, the call stack shrinks until another method is invoked. The process of removing activation frames from the call stack is termed **stack unwind-ing**. Stack unwinding always occurs in the reverse order of the method calls. When the method completes, execution returns to the **call site**—that is, the location from which the method was invoked.

Advanced Method Parameters

So far this chapter's examples have returned data via the method return value. This section demonstrates how methods can return data via their method parameters and how a method may take a variable number of arguments.

Value Parameters

Arguments to method calls are usually **passed by value**, which means the value of the argument expression is copied into the target parameter. For example, in Listing 5.13, the value of each variable that Main() uses when calling Combine() will be copied into the parameters of the Combine() method. Output 5.5 shows the results of this listing.

```
LISTING 5.13: Passing Variables by Value
```

```
class Program
ł
  static void Main()
  ł
      // ...
      string fullName;
      string driveLetter = "C:";
      string folderPath = "Data";
      string fileName = "index.html";
      fullName = Combine(driveLetter, folderPath, fileName);
      Console.WriteLine(fullName);
     // ...
  }
 static string Combine(
      string driveLetter, string folderPath, string fileName)
  ł
      string path;
```

```
path = string.Format("{1}{0}{2}{0}{3}",
        System.IO.Path.DirectorySeparatorChar,
        driveLetter, folderPath, fileName);
        return path;
    }
}
```

ОUТРUТ 5.5

C:\Data\index.html

Even if the Combine() method assigns null to driveLetter, folderPath, and fileName before returning, the corresponding variables within Main() will maintain their original values because the variables are copied when calling a method. When the call stack unwinds at the end of a call, the copied data is thrown away.

BEGINNER TOPIC

Matching Caller Variables with Parameter Names

In Listing 5.13, the variable names in the caller exactly matched the parameter names in the called method. This matching is provided simply for readability purposes; whether names match is irrelevant to the behavior of the method call. The parameters of the called method and the local variables of the calling method are found in different declaration spaces and have nothing to do with each other.

ADVANCED TOPIC

Reference Types versus Value Types

For the purposes of this section, it is inconsequential whether the parameter passed is a value type or a reference type. Rather, the important issue is whether the called method can write a value into the caller's original variable. Since a copy of the caller variable's value is made, the caller's variable cannot be reassigned. Nevertheless, it is helpful to understand the difference between a variable that contains a value type and a variable that contains a reference type. The value of a reference type variable is, as the name implies, a reference to the location where the data associated with the object is stored. How the runtime chooses to represent the value of a reference type variable is an implementation detail of the runtime; typically it is represented as the address of the memory location in which the object's data is stored, but it need not be.

If a reference type variable is passed by value, the reference itself is copied from the caller to the method parameter. As a result, the target method cannot update the caller variable's value, but it may update the data referred to by the reference.

Alternatively, if the method parameter is a value type, the value itself is copied into the parameter, and changing the parameter in the called method will not affect the original caller's variable.

Reference Parameters (ref)

Consider Listing 5.14, which calls a function to swap two values, and Output 5.6, which shows the results.

LISTING 5.14: Passing Variables by Reference

```
class Program
  static void Main()
  ł
      // ...
      string first = "hello";
      string second = "goodbye";
      Swap(ref first, ref second);
      Console.WriteLine(
          $@"first = ""{ first }"", second = ""{ second }""" );
      // ...
  }
 static void Swap(ref string x, ref string y)
  {
      string temp = x;
      x = y;
      y = temp;
  }
}
```

ОUТРUТ 5.6

first = "goodbye", second = "hello"

The values assigned to first and second are successfully switched. To do this, the variables are **passed by reference**. The obvious difference between the call to Swap() and Listing 5.13's call to Combine() is the inclusion of the keyword ref in front of the parameter's data type. This keyword changes the call such that the variables used as arguments are passed by reference, so the called method can update the original caller's variables with new values.

When the called method specifies a parameter as ref, the caller is required to supply a variable, not a value, as an argument and to place ref in front of the variables passed. In so doing, the caller explicitly recognizes that the target method could reassign the values of the variables associated with any ref parameters it receives. Furthermore, it is necessary to initialize any local variables passed as ref because target methods could read data from ref parameters without first assigning them. In Listing 5.14, for example, temp is assigned the value of first, assuming that the variable passed in first was initialized by the caller. Effectively, a ref parameter is an alias for the variable passed. In other words, it is essentially giving a parameter name to an existing variable, rather than creating a new variable and copying the value of the argument into it.

Begin 7.0

Output Parameters (out)

As mentioned earlier, a variable used as a ref parameter must be assigned before it is passed to the called method, because the called method might read from the variable. The "swap" example given previously must read and write from both variables passed to it. However, it is often the case that a method that takes a reference to a variable intends to write to the variable but not to read from it. In such cases, clearly it could be safe to pass an uninitialized local variable by reference.

To achieve this, code needs to decorate parameter types with the keyword out. This is demonstrated in the TryGetPhoneButton() method in Listing 5.15, which returns the phone button corresponding to a character.

LISTING 5.15: Passing Variables Out Only

```
class ConvertToPhoneNumber
{
  static int Main(string[] args)
  {
    if(args.Length == 0)
```

```
{
          Console.WriteLine(
              "ConvertToPhoneNumber.exe <phrase>");
          Console.WriteLine(
              "' ' indicates no standard phone button"):
          return 1;
      }
      foreach(string word in args)
      ł
          foreach(char character in word)
          ł
              if(TryGetPhoneButton(character, out char button))
              {
                  Console.Write(button);
              }
              else
              ł
                  Console.Write(' ');
              }
          }
      }
      Console.WriteLine();
      return 0;
 }
 static bool TryGetPhoneButton(char character, out char button)
 {
      bool success = true;
      switch( char.ToLower(character) )
      ł
          case '1':
              button = '1';
              break;
          case '2': case 'a': case 'b': case 'c':
              button = '2';
              break;
          // ...
          case '-':
              button = '-';
              break;
          default:
                // Set the button to indicate an invalid value
                button = '_';
              success = false;
              break;
      }
     return success;
 }
}
```

Output 5.7 shows the results of Listing 5.15.

О**U**ТР**U**Т 5.7

>ConvertToPhoneNumber.exe CSharpIsGood
274277474663

7.0

In this example, the TryGetPhoneButton() method returns true if it can successfully determine the character's corresponding phone button. The function also returns the corresponding button by using the button parameter, which is decorated with out.

An out parameter is functionally identical to a ref parameter; the only difference is which requirements the language enforces regarding how the aliased variable is read from and written to. Whenever a parameter is marked with out, the compiler checks that the parameter is set for all code paths within the method that return normally (i.e., the code paths that do not throw an exception). If, for example, the code does not assign button a value in some code path, the compiler will issue an error indicating that the code didn't initialize button. Listing 5.15 assigns button to the underscore character because even though it cannot determine the correct phone button, it is still necessary to assign a value.

A common coding error when working with out parameters is to forget to declare the out variable before you use it. Starting with C#7.0, it is possible to declare the out variable inline when invoking the function. Listing 5.15 uses this feature with the statement TryGetPhoneButton(character, out char button) without ever declaring the button variable beforehand. Prior to C#7.0, it would be necessary to first declare the button variable and then invoke the function with TryGetPhoneButton(character, out button).

Another C# 7.0 feature is the ability to discard an out parameter entirely. If, for example, you simply wanted to know whether a character was a valid phone button but not actually return the numeric value, you could discard the button parameter using an underscore: TryGetPhoneButton(character, out _).

Prior to C# 7.0's tuple syntax, a developer of a method might declare one or more out parameters to get around the restriction that a method may have only one return type; a method that needs to return two values can do so by returning one value normally, as the return value of the method, and a second value by writing it into an aliased variable passed as an out parameter. Although this pattern is both common and legal, there are usually better ways to achieve that aim. For example, if you are considering returning two or more values from a method and C# 7.0 is available, it is likely preferable to use C# 7.0 tuple syntax. Prior to that, consider writing two methods, one for each value, or still using the System.ValueTuple type but without C# 7.0 syntax.

NOTE

Each and every normal code path must result in the assignment of all out parameters.

Read-Only Pass by Reference (in)

In C# 7.2, support was added for passing a value type by reference that was read only. Rather than passing the value type to a function so that it could be changed, read-only pass by reference was added: It allows the value type to be passed by reference so that not only copy of the value type occurs but, in addition, the invoked method cannot change the value type. In other words, the purpose of the feature is to reduce the memory copied when passing a value while still identifying it as read only, thus improving the performance. This syntax is to add an in modifier to the parameter. For example:

```
int Method(in int number) { ... }
```

With the in modifier, any attempts to reassign number (number++, for example) will result in a compile error indicating that number is read only.

Return by Reference

Another C# 7.0 addition is support for returning a reference to a variable. Consider, for example, a function that returns the first pixel in an image that is associated with red-eye, as shown in Listing 5.16.

```
LISTING 5.16: ref Return and ref Local Declaration
```

```
// Returning a reference
public static ref byte FindFirstRedEyePixel(byte[] image)
```

Begin 7.2

End 7.2

7.0

```
ł
  // Do fancy image detection perhaps with machine learning
  for (int counter = 0; counter < image.Length; counter++)</pre>
  ł
    if(image[counter] == (byte)ConsoleColor.Red)
      return ref image[counter];
    }
  }
  throw new InvalidOperationException("No pixels are red.");
}
public static void Main()
 byte[] image = new byte[254];
  // Load image
  int index = new Random().Next(0, image.Length - 1);
  image[index] =
      (byte)ConsoleColor.Red;
 System.Console.WriteLine(
      $"image[{index}]={(ConsoleColor)image[index]}");
  // ...
 // Obtain a reference to the first red pixel
 ref byte redPixel = ref FindFirstRedEyePixel(image);
  // Update it to be Black
  redPixel = (byte)ConsoleColor.Black;
 System.Console.WriteLine(
      $"image[{index}]={(ConsoleColor)image[redPixel]}");
}
```

By returning a reference to the variable, the caller is then able to update the pixel to a different color, as shown in the highlighted lines of Listing 5.16. Checking for the update via the array shows that the value is now black.

There are two important restrictions on return by reference, both due to object lifetime: (1) Object references shouldn't be garbage collected while they're still referenced, and (2) they shouldn't consume memory when they no longer have any references. To enforce these restrictions, you can only return the following from a reference-returning function:

- · References to fields or array elements
- Other reference-returning properties or functions
- References that were passed in as parameters to the by-referencereturning function

For example, FindFirstRedEyePixel() returns a reference to an item in the image array, which was a parameter to the function. Similarly, if the image was stored as a field within the class, you could return the field by reference:

```
byte[] _Image;
public ref byte[] Image { get { return ref _Image; } }
```

In addition, ref locals are initialized to refer to a particular variable and can't be modified to refer to a different variable.

There are several return-by-reference characteristics of which to be cognizant:

- If you're returning a reference, you obviously must return it. This means, therefore, that in the example in Listing 5.16, even if no red-eye pixel exists, you still need to return a reference byte. The only work-around would be to throw an exception. In contrast, the by-reference parameter approach allows you to leave the parameter unchanged and return a bool indicating success. In many cases, this might be preferable.
- When declaring a reference local variable, initialization is required. This involves assigning it a ref return from a function or a reference to a variable:

```
ref string text; // Error
```

• Although it's possible in C# 7.0 to declare a reference local variable, declaring a field of type ref isn't allowed:

class Thing { ref string _Text; /* Error */ }

 You can't declare a by-reference type for an auto-implemented property:

```
class Thing { ref string Text { get;set; } /* Error */ }
```

• Properties that return a reference are allowed:

```
class Thing { string _Text = "Inigo Montoya";
ref string Text { get { return ref _Text; } } }
```

• A reference local variable can't be initialized with a value (such as null or a constant). It must be assigned from a by-reference-returning member or a local variable, field, or array element:

```
ref int number = 42; // ERROR
```

Parameter Arrays (params)

In the examples so far, the number of arguments that must be passed has been fixed by the number of parameters declared in the target method declaration. However, sometimes it is convenient if the number of arguments may vary. Consider the Combine() method from Listing 5.13. In that method, you passed the drive letter, folder path, and filename. What if the path had more than one folder, and the caller wanted the method to join additional folders to form the full path? Perhaps the best option would be to pass an array of strings for the folders. However, this would make the calling code a little more complex, because it would be necessary to construct an array to pass as an argument.

To make it easier on the callers of such a method, C# provides a keyword that enables the number of arguments to vary in the calling code instead of being set by the target method. Before we discuss the method declaration, observe the calling code declared within Main(), as shown in Listing 5.17.

LISTING 5.17: Passing a Variable Parameter List

```
using System;
using System.IO;
class PathEx
  static void Main()
  ł
      string fullName;
      // ...
      // Call Combine() with four arguments
      fullName = Combine(
          Directory.GetCurrentDirectory(),
          "bin", "config", "index.html");
      Console.WriteLine(fullName);
      // ...
      // Call Combine() with only three arguments
      fullName = Combine(
          Environment.SystemDirectory,
          "Temp", "index.html");
      Console.WriteLine(fullName);
```

// ...

```
// Call Combine() with an array
      fullName = Combine(
          new string[] {
              "C:\\", "Data",
              "HomeDir", "index.html"} );
      Console.WriteLine(fullName);
      // ...
 }
 static string Combine(params string[] paths)
  ł
      string result = string.Empty;
      foreach (string path in paths)
          result = Path.Combine(result, path);
      return result;
 }
}
```

Output 5.8 shows the results of Listing 5.17.

О**U**ТР**U**Т 5.8

```
C:\Data\mark\bin\config\index.html
C:\WINDOWS\system32\Temp\index.html
C:\Data\HomeDir\index.html
```

In the first call to Combine(), four arguments are specified. The second call contains only three arguments. In the final call, a single argument is passed using an array. In other words, the Combine() method takes a variable number of arguments—presented either as any number of string arguments separated by commas or as a single array of strings. The former syntax is called the *expanded* form of the method call, and the latter form is called the *normal* form.

To allow invocation using either form, the Combine() method does the following:

- 1. Places params immediately before the last parameter in the method declaration
- 2. Declares the last parameter as an array

With a **parameter array** declaration, it is possible to access each corresponding argument as a member of the params array. In the Combine()

method implementation, you iterate over the elements of the paths array and call System.IO.Path.Combine(). This method automatically combines the parts of the path, appropriately using the platform-specific directory-separator character. Note that PathEx.Combine() is identical to Path.Combine(), except that PathEx.Combine() handles a variable number of parameters rather than simply two.

There are a few notable characteristics of the parameter array:

- The parameter array is not necessarily the only parameter on a method.
- The parameter array must be the last parameter in the method declaration. Since only the last parameter may be a parameter array, a method cannot have more than one parameter array.
- The caller can specify zero arguments that correspond to the parameter array parameter, which will result in an array of zero items being passed as the parameter array.
- Parameter arrays are type-safe: The arguments given must be compatible with the element type of the parameter array.
- The caller can use an explicit array rather than a comma-separated list of arguments. The resulting CIL code is identical.
- If the target method implementation requires a minimum number of parameters, those parameters should appear explicitly within the method declaration, forcing a compile error instead of relying on runtime error handling if required parameters are missing. For example, if you have a method that requires one or more integer arguments, declare the method as int Max(int first, params int[] operands) rather than as int Max(params int[] operands) so that at least one value is passed to Max().

Using a parameter array, you can pass a variable number of arguments of the same type into a method. The section "Method Overloading," which appears later in this chapter, discusses a means of supporting a variable number of arguments that are not necessarily of the same type.

Guidelines

DO use parameter arrays when a method can handle any number—including zero—of additional arguments.

By the way, a path Combine() function is a contrived example since, in fact, System.IO.Path.Combine() is an existing function that is overloaded to support parameter arrays.

Recursion

Calling a method **recursively** or implementing the method using **recursion** refers to use of a method that calls itself. Recursion is sometimes the simplest way to implement a particular algorithm. Listing 5.18 counts the lines of all the C# source files (*.cs) in a directory and its subdirectory.

LISTING 5.18: Counting the Lines within *.cs Files, Given a Directory

```
#nullable enable
using System.IO;
public static class LineCounter
ł
  // Use the first argument as the directory
 // to search, or default to the current directory
 public static void Main(string[] args)
  ł
      int totalLineCount = 0;
      string directory;
      if (args.Length > 0)
      ł
          directory = args[0];
      }
      else
      ł
          directory = Directory.GetCurrentDirectory();
      }
      totalLineCount = DirectoryCountLines(directory);
      System.Console.WriteLine(totalLineCount);
    }
  static int DirectoryCountLines(string directory)
  ł
      int lineCount = 0;
      foreach (string file in
          Directory.GetFiles(directory, "*.cs"))
      ł
            lineCount += CountLines(file);
        }
      foreach (string subdirectory in
          Directory.GetDirectories(directory))
      {
          lineCount += DirectoryCountLines(subdirectory);
      }
```

```
return lineCount;
  }
 private static int CountLines(string file)
  ł
      string? line;
      int lineCount = 0;
      FileStream stream =
          new FileStream(file, FileMode.Open);4
      StreamReader reader = new StreamReader(stream);
      line = reader.ReadLine();
       while(line is object)
       ł
           if (line.Trim() != "")
           ł
               lineCount++;
           }
           line = reader.ReadLine();
       }
      reader.Close(); // Automatically closes the stream
      return lineCount;
  }
}
```

Output 5.9 shows the results of Listing 5.18.

Оитрит 5.9

104

The program begins by passing the first command-line argument to DirectoryCountLines() or by using the current directory if no argument is provided. This method first iterates through all the files in the current directory and totals the source code lines for each file. After processing each file in the directory, the code processes each subdirectory by passing the subdirectory back into the DirectoryCountLines() method, rerunning the method using the subdirectory until no more directories remain to process.

Readers unfamiliar with recursion may find it confusing at first. Regardless, it is often the simplest pattern to code, especially with hierarchical type data such as the filesystem. However, although it may be the

^{4.} This code could be improved with a using statement—a construct that I have avoided because it has not yet been introduced.

most readable approach, it is generally not the fastest implementation. If performance becomes an issue, developers should seek an alternative solution to a recursive implementation. The choice generally hinges on balancing readability with performance.

BEGINNER TOPIC

Infinite Recursion Error

A common programming error in recursive method implementations appears in the form of a stack overflow during program execution. This usually happens because of **infinite recursion**, in which the method continually calls back on itself, never reaching a point that triggers the end of the recursion. It is a good practice for programmers to review any method that uses recursion and to verify that the recursion calls are finite.

A common pattern for recursion using pseudocode is as follows:

```
M(x)
{
    if x is trivial
        return the result
    else
        a. Do some work to make the problem smaller
        b. Recursively call M to solve the smaller problem
        c. Compute the result based on a and b
        return the result
}
```

Things go wrong when this pattern is not followed. For example, if you don't make the problem smaller or if you don't handle all possible "smallest" cases, the recursion never terminates.

Method Overloading

Listing 5.18 called DirectoryCountLines(), which counted the lines of *.cs files. However, if you want to count code in *.h/*.cpp files or in *.vb files, DirectoryCountLines() will not work. Instead, you need a method that takes the file extension but still keeps the existing method definition so that it handles *.cs files by default.

All methods within a class must have a unique signature, and C# defines uniqueness by variation in the method name, parameter data types, or number of parameters. This does not include method return data types; defining two methods that differ only in their return data types will cause a compile error. This is true even if the return type is two different tuples. **Method overloading** occurs when a class has two or more methods with the same name and the parameter count and/or data types vary between the overloaded methods.

NOTE

A method is considered unique as long as there is variation in the method name, parameter data types, or number of parameters.

Method overloading is a type of **operational polymorphism**. Polymorphism occurs when the same logical operation takes on many ("poly") forms ("morphs") because the data varies. For example, calling WriteLine() and passing a format string along with some parameters is implemented differently than calling WriteLine() and specifying an integer. However, logically, to the caller, the method takes care of writing the data, and it is somewhat irrelevant how the internal implementation occurs. Listing 5.19 provides an example, and Output 5.10 shows the results.

LISTING 5.19: Counting the Lines within *.cs Files Using Overloading

```
#nullable enable
using System.IO;
public static class LineCounter
 public static void Main(string[] args)
  ł
      int totalLineCount;
      if (args.Length > 1)
      ł
          totalLineCount =
              DirectoryCountLines(args[0], args[1]);
      }
      if (args.Length > 0)
      ł
          totalLineCount = DirectoryCountLines(args[0]);
      }
      else
      ł
          totalLineCount = DirectoryCountLines();
      }
```

```
System.Console.WriteLine(totalLineCount);
}
static int DirectoryCountLines()
ł
    return DirectoryCountLines(
        Directory.GetCurrentDirectory());
}
static int DirectoryCountLines(string directory)
ł
    return DirectoryCountLines(directory, "*.cs");
}
static int DirectoryCountLines(
    string directory, string extension)
ł
    int lineCount = 0;
    foreach (string file in
        Directory.GetFiles(directory, extension))
    {
        lineCount += CountLines(file);
    }
    foreach (string subdirectory in
        Directory.GetDirectories(directory))
    {
        lineCount += DirectoryCountLines(subdirectory);
    }
    return lineCount;
}
private static int CountLines(string file)
ł
    int lineCount = 0;
    string? line;
    FileStream stream =
        new FileStream(file, FileMode.Open);<sup>5</sup>
    StreamReader reader = new StreamReader(stream);
    line = reader.ReadLine();
    while(line is object)
    ł
        if (line.Trim() != "")
        ł
            lineCount++;
        line = reader.ReadLine();
    }
```

^{5.} This code could be improved with a using statement—a construct that we have avoided because it has not yet been introduced.

```
reader.Close(); // Automatically closes the stream
return lineCount;
}
```

ОUТРUТ 5.10

```
>LineCounter.exe .\ *.cs
28
```

The effect of method overloading is to provide optional ways to call the method. As demonstrated inside Main(), you can call the DirectoryCountLines() method with or without passing the directory to search and the file extension.

Notice that the parameterless implementation of DirectoryCountLines() was changed to call the single-parameter version, int DirectoryCountLines (string directory). This is a common pattern when implementing overloaded methods. The idea is that developers implement only the core logic in one method, and all the other overloaded methods will call that single method. If the core implementation changes, it needs to be modified in only one location rather than within each implementation. This pattern is especially prevalent when using method overloading to enable optional parameters that do not have values determined at compile time, so they cannot be specified using optional parameters.

NOTE

Placing the core functionality into a single method that all other overloading methods invoke means that you can make changes in implementation in just the core method, which the other methods will automatically take advantage of.

Optional Parameters

The C# language designers also added support for **optional parameters**.⁶ By allowing the association of a parameter with a constant value as part of

Begin 4.0

^{6.} Introduced in C# 4.0.

4.0

the method declaration, it is possible to call a method without passing an argument for every parameter of the method (see Listing 5.20).

LISTING 5.20: Methods with Optional Parameters

```
#nullable enable
using System.IO;
public static class LineCounter
ł
 public static void Main(string[] args)
  ł
      int totalLineCount;
      if (args.Length > 1)
      ł
          totalLineCount =
              DirectoryCountLines(args[0], args[1]);
      ł
      if (args.Length > 0)
      ł
          totalLineCount = DirectoryCountLines(args[0]);
      }
      else
      {
          totalLineCount = DirectoryCountLines();
      ļ
      System.Console.WriteLine(totalLineCount);
  }
 static int DirectoryCountLines()
  {
      // ...
  }
1*
  static int DirectoryCountLines(string directory)
  { ... }
*/
  static int DirectoryCountLines(
      string directory, string extension = "*.cs")
  ł
      int lineCount = 0;
      foreach (string file in
          Directory.GetFiles(directory, extension))
      ł
          lineCount += CountLines(file);
      }
```

```
foreach (string subdirectory in
	Directory.GetDirectories(directory))
{
	LineCount += DirectoryCountLines(subdirectory);
}
	return lineCount;
}
private static int CountLines(string file)
{
	// ...
}
}
```

In Listing 5.20, the DirectoryCountLines() method declaration with a single parameter has been removed (commented out), but the call from Main() (specifying one parameter) remains. When no extension parameter is specified in the call, the value assigned to extension within the declaration (*.cs in this case) is used. This allows the calling code to not specify a value if desired, and it eliminates the additional overload that would otherwise be required. Note that optional parameters must appear after all required parameters (those that don't have default values). Also, the fact that the default value needs to be a constant, compile-time-resolved value is fairly restrictive. You cannot, for example, declare a method like

```
DirectoryCountLines(
   string directory = Environment.CurrentDirectory,
   string extension = "*.cs")
```

4.0

because Environment.CurrentDirectory is not a constant. In contrast, because "*.cs" is a constant, C# does allow it for the default value of an optional parameter.

Guidelines

DO provide good defaults for all parameters where possible.

DO provide simple method overloads that have a small number of required parameters.

CONSIDER organizing overloads from the simplest to the most complex.

A second method call feature is the use of **named arguments**.⁷ With named arguments, it is possible for the caller to explicitly identify the name of the parameter to be assigned a value, rather than relying solely on parameter and argument order to correlate them (see Listing 5.21).

```
LISTING 5.21: Specifying Parameters by Name
```

```
#nullable enable
using System.IO;
class Program
  static void Main()
  ł
      DisplayGreeting(
          firstName: "Inigo", lastName: "Montoya");
  }
  public static void DisplayGreeting(
      string firstName,
      string? middleName = null,
      string? lastName = null
  )
  ł
      // ...
  }
}
```

In Listing 5.21, the call to DisplayGreeting() from within Main() assigns a value to a parameter by name. Of the two optional parameters (middleName and lastName), only lastName is given as an argument. For cases where a method has lots of parameters and many of them are optional (a common occurrence when accessing Microsoft COM libraries), using the named argument syntax is certainly a convenience. However, along with the convenience comes an impact on the flexibility of the method interface. In the past, parameter names could be changed without causing C# code that invokes the method to no longer compile. With the addition of named parameters, the parameter name becomes part of the interface because changing the name would cause code that uses the named parameter to no longer compile.

4.0

^{7.} Introduced in C# 4.0.

Guidelines

DO treat parameter names as part of the API, and avoid changing the names if version compatibility between APIs is important.

For many experienced C# developers, this is a surprising restriction. However, the restriction has been imposed as part of the Common Language Specification ever since .NET 1.0. Moreover, Visual Basic has always supported calling methods with named arguments. Therefore, library developers should already be following the practice of not changing parameter names to successfully interoperate with other .NET languages from version to version. In essence, named arguments now impose the same restriction on changing parameter names that many other .NET languages already require.

Given the combination of method overloading, optional parameters, and named parameters, resolving which method to call becomes less obvious. A call is **applicable** (compatible) with a method if all parameters have exactly one corresponding argument (either by name or by position) that is type-compatible, unless the parameter is optional (or is a parameter array). Although this restricts the possible number of methods that will be called, it doesn't identify a unique method. To further distinguish which specific method will be called, the compiler uses only explicitly identified parameters in the caller, ignoring all optional parameters that were not specified at the caller. Therefore, if two methods are applicable because one of them has an optional parameter, the compiler will resolve to the method with out the optional parameter.

End 4.0

ADVANCED TOPIC

Method Resolution

When the compiler must choose which of several applicable methods is the best one for a particular call, the one with the *most specific* parameter types is chosen. Assuming there are two applicable methods, each requiring an implicit conversion from an argument to a parameter type, the method whose parameter type is the more derived type will be used.

For example, a method that takes a double parameter will be chosen over a method that takes an object parameter if the caller passes an argument of type int. This is because double is more specific than object. There are objects that are not doubles, but there are no doubles that are not objects, so double must be more specific.

If more than one method is applicable and no unique best method can be determined, the compiler will issue an error indicating that the call is ambiguous.

For example, given the following methods

```
static void Method(object thing){}
static void Method(double thing){}
static void Method(long thing){}
static void Method(int thing){}
```

a call of the form Method(42) will resolve as Method(int thing) because that is an exact match from the argument type to the parameter type. Were that method to be removed, overload resolution would choose the long version, because long is more specific than either double or object.

The C# specification includes additional rules governing implicit conversion between byte, ushort, uint, ulong, and the other numeric types. In general, though, it is better to use a cast to make the intended target method more recognizable.

Basic Error Handling with Exceptions

This section examines how to handle error reporting via a mechanism known as **exception handling**. With exception handling, a method is able to pass information about an error to a calling method without using a return value or explicitly providing any parameters to do so. Listing 5.22 contains a slight modification to Listing 1.16—the HeyYou program from Chapter 1. Instead of requesting the last name of the user, it prompts for the user's age.

LISTING 5.22: Converting a string to an int

```
using System;
class ExceptionHandling
{
    static void Main()
    {
        string firstName;
        string ageText;
```

Output 5.11 shows the results of Listing 5.22.

ОUТРUТ 5.11

```
Hey you!
Enter your first name: Inigo
Enter your age: 42
Hi Inigo! You are 504 months old.
```

The return value from System.Console.ReadLine() is stored in a variable called ageText and is then passed to a method with the int data type, called Parse(). This method is responsible for taking a string value that represents a number and converting it to an int type.

BEGINNER TOPIC

42 as a String versus 42 as an Integer

C# requires that every non-null value have a well-defined type associated with it. Therefore, not only the data value but also the type associated with the data is important. A string value of 42, therefore, is distinctly different from an integer value of 42. The string is composed of the two characters 4 and 2, whereas the int is the number 42.

Given the converted string, the final System.Console.WriteLine() statement will print the age in months by multiplying the age value by 12.

But what happens if the user does not enter a valid integer string? For example, what happens if the user enters "forty-two"? The Parse() method cannot handle such a conversion. It expects the user to enter a string that contains only digits. If the Parse() method is sent an invalid value, it needs some way to report this fact back to the caller.

Trapping Errors

To indicate to the calling method that the parameter is invalid, int.Parse() will **throw an exception**. Throwing an exception halts further execution in the current control flow and jumps into the first code block within the call stack that handles the exception.

Since you have not yet provided any such handling, the program reports the exception to the user as an **unhandled exception**. Assuming there is no registered debugger on the system, the error will appear on the console with a message such as that shown in Output 5.12.

ОUТРUТ 5.12

Obviously, such an error is not particularly helpful. To fix this, it is necessary to provide a mechanism that handles the error, perhaps reporting a more meaningful error message back to the user.

This process is known as **catching an exception**. The syntax is demonstrated in Listing 5.23, and the output appears in Output 5.13.

LISTING 5.23: Catching an Exception

```
using System;
class ExceptionHandling
{
    static int Main()
    {
        string firstName;
        string ageText;
```

```
int age;
    int result = 0;
    Console.Write("Enter your first name: ");
    firstName = Console.ReadLine();
    Console.Write("Enter your age: ");
    ageText = Console.ReadLine();
    try
    ł
        age = int.Parse(ageText);
        Console.WriteLine(
            $"Hi { firstName }! You are { age*12 } months old.");
    }
    catch (FormatException )
    ł
        Console.WriteLine(
            $"The age entered, { ageText }, is not valid.");
        result = 1;
    }
    catch(Exception exception)
    ł
        Console.WriteLine(
            $"Unexpected error: { exception.Message }");
        result = 1;
    }
    finally
    {
       Console.WriteLine($"Goodbye { firstName }");
    }
    return result;
}
```

ОUТРUТ 5.13

}

```
Enter your first name: Inigo
Enter your age: forty-two
The age entered, forty-two, is not valid.
Goodbye Inigo
```

To begin, surround the code that could potentially throw an exception (age = int.Parse()) with a **try block**. This block begins with the try keyword. It indicates to the compiler that the developer is aware of the possibility that the code within the block might throw an exception, and if it does, one of the **catch blocks** will attempt to handle the exception.

One or more catch blocks (or the finally block) must appear immediately following a try block. The catch block header (see Advanced Topic: General Catch later in this chapter) optionally allows you to specify the data type of the exception. As long as the data type matches the exception type, the catch block will execute. If, however, there is no appropriate catch block, the exception will fall through and go unhandled as though there were no exception handling. The resultant control flow appears in Figure 5.1.

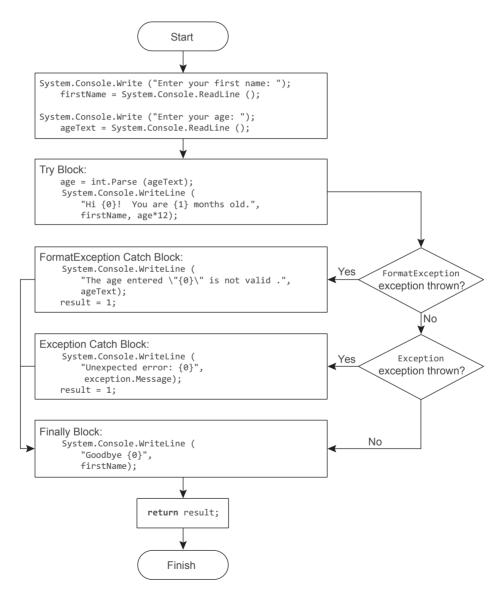


FIGURE 5.1: Exception-handling control flow

For example, assume the user enters "forty-two" for the age in the previous example. In this case, int.Parse() will throw an exception of type System.FormatException, and control will jump to the set of catch blocks. (System.FormatException indicates that the string was not of the correct format to be parsed appropriately.) Since the first catch block matches the type of exception that int.Parse() threw, the code inside this block will execute. If a statement within the try block threw a different exception, the second catch block would execute because all exceptions are of type System.Exception.

If there were no System.FormatException catch block, the System .Exception catch block would execute even though int.Parse throws a System.FormatException. This is because a System.FormatException is also of type System.Exception. (System.FormatException is a more specific implementation of the generic exception, System.Exception.)

The order in which you handle exceptions is significant. Catch blocks must appear from most specific to least specific. The System.Exception data type is least specific, so it appears last. System.FormatException appears first because it is the most specific exception that Listing 5.23 handles.

Regardless of whether control leaves the try block normally or because the code in the try block throws an exception, the **finally block** of code will execute after control leaves the try-protected region. The purpose of the finally block is to provide a location to place code that will execute regardless of how the try/catch blocks exit—with or without an exception. Finally blocks are useful for cleaning up resources, regardless of whether an exception is thrown. In fact, it is possible to have a try block with a finally block and no catch block. The finally block executes regardless of whether the try block throws an exception or whether a catch block is even written to handle the exception. Listing 5.24 demonstrates the try/finally block, and Output 5.14 shows the results.

LISTING 5.24: Finally Block without a Catch Block

```
using System;
class ExceptionHandling
{
   static int Main()
   {
      string firstName;
      string ageText;
```

```
int age:
      int result = 0;
      Console.Write("Enter your first name: ");
      firstName = Console.ReadLine();
      Console.Write("Enter your age: ");
      ageText = Console.ReadLine();
      try
      ł
          age = int.Parse(ageText);
          Console.WriteLine(
              $"Hi { firstName }! You are { age*12 } months old.");
      }
      finally
      ł
          Console.WriteLine($"Goodbye { firstName }");
      }
      return result;
 }
}
```

ОUТРUТ 5.14

```
Enter your first name: Inigo
Enter your age: forty-two
Unhandled Exception: System.FormatException: Input string was not in a
Correct format.
    at System.Number.StringToNumber(String str, NumberStyles options,
    NumberBuffer& number, NumberFormatInfo info, Boolean parseDecimal)
    at System.Number.ParseInt32(String s, NumberStyles style,
    NumberFormatInfo info)
    at ExceptionHandling.Main()
    Goodbye Inigo
```

The attentive reader will have noticed something interesting here: The runtime first reported the unhandled exception and then ran the finally block. What explains this unusual behavior?

First, the behavior is legal because when an exception is unhandled, the behavior of the runtime is implementation defined—any behavior is legal! The runtime chooses this particular behavior because it knows before it chooses to run the finally block that the exception will be unhandled; the runtime has already examined all of the activation frames on the call stack and determined that none of them is associated with a catch block that matches the thrown exception.

246 Chapter 5: Methods and Parameters

As soon as the runtime determines that the exception will be unhandled, it checks whether a debugger is installed on the machine, because you might be the software developer who is analyzing this failure. If a debugger is present, it offers the user the chance to attach the debugger to the process *before* the finally block runs. If there is no debugger installed or if the user declines to debug the problem, the default behavior is to print the unhandled exception to the console and then see if there are any finally blocks that could run. Due to the "implementation-defined" nature of the situation, the runtime is not required to run finally blocks in this situation; an implementation may choose to do so or not.

Guidelines

AVOID explicitly throwing exceptions from finally blocks. (Implicitly thrown exceptions resulting from method calls are acceptable.)
DO favor try/finally and avoid using try/catch for cleanup code.
DO throw exceptions that describe which exceptional circumstance occurred and, if possible, how to prevent it.

ADVANCED TOPIC

Exception Class Inheritance

All objects thrown as exceptions derive from System.Exception.⁸ (Objects thrown from other languages that do not derive from System.Exception are automatically "wrapped" by an object that does.) Therefore, they can be handled by the catch(System.Exception exception) block. It is preferable, however, to include a catch block that is specific to the most derived type (e.g., System.FormatException), because then it is possible to get the most information about an exception and handle it less generically. In so doing, the catch statement that uses the most derived type is able to handle the exception type specifically, accessing data related to the exception thrown and avoiding conditional logic to determine what type of exception occurred.

^{8.} Starting in C# 2.0.

This is why C# enforces the rule that catch blocks appear from most derived to least derived. For example, a catch statement that catches System.Exception cannot appear before a statement that catches System.FormatException because System.FormatException derives from System.Exception.

A method could throw many exception types. Table 5.2 lists some of the more common ones within the framework.

Exception Type	Description
System.Exception	The "base" exception from which all other exceptions derive.
System.ArgumentException	Indicates that one of the arguments passed into the method is invalid.
System.ArgumentNullException	Indicates that a particular argument is null and that this is not a valid value for that parameter.
System.ApplicationException	To be avoided. The original idea was that you might want to have one kind of handling for system exceptions and another for application exceptions, which, although plausible, doesn't actually work well in the real world.
System.FormatException	Indicates that the string format is not valid for conversion.
System.IndexOutOfRangeException	Indicates that an attempt was made to access an array or other collection element that does not exist.
System.InvalidCastException	Indicates that an attempt to convert from one data type to another was not a valid conversion.
System.InvalidOperationException	Indicates that an unexpected scenario has occurred such that the applica- tion is no longer in a valid state of operation.

 TABLE 5.2: Common Exception Types

continues

Exception Type	Description
System.NotImplementedException	Indicates that although the method signature exists, it has not been fully implemented.
System.NullReferenceException	Thrown when code tries to find the object referred to by a reference that is null.
System.ArithmeticException	Indicates an invalid math operation, not including divide by zero.
System.ArrayTypeMismatchException	Occurs when attempting to store an element of the wrong type into an array.
System.StackOverflowException	Indicates an unexpectedly deep recursion.

TABLE 5.2: Common Exception Types (continued)

ADVANCED TOPIC

General Catch

It is possible to specify a catch block that takes no parameters, as shown in Listing 5.25.

```
LISTING 5.25: General Catch Blocks
```

```
// A previous catch clause already catches all exceptions
#pragma warning disable CS1058
. . .
try
{
    age = int.Parse(ageText);
    System.Console.WriteLine(
        $"Hi { firstName }! You are { age*12 } months old.");
}
catch (System.FormatException exception)
ł
    System.Console.WriteLine(
       $"The age entered ,{ ageText }, is not valid.");
    result = 1;
}
catch(System.Exception exception)
ł
```

```
System.Console.WriteLine(
    $"Unexpected error: { exception.Message }");
    result = 1;
}
catch
{
    System.Console.WriteLine("Unexpected error!");
    result = 1;
}
finally
{
    System.Console.WriteLine($"Goodbye { firstName }");
}
....
```

A catch block with no data type, called a **general catch block**, is equivalent to specifying a catch block that takes an object data type for instance, catch(object exception){...}. For this reason, a warning is triggered stating that the catch block already exists; hence the #pragma warning disable directive.

Because all classes ultimately derive from object, a catch block with no data type must appear last.

General catch blocks are rarely used because there is no way to capture any information about the exception. In addition, C# doesn't support the ability to throw an exception of type object. (Only libraries written in languages such as C++ allow exceptions of any type.)

Guidelines

AVOID general catch blocks and replace them with a catch of System.Exception.

AVOID catching exceptions for which the appropriate action is unknown. It is better to let an exception go unhandled than to handle it incorrectly.

AVOID catching and logging an exception before rethrowing it. Instead, allow the exception to escape until it can be handled appropriately.

Reporting Errors Using a throw Statement

C# allows developers to throw exceptions from their code, as demonstrated in Listing 5.26 and Output 5.15.

```
LISTING 5.26: Throwing an Exception
```

```
// A previous catch clause already catches all exceptions
using System;
public class ThrowingExceptions
ł
 public static void Main()
  ł
      try
      ł
          Console.WriteLine("Begin executing");
          Console.WriteLine("Throw exception");
               throw new Exception("Arbitrary exception");
          Console.WriteLine("End executing");
      }
      catch(FormatException exception)
         Console.WriteLine(
            "A FormateException was thrown");
      }
      catch(Exception exception)
      ł
        Console.WriteLine(
             $"Unexpected error: { exception.Message }");
      }
      catch
      ł
           Console.WriteLine("Unexpected error!");
      }
      Console.WriteLine(
          "Shutting down...");
  }
}
```

ОUТРUТ 5.15

```
Begin executing
Throw exception...
Unexpected error: Arbitrary exception
Shutting down...
```

As the arrows in Listing 5.26 depict, throwing an exception causes execution to jump from where the exception is thrown into the first catch block within the stack that is compatible with the thrown exception type.⁹ In this case, the second catch block handles the exception and writes out

^{9.} Technically it could be caught by a compatible catch filter as well.

an error message. In Listing 5.26, there is no finally block, so execution falls through to the System.Console.WriteLine() statement following the try/catch block.

To throw an exception, it is necessary to have an instance of an exception. Listing 5.26 creates an instance using the keyword new followed by the type of the exception. Most exception types allow a message to be generated as part of throwing the exception, so that when the exception occurs, the message can be retrieved.

Sometimes a catch block will trap an exception but be unable to handle it appropriately or fully. In these circumstances, a catch block can rethrow the exception using the throw statement without specifying any exception, as shown in Listing 5.27.

LISTING 5.27: Rethrowing an Exception

```
...
catch(Exception exception)
{
    Console.WriteLine(
        $@"Rethrowing unexpected error: {
            exception.Message }");
    throw;
}
...
```

In Listing 5.27, the throw statement is "empty" rather than specifying that the exception referred to by the exception variable is to be thrown. This illustrates a subtle difference: throw; preserves the *call stack* information in the exception, whereas throw exception; replaces that information with the current call stack information. For debugging purposes, it is usually better to know the original call stack.

Guidelines

DO prefer using an empty throw when catching and rethrowing an exception, so as to preserve the call stack.

DO report execution failures by throwing exceptions rather than returning error codes.

DO NOT have public members that return exceptions as return values or an out parameter. Throw exceptions to indicate errors; do not use them as return values to indicate errors.

252 Chapter 5: Methods and Parameters

Avoid Using Exception Handling to Deal with Expected Situations

Developers should avoid throwing exceptions for expected conditions or normal control flow. For example, developers should not expect users to enter valid text when specifying their age.¹⁰ Therefore, instead of relying on an exception to validate data entered by the user, developers should provide a means of checking the data before attempting the conversion. (Better yet, they should prevent the user from entering invalid data in the first place.) Exceptions are designed specifically for tracking exceptional, unexpected, and potentially fatal situations. Using them for an unintended purpose such as expected situations will cause your code to be hard to read, understand, and maintain.

Begin 2.0

Consider, for example, the int.Parse() method we used in Chapter 2 to convert a string to an integer. In this scenario, the code converted user input that was expected to not always be a number. One of the problems with the Parse() method is that the only way to determine whether the conversion will be successful is to attempt the cast and then catch the exception if it doesn't work. Because throwing an exception is a relatively expensive operation, it is better to attempt the conversion without exception handling. Toward this effort, it is preferable to use one of the TryParse() methods, such as int.TryParse(). It requires the use of the out keyword because the return from the TryParse() function is a bool rather than the converted value. Listing 5.28 is a code snippet that demonstrates the conversion using int.TryParse().

LISTING 5.28: Conversion Using int.TryParse()

```
if (int.TryParse(ageText, out int age))
{
    Console.WriteLine(
        $"Hi { firstName }! "
        + $"You are { age*12 } months old.");
}
else
{
    Console.WriteLine(
        $"The age entered, { ageText }, is not valid.");
}
```

^{10.} In general, developers should expect their users to perform unexpected actions; in turn, they should code defensively to handle "stupid user tricks."

With the TryParse() method, it is no longer necessary to include a try/ catch block simply for the purpose of handling the string-to-numeric conversion.

Another factor in favor of avoiding exceptions for expected scenarios is performance. Like most languages, C# incurs a slight performance hit when throwing an exception—taking microseconds compared to the nanoseconds most operations take. This delay is generally not noticeable in human time—except when the exception goes unhandled. For example, when Listing 5.22 is executed and the user enters an invalid age, the exception is unhandled and there is a noticeable delay while the runtime searches the environment to see whether there is a debugger to load. Fortunately, slow performance when a program is shutting down isn't generally a factor to be concerned with.

Guidelines

DO NOT use exceptions for handling normal, expected conditions; use them for exceptional, unexpected conditions.

Summary

This chapter discussed the details of declaring and calling methods, including the use of the keywords out and ref to pass and return variables rather than their values. In addition to method declaration, this chapter introduced exception handling.

A method is a fundamental construct that is a key to writing readable code. Instead of writing large methods with lots of statements, you should use methods to create "paragraphs" of roughly 10 or fewer statements within your code. The process of breaking large functions into smaller pieces is one of the ways you can refactor your code to make it more readable and maintainable.

The next chapter considers the class construct and describes how it encapsulates methods (behavior) and fields (data) into a single unit. End 2.0

This page intentionally left blank

Index

Symbols

& (ampersands). See Ampersands (&) <> (angle brackets) generics, 540 XML, 33 * (asterisks). See Asterisks (*) @ (at signs) identifiers, 16-17 verbatim strings, 60 \ (backslashes) escape sequence, 57–58 as literals, 60 ^ (carets). See Carets (^) : (colons). See Colons (:) , (commas). See Commas (,) {} (curly braces). See Curly braces ({}) \$ (dollar signs) for string interpolation, 28, 61-62 " (double quotes) escape sequence, 57, 59 strings, 59-60 = (equals signs). See Equals signs (=) ! (exclamation points). See Exclamation points (!) / (forward slashes). See Forward slashes(/)> (greater than signs). See Greater than signs (>) # (hash symbols) for preprocessor directives, 186 - (hyphens). See Minus signs (-) < (less than signs). See Less than signs (<) - (minus signs). See Minus signs (-)

() (parentheses). See Parentheses () % (percent signs) compound assignment, 132 overriding, 466, 468 precedence, 124 remainder operation, 123 . (periods) fully qualified method names, 198 nested namespaces, 210, 483 null-conditional operator, 158 + (plus signs). See Plus signs (+) ? (question marks) command-line option, 783 conditional operators, 154-155 null-coalescing operator, 157–158 null-conditional operators, 158-160 ; (semicolons) ending statements, 20 for loops, 171–172 preprocessor directives, 189 ' (single quotes) characters, 57 escape sequence, 57 [] (square brackets) arrays, 101-103, 108 attributes, 783-784 indexers, 750 null-conditional operators, 158-160 ~ (tildes) complement operator, 167 finalizers, 494 list searches, 736 overriding, 468

_ (underscores). See Underscores (_)
 | (vertical bars)
 bitwise operators, 164
 compound assignment, 167
 logical operators, 151–152
 overriding, 466, 468

A

\a escape sequence, 58 Abstract classes defining, 357-360 vs. interfaces, 413-414 overview, 357 polymorphism, 361-363 abstract modifier interface refactoring, 405 limitations, 357, 386 Access modifiers base class overriding, 353–354 classes, 274–276 derivation, 341-344 finalizers, 495 getters and setters, 289-291 type declarations, 479-481 Accessing arrays, 100, 106 base members, 354–355 instance fields, 264-265 properties, 425-426 referent type members, 970 static fields, 312-313 Accuracy of floating-point types, 128–129 Acronyms as identifiers, 15–16 Action delegate, 592–594 Activation frames, 216 Add() method collection initializers, 298, 654-655 dictionaries, 739 interlocks, 927 lists, 733 Addition binary operator, 123 compound assignment, 132 increment operator, 133 strings, 126-127 unary operator, 122–123 Address operator (&), 965 Addresses and pointers. See Pointers AggregateException type, 247 asynchronous requests, 859-860 parallel loops, 900–901

PLINQ queries, 908, 911 publish-subscribe pattern, 640 tasks, 836-840, 847 wrapped exceptions, 517 Aggregation for inheritance, 345 Ahead of time (AOT) compilation, 993 Alerts escape sequence, 58 Aliases command-line option, 789–793 namespaces, 213–214 Allow Unsafe Code option, 963 AllowMultiple parameter, 795 AllowNull attribute, 307 AllowUnsafeBlocks option, 962 Alternative statements for if statements, 142 Ampersands (&) address operator, 965 bitwise operators, 164 compound assignment, 167 logical operators, 152 overriding, 466, 468 AND operations bitwise operators, 164-165 enums, 444-445 logical operators, 152 Angle brackets (<>) generics, 540 XML, 33 Anonymous functions, 600, 602 Anonymous methods, 600 internals, 610–611 lambda expressions as replacement for, 587–588 overview, 606-607 parameterless, 607-608 Anonymous types collection initializers, 702-703 generating, 702 local variables, 697–701 overview, 91, 695-696 selecting into, 698–699 type safety and immutability, 700-701 Antecedent tasks, 830-831 Any() operator, 672 APIs (application programming interfaces) documentation, 770 as frameworks, 40 wrapper calls, 959

Index 997

AppDomain.CurrentDomain class exceptions, 514 process exits, 506 AppDomains for unhandled exceptions, 841-843 Append() method, 69 AppendFormat() method, 69 Applicable calls, 238 ApplicationException type, 514 __arglist keyword, 17 args parameter for Main(), 18–19 ArgumentException type, 523 description, 247 name of operator, 514 properties, 285 throwing exceptions, 511–512 ArgumentNullException type, 513-514 description, 247 properties, 285 ArgumentOutOfRangeException type, 513-514 Arguments generics, 540 methods, 197-198, 201 named, 237–238 passed by value, 217 passing methods as, 590-592, 596 Arithmetic operations, characters in, 127 - 128Arithmetic operators, 123–124 ArithmeticException type, 248 Arity generic methods, 569, 581-582 tuples, 550-552 type parameters, 550 Array accessors, 106 Arrays anonymous types, 702–703 assigning, 100 collection conversion to, 731 common errors, 117-119 declaring, 98-99, 101-102, 108-109 foreach loops, 657–658 forward accessing, 100 instance members, 114–115 instantiating and assigning, 102–106 length, 109–110 methods, 112-114 null-conditional operators, 159 overview, 99 parameters, 226–229, 552

ranges, 101, 111–112 redimensioning, 114 reverse accessing, 100 strings as, 115–117 unsafe covariance, 580 working with, 106–109 ArrayTypeMismatchException type, 248 as operator, 373-374 ASP.NET, 977 AsParallel() operator, 670, 906–907, 911 AspNetSynchronizationContext tvpe, 889 Assemblies APIs, 40 attributes, 784-785 boundaries, 479 building, 10-11 CIL, 34 CLI, 35, 986–989 constants, 324 extensions, 11 references, 472-479 AssemblyCopyrightAttribute,787 AssemblyFileVersionAttribute,787 AssemblyVersionAttribute, 786–787 Assert() method, 130 Assigning arrays, 100, 102-106 nulls to references, 71 nulls to strings, 70 pointers, 964-965 tuples, 92–96 variables, 22-24 Assignment operators associativity, 125 compound, 132, 167 delegates, 634, 641-642 null-coalescing, 157–158 overriding, 468 Associations data with static members, 314 with instance fields, 263 Associativity of operators, 124-125 Asterisks (*) comments, 32 compound assignment, 132 indirection operators, 968 multiplication, 123 overriding, 466–468 pointers, 963 precedence, 124

Async() method, 875 async operator, 861-867, 890-891 async return types, 869–870, 877–880 async void methods, 877-880 AsyncEnumberable class, 875-877 Asynchronous invocation, 818 Asynchronous lambdas, 881–887 Asynchronous methods return types, 877-881 Asynchronous pattern. See Task-based Asynchronous Pattern (TAP) Asynchronous streams, 870-874 Asynchronous tasks complexities from, 822-823 introduction, 824-828 task continuation, 829-836 task exceptions, 836–840 thread exceptions, 840-843 TPL, 823-824 AsyncState property, 828 At signs (@) identifiers, 16-17 verbatim strings, 60 Atomic operations in multithreading, 819 - 820AttachedToParent task continuation option, 832 Attributes custom, 787, 992 description, 769 enum, 443 FlagsAttribute, 795-797 initializing, 789-793 vs. interfaces, 415 named parameters, 794-795 nullable, 306-309 predefined, 797 properties, 783-787 restricting, 793-794 retrieving, 787–789 System.ConditionalAttribute, 797-799 System.ObsoleteAttribute, 799-800 AttributeTargets flag, 794, 799 AttributeUsageAttribute class, 793-795, 797 Automatically implemented properties read-only, 287, 305-306, 325-326 reference type, 305–306 structs, 423-424, 426 working with, 279–281

AutoResetEvent event, 937 Average() function, 693 Await() method, 876–877 await operator iterating, 892–893 task-based asynchronous pattern, 861–867, 890–891 await using statement, 874–875 AwaitAsync() method, 875, 877 AwaitWithCancellationAsync() method, 875–876

В

\b escape sequence, 58 Backslashes (\) escape sequence, 57–58 as literals, 60 Backspace escape sequence, 58 Base Class Library (BCL) description, 977, 993 purpose, 35, 979 type names, 46–49, 56, 59 Base class overriding constructor invocation, 355-356 members, 353–355 new modifier, 349-353 overview, 346 sealed modifier, 353-354 virtual modifier, 346-349 Base classes derived object conversion to, 339 inheritance, 257–258 protected member access in, 344 Base types casting between derived types, 339–340 classes, 258-259 description, 336 BCL (Base Class Library) description, 977, 993 purpose, 35, 979 type names, 46–49, 56, 59 Binary digits (bits), 162–163 Binary expression trees, 618-619 Binary operators associativity, 125 compound assignment, 132, 468 non-numeric types, 126–127 null-coalescing, 157 overriding, 466–467 overview, 123–124 relational and equality, 150–151

Index 999

Binary values conversions to, 165-167 floating-point, 47 literals, 53 shift operators, 163 BinaryExpression expression trees, 623 BinarySearch() method arrays, 112-114 list searches, 736 BinaryTree<T> class constraints, 553-557 index operators, 152 iterators, 755-756, 759-762 parameters, 572 Binding dynamic, 801, 806-807 extension methods, 412 late, 518, 985, 992 metadata, 992 Bits (binary digits), 162–163 Bitwise operators bits and bytes, 162–163 complement, 167, 736-737 compound assignment, 167 enums, 444-445 for positions, 181-182 shift, 163-164 working with, 164-167 Block statements. See Code blocks BlockingCollection<T> class, 938–939 Boolean (bool) type array initial values, 104 conversions, 75 flow control, 149 lambdas, 593 logical operators, 151-153 overview, 55-56 relational and equality operators, 150 - 151Boolean expressions for if statements, 142 Boolean operators logical, 151–155 overriding, 468-470 Bounds arrays, 109-110 floating-point types, 131 Boxing avoiding, 435-436 generics for, 543 idiosyncrasies, 432-434

in loops, 448 overview, 428-432 Brand casing for namespaces, 482 Break() method, 905 break statements lambda expressions, 606 overview, 141 switch statements, 177–178 working with, 180–181 yield break, 764 Breaking parallel loops, 904–905 Brittle base class problem, 349–351 Bubble sorts, 588-602 Buffer overflows C# vs. C++, 109-110 managed execution, 986 type safety, 35, 984 unsafe code, 962 byte type, 46 Bytes, 162–163

C

C language and C# syntax similarities, 2 - 3C++ language vs. C# arrays, 101-102 Boolean conversions, 75 buffer overflows, 109-110 delete operator, 262 deterministic destruction, 502, 983 equality checks, 150 global methods, 204 global variables and functions, 311 header files, 208 implicit overriding, 347 increment and decrement operators, 136 local variable scope, 149 Main(),19 methods called during construction, 348-349 multiple inheritance, 345 operand evaluation, 126 operator-only statements, 123 pointer declarations, 964 preprocessor directives, 186 pure virtual functions, 361 short type, 47 string concatenation, 61 structs, 427 switch statements, 179

syntax similarities, 2-3 Variant and var, 90 void type, 71, 90 Calculated properties, 287-289 Call sites, 217 Call stacks for methods, 216-217 Callback functions, 587 CallerMemberName parameter attribute, 782 Calling collection initializers, 297-298 constructors, 294-295 external functions, 956-958 object initializers, 296-297 CallSite<T> type, 805-806 camelCase description, 16 parameter names, 205, 268, 300 property names, 282 tuples, 95 variable names, 24, 92 "can do" relationships, 377–378 Cancel() method parallel iterations, 903 PLINQ queries, 911 tasks, 845-846 Canceling iterations, 763-764 parallel loops, 901-903 PLINQ queries, 908–911 tasks, 843-849 CancellationToken class asynchronous methods, 885 asynchronous streams, 872–873 overview, 843-847 PLINQ queries, 911 CancellationToken property, 904 CancellationTokenSource class, 845-846, 903, 911 Capacity of lists, 731–733 Capture() method, 517 Captured outer variables, 611-612 Carets (^) arrays, 107–108 bitwise operators, 164 compound assignment, 167 index from end operator, 99, 107, 108, 110, 112, 118 logical operators, 152 overriding, 466, 468

Carriage returns escape sequence, 58 newlines, 66 Cartesian products inner joins, 684 query expressions, 723 Case labels goto statements, 185 switch statements, 177, 179 Case sensitivity C++ similarity, 3 importance, 2 literal suffixes, 52 suffixes, 51-52 Casing identifier formats. 15–16 local variables, 24 cast operator and casting base and derived types, 339-340 defining, 341 enums, 440-441 generic methods, 572–573 implicit conversions, 76 in inheritance chains, 340 overriding, 470-471 overview, 72-77 Catch blocks exceptions, 514-516, 518-520 general, 248–249 rethrowing exceptions, 251 working with, 242-245 Catching exceptions, 241-242, 514-516, 518-519 cells member in arrays, 115 Central processing units (CPUs) description, 815 multithreading, 814, 818 PLINQ queries, 670 Centralizing constructor initializers, 301-302 Chains circular, 930 constructors, 300-301 delegates, 633-634, 637-638, 640 expressions, 158-160 inheritance, 338-340 iterators, 762 null-coalescing operator, 158 queries, 722 tasks, 830-831, 853

Index 1001

Characters (char) types arithmetic operations, 127-128 array initial values, 104 description, 23, 56 Checked conversions, 73-75, 528-530 checked keyword, 73-75, 529-530 CheckForOverflowUnderflow property, 529 Child types, 258, 336 Church, Alonzo, 608 CIL. See Common Intermediate Language (CIL) Circular wait conditions in deadlocks, 930 Class definitions description, 17 guidelines, 17 class keyword, 259 Classes abstract, 357-363 access modifiers, 274-276 associated data, 314 concrete, 357 constraints, 560-561 constructors. See Constructors declaring, 259-260 deconstructors, 309-311 defined, 260 delegates, 597-600 encapsulation, 261-262, 323-326 extension methods, 321-322 files for storing and loading, 270-273 generics, 540–544, 779–780 hierarchy, 257-258 inextensible, 320 inheritance. See Inheritance instance fields, 262-265 instance methods, 265–266 instantiating, 260-261 interfaces. See Interfaces libraries, 472-475 members, 262 methods, 197–198 multiple interfaces, 545-546 multiple iterators in, 766–767 nested, 326-328 nullable attributes, 306-309 object-oriented programming, 256-259 overview, 255-256 partial, 329-332 properties. See Properties

refactoring, 336-337 sealed, 345 static, 319-321 static members. See Static members vs. structs, 763 this keyword, 266-270 Clear() method, 112, 114 CLI. See Common Language Infrastructure (CLI) Clock speeds, 813 Clone() method, 114–115 Close() method, 497 Closed over outer variables, 611-612 Closures, 614 CLR (Common Language Runtime) description, 982, 994 enums, 440–441 namespaces, 481-483 CLS (Common Language Specification) description, 994 libraries, 35 metadata, 991 CLSCompliant attribute, 991 CLU language, 754 Clusters, 754 Code access security, 35 Code blocks error trapping, 242-244 if statements, 144-147 loops, 169–170 scope, 147–149 Code editors for preprocessor directives, 191-193 Code readability. See Readability CodeAnalysis class, 306–309 Cold tasks, 825 Collect() method, 490, 506 Collections anonymous types, 702–703 class categories, 731–733 dictionaries, 738–744 foreach loops, 174–175, 661–662 IEnumerable<T>, 657-663 indexers, 750-752 initializers, 297-298, 654-657, 702-703 interfaces, 653-654, 728-731 iterators. See Iterators join operations. See Join operations linked lists, 749 null values, 753

overview, 727-728 queues, 748 searching, 736-738 shared states, 660 sorted, 745-747 sorting, 734-735 stacks, 747 standard query operators. See Standard query operators thread synchronization, 938-939 total ordering, 735-736 Collisions, name, 198 Colons (:) conditional operators, 154-155 constraints, 561 constructors, 301 derived classes, 336 hexadecimal format, 54 labels, 185 COM threading model, 945 Combine() method delegates, 558-559, 634, 650-651 hash codes, 455 parameters, 217-218, 220, 226-229 COMException type, 514 Command-line arguments, 19, 214–216 CommandLineInfo class, 773–779 CommandLineRequiredAttribute, 797 CommandLineSwitchAliasAttribute, 797 CommandLineUtils package, 773n Commas (,) arrays, 99, 102, 104, 106 attributes, 787 constraints, 561 enums, 447 for loops, 173 interfaces, 384 methods, 201 parameters, 205 variable declarations, 23, 499 Comments guidelines, 33 overview, 30-33 XML, 485-489 Common Intermediate Language (CIL) anonymous types, 697-698 assemblies, 34 boxing code, 428-432 compilation to, 974-975 description, 994

events, 649-650 general catch blocks, 519 generics representation, 581-582 ILDASM, 36 indexers, 751 metadata, 770, 991-992 outer variable implementation, 613 - 614output, 37-39 properties, 291–293 purpose, 989-990 Common Language Infrastructure (CLI) assemblies, 986-989 Base Class Library, 979 CIL, 989-990 CLS, 991 compilation to, 979-981 CTS, 990 description, 974-975, 994 encapsulation, 985 garbage collection, 982-984 implementations, 975-976 manifests, 986-989 metadata, 991-992 Microsoft .NET Framework, 975–977 modules, 986-989 multicast delegates, 636-637 namespaces, 482 .NET Core, 977–978 .NET Native feature, 993 .NET Standard version, 978-979 overview, 34-35, 973 P/Invoke, 948–960 performance, 985-986 platform portability, 985 runtime, 982-984 type safety, 984 Xamarin compiler, 978 Common Language Runtime (CLR) description, 982, 994 enums, 440-441 namespaces, 481–483 Common Language Specification (CLS) description, 994 libraries, 35 metadata, 991 Common Type System (CTS), 34, 990, 994 Compacting objects in garbage collection, 490 Compare() method, 56, 63

CompareExchange() method, 926–927 CompareTo() method collection sorts, 734-735 interfaces, 556-557 tree sorts, 553-554 Comparing binary tree nodes, 556-557 collections items, 734-735 compare/exchange pattern, 926–927 floating-point types, 129-130 strings, 56, 63 Comparison operators overriding, 464-465 pointers, 969 Compatibility between enum types, 440 - 441Compilation ahead of time, 993 assemblies, 10-11 disassembling, 36 to machine code, 979-981 sample output, 37–39 source code, 3-8, 34-35 static vs. dynamic, 807-808 CompilerGeneratedAttribute, 293 Complement operator (~), 167 Complexity of asynchronous requests, 859-861 ComponentModel class, 953 Components in compilation, 980 Composite formatting description, 29 patterns, 65 strings, 127 Compound assignment bitwise, 167 mathematical operators, 132 overriding, 468 Compress() method, 379 Concat() method for strings, 62–63 Concat() operator for queries, 693 Concatenating strings, 61–63, 126–127 Concrete classes, 357 Concurrent collection classes, 938–939 Concurrent operations, 817-818 ConcurrentBag<T> class, 939 ConcurrentDictionary<TKey, TValue> class, 939 ConcurrentQueue<T> class, 939 ConcurrentStack<T> class, 939

Conditional clauses in catch blocks, 516 Conditional operators null. See Null-conditional operator overriding, 468 working with, 154-155 Conditional types, 55–56 ConditionalAttribute, 797-799 ConditionalExpression expression trees, 623 Conditions for loops, 172 if statements, 142 Consequence statements in if statements, 142 Console comments, 30–33 input, 26-27, 197 newlines, 59, 66 output, 19, 28–33, 197 round-trip formatting, 54–55 string methods, 62 const keyword constants, 137-138 encapsulation, 323–324 ConstantExpression expression trees, 623 Constants expressions and locals, 137–138 pattern matching, 366–368 switch statements, 177 Constraints classes, 560-561 constructor, 562-565 delegates, 558–559 generic methods, 571–572 inheritance, 565–567 interfaces, 554-557 limitations, 567–568 multiple, 561–562 notnull, 560 operators, 567-568 overview, 553-555 structs, 560-561 type parameters, 557–558 unmanaged, 559-560 Constructed struct types, 560 Constructors attributes, 789-793 base classes, 355-356

chaining, 300-301 collection initializers, 297-298 constraints, 562-565 declaring, 293-295 default, 295-296 finalizers, 298 generics, 547 initializers, 300–302 methods called during, 348-349 new operator, 294-295 non-nullable reference type properties, 303-306 object initializers, 296-297 overloading, 298-300 overview, 293 propagating exceptions from, 507 static, 316-318 structs, 424 Contains() method list searches, 736 stack searches, 747 ContainsGenericParameters property, 779-780 ContainsKey() method, 741 ContainsValue() method, 741 Context switches, 137, 817-820, 850 Contextual keywords, 15, 766 Continuation of tasks, 829-836 continue statements lambda expressions, 606 overview, 140 switch statements, 177 working with, 182-184 ContinueWith() method asynchronous requests, 859 synchronization context, 888-889 tasks, 829-831, 834-835, 839-840 Contravariance delegates, 609 generics, 573-580 type parameters, 577-579 Control flow. See Flow control Conversions as operator, 373-374 to binary representation, 165–167 Boolean type, 75 boxing, 428-432 casts. See cast operator and casting checked and unchecked, 73-75, 528-530

collections to arrays, 731 covariant, 574 dynamic objects, 803 enums, 439-443 explicit, 72-73 false return values, 77-79 implementing classes and interfaces, 390 implicit, 75-76 overriding operators, 470-472 overview, 72 type safety, 35 without casts, 76-77 Cooperative cancellation, 843-847 Copying arrays, 115 directories, 316, 321-322 null values, 85 reference types, 83-84, 421 variables, 418-419 CopyTo() method collections, 730-731 directories, 316, 321-322 Core .NET frameworks, 39 CoreCLR compiler, 975, 977 Cores, 670, 815, 817 Count() method description, 693 elements, 671-674 index-based collection, 412 Count property for collections, 730–731 CountdownEvent event, 937-938 CountOccurrencesAsync() method, 860-861, 864-866 Covariance in arrays, 580 delegates, 609 generics, 573-580 out modifier, 575-577 CPUs (central processing units) description, 815 multithreading, 814, 818 PLINQ queries, 670 Create() method, 551 Cryptographer class, 874 .cs file extension, 9 CTS (Common Type System), 34, 990, 994 Curly braces ({}) arrays, 102-103 classes, 259

code blocks, 144-147 code formatting, 22 collection initializers, 297, 655-656 lambda expressions, 603 methods, 18 namespaces, 482 object initializers, 296 pattern matching, 370 properties, 278 string interpolation, 29, 61–62, 66 switch statements, 20 type definitions, 17 use of, 19 Current property for iterators, 764 CurrentDomain class exceptions, 514 process exits, 506 CurrentId property for asynchronous tasks, 828 Custom attributes, 787, 992 Custom conversions, 340-341 Custom exceptions, 523–526 Custom objects in dynamic programming, 808-811 Custom value types for structs, 422–427

D

Data namespace, 199 Data persistence, files for, 270-273 Data types. See Types DataBinder class, 771 Deadlocks avoiding, 929-930 causes, 821-823 Debug() method, 799 DEBUG preprocessor identifier, 799 Debugging preprocessor directives for, 188 source code, 8-9 Decimal type, 49 Declaration spaces in code blocks, 147-149 Declaring arrays, 98–99, 101–102, 108–109 await using statement, 874-875 BinaryTree<T> class, 553-554 class type constraints, 557–558 classes, 259-260 constants, 323 constructors, 293-295

deconstructors, 311 delegate types, 592–595 enums, 437-438 events, 643-644, 648-649 external methods, 948-949 generic interfaces, 544-545 generic methods, 568-569 instance fields, 263–264 interface constraints, 556-557 local variables, 22–23 Main() method, 18–19 methods, 203-204 namespaces, 482-484 out variables, 222 parameters, 205 pointers, 963-964 properties, 277–279 read-only automatically implemented properties, 325-326 read-only fields, 324–325 return types, 206-208 static constructors, 316–318 static fields, 312 structs, 422-423 tuples, 92–96 types from unmanaged structs, 952-953 variables, 23-24 Deconstructors, 309-311 Decrement() method, 137, 927-928 Decrement operators description, 133 loop example, 133–136 thread-safe, 137 Default constructors, 295-296 Default interface members vs. extension methods, 411-413 versioning, 398-400 default operator for generics, 547–549 default sections in switch statements, 179, 184 Default types, 50–52 Default values generics, 547-549 structs, 424 DefaultIfEmpty() method, 688-689 Deferred execution LINQ, 672-676 query expressions, 711–715 #define directive, 187, 189

Defining abstract classes, 357-360 attributes, 786 calculated properties, 288-289 cast operators, 341, 470-471 custom conversions, 340-341 custom exceptions, 523-526 enums, 438-439, 445 finalizers, 494-495 generic classes, 542 generic constructors, 547 generic methods, 568-570 indexers, 750-752 iterators, 754 namespaces, 481-484 nested classes, 326-328 partial classes, 329-332 preprocessor symbols, 189 publishers, 627-628 stacks, 537 static methods, 315-316 subscriber methods, 626-627 Delay() method, 944 Delegate class, 597–598 delegate keyword, 592 Delegate type, 558-559 Delegates constraints, 558-559 deferred execution, 715 event notifications, 928-929 events, 647-648 vs. expression trees, 620-621 function pointers to, 960 instantiating, 595-597 internals, 597-600, 636-637 introduction, 588-590 invoking, 629-632, 634-636 method returns and pass-byreference, 640 nesting, 594–595 null-conditional operators, 161 overview, 587-588 predicates, 666-667 process exits, 506 publish-subscribe pattern operators, 633-634 statement lambdas for, 601-604 structural equality, 608-609 tasks, 824

types, 590-594 unsafe code, 971-972 delete operator, 262 Deleting files, 496 Delimited comments, 32 Delimiters, 19-20 DenyChildAttach task continuation option, 832 Dependencies in libraries, 10 Dequeue() method, 748 Dereferencing description, 83 null-conditional operator for, 513 null references, 85-86 null values, 87 pointers, 968-970 Derivation casting between base and derived types, 339-340 custom conversions, 340-341 extension methods, 344 interfaces, 397–398 overview, 336-338 private access modifier, 341–342 protected access modifier, 342-344 sealed classes, 345 single inheritance, 345 from System.Object, 363-365 Derived members, 335 Derived objects converted to base class, 339 Derived types casting between base types, 339–340 classes, 258-259 description, 336 DescriptionAttribute,786 Deserialize() method, 572-573 Deterministic destruction, 502, 983 Deterministic finalization, 496–500 Deterministic resource cleanup, 262 **Diagnostics** class debugging with, 799 notifications, 885 nullable attributes, 306-309 processes, 815 Diagramming interfaces, 395–396 Dictionaries collection initializers, 656 interfaces, 728-730

key equality, 743-744 sorted, 745-747 thread synchronization, 939 working with, 738-743 Dictionary<TKey, TValue> class collections, 658 working with, 738-743 Digit separators, 52–53 Dimensions for arrays, 102-106, 114 Directives dynamic, 803 preprocessor. See Preprocessor directives strings, 64-65 Directories, copying, 316, 321–322 DirectoryInfo class extension methods, 321 inner joins, 682 DirectoryInfoExtension class, 315-316, 321-322 DisallowNull attribute, 307 Disambiguating multiple Main() methods, 214-216 Disassembling programs, 36 Discards out parameters, 222 tuples, 96 DispatcherTimer class, 944 Disposability of tasks, 849 Dispose() method collections, 661 finalization, 500-502 resource cleanup, 495, 497-499 DisposeAsync() method, 874-875 Distinct members in query expressions, 723-724 Distinct() operator description, 693 query expressions, 723-724 Division binary operator, 123 compound assignment, 132 shift operators, 164 by zeros, 131 DllImport attribute, 949, 953 DLLs (dynamic link libraries), 10–11 do/while loops overview, 140 working with, 168-170

Documentation reflection, 770 XML files, 487-489 Dollar signs (\$) for string interpolation, 28, 61-62 DotGNU Portable.NET compiler, 976 Dotnet CLI code building and executing, 12 NuGet references, 475-476 project and library references, 474 working with, 4–6 Double quotes (") escape sequence, 57, 59 strings, 59-60 double type overview, 47-49 special characteristics, 128–129 DownloadData() method, 856 DownloadDataTaskAsync() method, 858-860, 865 DownloadString() method, 856 Drawing class, 199 Duck typing, 662 Duplicating interfaces, 545–546 dynamic data type principles and behaviors, 803-805 Dynamic invocation delegates, 558-559 members, 773-779 nameof operator, 781-782 Dynamic link libraries (DLLs), 10-11 Dynamic programming binding, 806-807 custom objects, 808-809 description, 769 overview, 800-801 principles and behaviors, 803-805 reflection, 801-802 vs. static compilation, 807-808 DynamicInvoke() method, 558–559 DynamicObject class, 808-811

E

Editors dotnet CLI, 4–6 preprocessor directives, 191–193 source code, 3–4 Visual Studio 2019. *See* Visual Studio 2019

Elements, counting, 671–672 #elif directive, 186, 188 else clauses, 142 #else directive, 186, 188 Empty collections, 753 Empty property for events, 645 Empty strings, 70 Encapsulation classes, 261-262 CLI. 985 const modifier, 323-324 information hiding, 274-276 object-oriented programming, 257 with protected interface members, 406 - 411publications, 642-643 readonly modifier, 324–326 subscriptions, 641-642 well-formed types, 479-481 EncryptAsync() method, 874 #endif directive, 188 #endregion directive, 191–193 EndsWith() method, 63 Enqueue() method, 748 Enter() method with monitors, 432, 918-920, 922-924 Enum class, 439, 442 enum values conversions, 441-443 flags, 443-447 FlagsAttribute, 795-797 metadata, 772-773 overview, 437-440 parsing, 78 type compatibility, 440–441 Enumerable class delegates, 621 element counting, 671–672 filters, 667 inner joins, 682, 684–688 methods, 691–693 parallel queries, 907 query expressions, 714 sorts, 676–678 standard query operators, 663 Enumerator patterns for iterators, 754-755 Environment class command-line arguments, 19, 216 newlines, 66 thread synchronization, 933

Equality C# vs. C++, 150 collections, 744-745 delegates, 608-609 dictionary keys, 743-744 floating-point types, 129-132 with null, 156–157 objects, 456-459 operators, 150–151 EqualityComparer<T> class, 463, 743 Equals() method collections, 744–745 description, 364 with GetHashCode(), 453-454, 744 implementing, 460-462 null values, 87 overriding, 455–464 reflection, 427 Equals signs (=) compound assignment, 132, 167, 468 delegates, 632-634, 641-642, 650 equality operator, 55 null checks, 86 null-coalescing operator, 157-158 overriding, 464-465 pointers, 969 precedence, 124 properties, 278 relational and equality operators, 150-151 shift operators, 163–164 variable assignment, 24–25 Equi-joins, 688 #error directive, 187, 189-190 Error handling. See also Exceptions catch blocks, 248-249 exception class inheritance, 246-248 with exceptions, 239-240 P/Invoke, 953–955 publish-subscribe pattern, 637–640 throw statements, 249-251 trapping, 241-246 Errors array coding, 117–119 preprocessor directives for, 186–191 Escape sequences, 57–58 Essential source code, 12–13 EssentialCSharp.sln file, 12 Etch A Sketch game, 534–537 Evaluation of operators, 125 event keyword, 643–644

EventArgs class, 645-647 EventHandler<T> class, 644, 647-648, 650-651,887 **Events** coding conventions, 644–647 declaring, 643-644, 648-649 generics and delegates, 647-648 implementation, 650-651 internals, 648-650 listeners, 835-836 overview, 625 publication encapsulation, 642–643 publish-subscribe pattern. See Publish-subscribe pattern purpose, 641 subscription encapsulation, 641-642 thread synchronization, 928–929 Exception conditions, 516 Exceptional continuation, 829 ExceptionDispatchInfo class asynchronous requests, 860 purpose, 517-518 Exceptions catch blocks, 248-249, 514-516, 518-519 class inheritance, 246-248 custom, 523-526 error trapping, 241-246 expected situations, 252-253 guidelines, 514, 519-523 overview, 239-240, 511 parallel loops, 900-901 PLINQ queries, 908, 911 propagating from constructors, 507 publish-subscribe pattern, 637–640 rethrowing, 517–518, 522–523, 527–530 serializable, 526 tasks, 836-840 threads, 840-843 throw statements, 249-251 types, 511–514 ExceptionServices class, 517 Exchange() method, 927 Exclamation points (!) equality operators, 55 generics, 582 inequality operators, 150–151 logical operators, 153 null-forgiving operators, 160-161 overriding, 464-465, 468 pointers, 969

Excluding code, preprocessor directives for, 188 Exclusive OR (XOR) operators bitwise, 164-165 logical, 152-153 Executables, stand-alone, 11-12 ExecuteSynchronously task continuation option, 833 Execution time, 35 ExecutionEngineException type, 514 Exit() method with monitors, 432, 918-920, 923-924 Expanded form for parameters, 227 Explicit casts base and derived types, 339 enums, 440-441 guidelines, 471–472 overview, 72-73 Explicit deterministic resource cleanup, 262 Explicit member implementation, 386-390 Exponential notation, 52 Expression bodied members declaring, 208 properties, 279 Expression trees deferred execution, 715 vs. delegates, 620-621 description, 616 examining, 621–623 object graphs, 618-619 SQL queries, 617-618 Expressions constant, 137-138 lambda. See Lambda expressions query. See Query expressions Extended Application Markup Language (XAML), 977 Extensible Markup Language. See XML (Extensible Markup Language) Extension methods classes, 321-322 vs. default interface members, 411-413 derivation, 344 interfaces, 394-395 Extensions, file, 9 External methods and functions calling, 956–958 declaring, 948-949

F

\f escape sequence, 58 f-reachable (finalization) queues, 298, 500 - 501Factory interfaces for constructor constraints, 564 FailFast() method, 514 Failure type, 514 false operator, overriding, 468–470 Fat arrow notation (=>) for lambda expressions, 608 FCL (Framework Class Library), 979, 993-994 Fibonacci numbers, 168–169 Fields guidelines, 281-283 instance. See Instance fields static members, 311-314 strings, 66 thread synchronization, 926 FIFO (first in, first out) collections, 748 FileAttributes class, 443 FileInfo class inner joins, 682 projections, 668-669, 717-718 query expressions, 710 Files deleting, 496 extensions, 9 Java language vs. C#, 10 project, 10 storing and loading with, 270–273 FileStream class finalizers, 495 IAsyncDisposable, 874 storing and loading files, 270-273 ToString(),452 Filters Browse, 477 collections, 593–594, 666–667, 672–676 exceptions, 521-523 query expressions, 706, 715–716 Finalization, deterministic, 496–500 finalization (f-reachable) queues, 298, 500-501 finalize() method, 364 Finalizers constructors, 298 generics, 547 resource cleanup, 493-496, 500-501 structs, 426-427

finally blocks in error trapping, 244-246 FindAll() method, 737–738 First in, first out (FIFO) collections, 748 fixed statement for pointers, 966–967 Flags, enums as, 443-447 FlagsAttribute enums, 446-447 overview, 795-797 Flatten() method, 860 Flattening sequences in query expressions, 722–723 float type overview, 47-48 special characteristics, 128–129 Floating-point types equality issues, 129–132 overview, 47-49 special characteristics, 128–129 Flow control Boolean expressions, 149–155 code blocks, 144–147 description, 121 for loops, 170-174 foreach loops, 174–175 if statements, 142–144 introduction, 138-141 jump statements, 180–185 preprocessor directives, 186-193 scope, 147-149 switch statements, 176-179 task continuation, 829 threads, 816 while and do/while loops, 168–170 for loops overview, 140, 170-174 parallel iterations, 895–898 For() method, 897-898 Forcing resource cleanup, 503–507 foreach loops arrays, 657–658 async streams, 873–874 collections, 661-662 enumerator patterns, 754 IEnumerable<T>, 658-659, 662-663 overview, 140, 174–175 parallel iterations, 898–899 Form feeds escape sequence, 58 Formal parameter lists, 205 Format items, 29 Format() method, 62–63, 65

Format strings, 29-30 FormatException type, 244, 247 FormatMessage() method, 953 Formatting hexadecimal format, 54 round-trip, 54-55 with string interpolation, 28 strings, 65-66 Forward accessing arrays, 100 Forward slashes (/) command-line option, 783 compound assignment, 132 overriding, 466, 468 precedence, 124 XML comments, 32, 486-487 XML elements, 33 Fragile base class problem, 349–351 Framework Class Library (FCL), 979, 993-994 Framework Design Guidelines, 15 Frameworks **APIs**, 40 .NET. See .NET frameworks from keyword in query expressions, 707–709, 714, 722–723 FromCurrentSynchronizationContext() method, 887 Full outer joins, 679 Fully qualified method names, 198 Func delegate, 592–594 **Functions** external, 956-958 pointers to delegates, 960

G

Garbage collection CLI, 982–984 managed execution, 35 Microsoft .NET framework, 489–491 objects, 261 overview, 489 resource cleanup. *See* Resource cleanup weak references, 491–493 GC class finalization, 500 finalizers, 496 garbage collection timing, 490 resource cleanup, 506–508 General catch blocks, 248–249, 518–520 Generics benefits, 543-544 CIL representation, 581–582 classes, 540-544 constraints. See Constraints constructors, 547 covariance and contravariance, 573 - 580default values, 547-549 defining, 542 delegates, 609 events, 647-648 examples without, 534-539 finalizers, 547 instantiating, 582-584 interfaces and structs, 544-546 internals, 580-584 introduction, 539-540 Java, 584-585 lazy loading, 509–510 linked lists, 749 methods, 568–573 nested, 552-553 overview, 533 reflection, 779-781 tuples, 550-552 type parameters, 308–309, 542–545, 549-552, 780-781 working with, 540-542 get keyword for properties, 278–279 GetAsyncEnumerator() method, 872-873 GetAwaiter() method, 870, 881 GetCommandLineArgs() method, 216 GetCustomAttributes() method, 788-790 GetEnumerator() method duck typing, 662 iterators, 755, 757-761 purpose, 660 queryable extensions, 694–695 standard query operators, 663 GetFiles() method directories, 321 inner joins, 682 GetGenericArguments() method, 780 GetHashCode() method collections, 744-745 description, 364 overriding, 453-455, 463-464 value types, 427

GetLastError() method, 953 GetLength() method, 114 GetMethods() method, 771 GetProperties() method, 771-772 GetResult() method, 881 getters access modifiers, 289-291 properties, 67, 278-279 GetType() method description, 364 null values, 87 objects, 462 reflection, 771-773 GetValue() method, 777 GhostDoc tool, 489 Global methods, 204 Global variables and functions, C# vs. C++ and Visual Basic, 311 "goes to" operator, 208 goto statements lambda expressions, 606 overview, 141 switch statements, 184-185 Graphs for expression trees, 618–619 Greater than signs (>) generics, 540 overriding, 464, 466 pointers, 969 referent member access, 970 relational operators, 150 shift operators, 163–164 XML, 33 group clauses in query expressions, 707, 720-722 group by clause, 719 GroupBy() method, 685-686 Grouping query expressions, 718-721 GroupJoin() method inner joins, 686-688 outer joins, 688-691

Η

Handle() method asynchronous requests, 860 task exceptions, 839 Handlers for process exits, 506 Hardcoding values, 50 HasFlags() method, 444 Hash codes and tables collection equality, 744–745

dictionaries, 741 GetHashCode(), 453-455 Hash symbols (#) for preprocessor directives, 186 Hat operator (^) for arrays, 107-108 Header files, 208 Heap boxing, 428 new operator, 262 reference types, 83, 420–421 HelloWorld.dll file, 10 HelloWorld program assemblies, 10-11 CIL output, 37-39 compiling, 10-11 debugging, 8-9 description, 2-3 dotnet CLI for, 4–6 preparing, 3–4 project files, 9-10 stand-alone, 11–12 Visual Studio 2019 for, 6-8 Hexadecimal numbers formatting numbers as, 54 notation, 52–53 Unicode characters, 58 HideScheduler task continuation option, 833 Hierarchy of classes, 257-258 High-latency operations async/await syntax, 862-867 asynchronous example, 856–858 synchronous example, 854-856 WPF example, 889-891 Hill climbing, 899 Hold and wait conditions in deadlocks, 930 Hooking up publishers and subscribers, 628-629 Horizontal tabs escape sequence, 58 Hot tasks, 825 Hungarian notation, 16 Hyper-Threading, 815 Hyphens (-). See Minus signs (-)

 I/O-bound operations latency, 814 performance considerations, 818–820
 IAsyncDisposable interface, 874–875

IAsyncEnumerable<T> interface async returns, 880-881 asynchronous streams, 872–874 LINQ with, 875-877 IAsyncEnumerator<string> interface, 877, 881 ICollection<T> interface collection initializers, 654-655 element counting, 671-672 members, 730-731 IComparable<string> interface, 734 IComparable<T> interface, 554–557, 572 IComparer<T> interface, 734–735 Id property for asynchronous tasks, 828 IDE (integrated development environment) debugging support, 8 Visual Studio 2019, 6 Identifiers guidelines, 16 keywords as, 17 overview, 15-16 Identity of objects, 456-459 IDictionary<TKey, TValue> interface, 728-730 **IDisposable** interface resource cleanup, 497-501, 661-662 tasks, 849 IDynamicMetaObjectProvider interface, 808 IEnumerable<T> interface collections, 657-663, 730-731 delegates, 620-621 element counting, 671–672 filters, 667 foreach loops, 658–663, 754 iterators, 755, 760 PLINQ queries, 911 projections, 669 query expressions, 708–709, 714 standard query operators, 663 task-based asynchronous pattern, 877 yield statement, 767 IEnumerator<T> interface foreach loops, 658-662 iterators, 755-756, 764 yield statement, 767 IEqualityComparer<T> interface, 743-744

IEquatable<T> interface, 463 #if directive, 186, 188 if statements Boolean expressions, 149 code blocks, 144-147 continue statement replacement, 183-184 nested, 142-144 overview, 139 switch statements for, 178 working with, 142 IFileCompression interface, 379 IGrouping type, 719, 721 ILDASM (IL Disassembler), 36-37 IList<T> interface, 728–730 IList<TKey> interface, 746 IList<TValue> interface, 746 Immutability anonymous types, 700–701 delegates, 598 strings, 26, 67-69, 968-970 value types, 424 Immutable library, 939 Implementing class conversions with interfaces, 390 Implicit conversions base and derived types, 339 guidelines, 471-472 types, 72, 75–76 Implicit deterministic resource cleanup, 262 Implicit member implementation, 386-390 implicit operator for types, 75–76 Implicitly typed local variables, 89-90 import directive, 210 in parameters, 223 Including code, preprocessor directives for, 188 Increment() method, 137, 927-928 Increment operators description, 133 prefix and postfix, 134-136 thread-safe, 137 Indenting code if statements, 144, 146 readability, 21-22 Index operator lists, 731–733 variable parameters, 752

Index from end operator, 99, 107, 108, 110, 112, 118 Index type, 112 IndexerNameAttribute,751 Indexers, 750-752 Indexes arrays, 99, 107-108 dictionaries, 740-741 list searches, 736 sorted collections, 746 IndexOf() method, 736 IndexOutOfRangeException type, 247 Indirection operators for pointers, 968-969 Inequality floating-point types, 129-132 with null, 156–157 operators, 150-151 Inextensible classes, 320 Inferences for generic methods, 569–571 Infinite recursion errors, 231 Infinity value, 131 Infix notation for binary operators, 123 Information hiding in encapsulation, 274 - 276Inheritance abstract classes, 357-363 base class overriding. See Base class overriding casting in, 340 constraints, 565-567 definitions, 335-336 derivation. See Derivation exception classes, 246-248 interfaces, 390-393 is operator, 365-371 overview, 257-259, 335 System.Object class in, 363-365 value types, 427 Initial section in for loops, 172–173 Initialization, lazy, 508-510 Initializers collections, 297-298, 654-657 constructors, 300-302 object, 296-297 Initializing anonymous type arrays, 702–703 arrays, 104-106, 108 attributes, 789–793 dictionaries, 656

fields, 548 loop counters values, 170 static members, 312-313, 317-318 structs, 424-426 Inner classes, 328 Inner joins description, 679 one-to-many relationships, 686-688 performing, 682-686 InnerException property, 522, 525, 527 InnerExceptions property aggregate exceptions, 838, 908 asynchronous requests, 860 error handling, 640 parallel loops, 901 tasks, 838 INotifyCompletion interface, 881 INotifyPropertyChanged interface, 782 Input, console, 26-27 Insert() method, 69 Inserting dictionary items, 740-741 Instance fields accessing, 264-265 declaring, 263-264 description, 262-263 initializing, 312-313 Instance members arrays, 114-115 strings, 62 working with, 265–266 Instantiation arrays, 102–106 classes, 260-261 defined, 19 delegates, 595-597 generics, 582-584 Integers and int type characteristics, 46-47 characters, 127 conversions, 72 default, 50 description, 23 enums, 439 overflow, 528–530 vs. strings, 240-241 Integrated development environment (IDE) debugging support, 8 Visual Studio 2019, 6 IntelliSense feature, 708

Interfaces vs. abstract classes, 413-414 vs. attributes, 415 collections, 728-731 constraints, 554-557 converting between implementing classes, 390 default members, 411-413 deriving, 397-398 diagramming, 395–396 duplicating, 545-546 extension methods, 394-395, 411-413 generics, 544-546 implementation, 377-378, 384-390 inheritance, 390-393 overview, 377 polymorphism, 380-384 purpose, 378-380 refactoring features, 401–405 value types, 427 versioning. See Versioning Interlocked class increment and decrement operators, 137 working with, 926–928 internal access modifier description, 481 interface refactoring, 402 on type declarations, 479-480 Interoperability. See Platform interoperability InteropServices class SafeHandle, 955-956 unmanaged exceptions, 519 Interpolation of strings, 28–30, 61–62 Intersect() operator, 693 into clause in query expressions, 721-722 IntPtr class, 951, 963 InvalidAddressException type, 523 InvalidCastException type description, 247 generics, 543 using, 472 InvalidOperationException type catch blocks, 516-517 collections, 663 description, 247 null values, 87 tasks, 838 wrapped exceptions, 527

Invocation base class constructors, 355–356 delegates, 629-632, 634-636 dynamic, 773-779 referenced packages and projects, 477-479 using statement, 499 Invoke() method delegates, 630 dynamic invocation, 777 events, 161 IOException type, 520, 527 IOrderedEnumerable<T> interface, 677 IProducerConsumerCollection<T> interface, 939 IQueryable<T> interface delegates, 620-621 query expressions, 708 queryable extensions, 694–695 "is a" relationships abstract members, 361 classes, 388 derivation forms in, 339 "is a kind of" relationships, 257–258, 336 is operator pattern matching example, 156–157 pattern matching overview, 365-371 positional pattern matching, 369 properties, 369-370 recursive pattern matching, 370-371 tuples, 368 type, var, and const pattern matching, 366-368 types with, 365-366 is { } property pattern, 156–157 IsCancellationRequested property, 846 IsCompleted property multithreading, 828 parallel loops, 905 IsDefined() method, 445 ISerializable interface, 526 IsGenericType property, 780 IsInvalid member, 956 Iterations loops, 170 parallel. See Parallel iterations Iterators compiling, 764-766 defining, 754 escaping, 763-764

multiple, 766–767 origin, 753–754 recursive, 762–763 states, 757–759 syntax, 755 yielding values from, 755–762

J

Jagged arrays defining, 106 element assignment, 108-109 length, 110 Java language vs. C# arrays, 101-102 exception specifiers, 518 filenames, 10 generics, 584-585 implicit overriding, 347 import directive, 210 inner classes, 328 Main(),19 syntax similarities, 2–3 virtual methods, 346 JIT (just-in-time) compiler and jitting CIL, 980 description, 34 thread synchronization, 920 Join() method inner joins, 682–686 threads, 914 Join operations inner joins, 682–686 outer joins, 688-691 overview, 678-682 Jump statements break, 180-181 continue, 182-184 goto, 184-185 lambda expressions, 606 Just-in-time (JIT) compiler and jitting CIL, 980 description, 34 thread synchronization, 920

К

KeyNotFoundException type, 741 Keys dictionaries, 728–730, 740–741 equality, 743–744 sorted collections, 746 Keys property, 746 KeyValuePair<TKey, TValue> class, 741 Keywords contextual, 766 as identifiers, 17 list of, 14 overview, 13–15 types, 47

L

Labels for switch statements, 177, 185 Lambda calculus, 608 Lambda expressions asynchronous, 881-887 as data, 616-618 deferred execution, 674 expression trees, 616–623 filters, 715 internals, 610–611 lazy loading, 509–510 notes and examples, 605-606 outer variables, 611–616 overview, 587-588, 600-601, 604 predicates, 593 purpose, 608 statement, 601-604 LambdaExpression expression trees, 623 Language Integrated Query (LINQ) anonymous types, 695-703 collections, 653-654 deferred execution, 672–676 delegates, 620 extension methods, 395 with IAsyncEnumerable, 875-877 parallel queries, 670-671, 905-911 query expressions. See Query expressions Language interoperability, 35 Last in, first out (LIFO) collections, 747 LastIndexOf() method, 736 Late binding with metadata, 992 Latency async/await syntax, 862-867 asynchronous example, 856-858 description, 814 multithreading for, 816–818 synchronous example, 854–856 WPF example, 889–891 Lazy initialization, 508–510

LazyCancellation task continuation option, 834 Leaf asynchronous task-returning method, 883-887 Left-associative operators, 125 Left outer joins, 679 Length arrays, 109-110 strings, 66-67 Length property, 66 Less than signs (<) generics, 540 overriding, 464, 466 pointers, 969 relational operators, 150 shift operators, 163-164 XML, 33 let clause, 717–718 Libraries BCL. See Base Class Library (BCL) classes, 472-475 creating, 473 dependencies, 10 referencing, 473-475 TPL. See Task Parallel Library (TPL) Lifetime of captured outer variables, 612 LIFO (last in, first out) collections, 747 Line-based statements in Visual Basic vs C#, 20 #line directive, 187, 191 Line feeds escape sequence, 58–59 newlines, 66 Line numbers, preprocessor directives for, 191 Linked lists, 749 LinkedList<T> class, 749 LinkedListNode<T> class, 749 LINQ. See Language Integrated Query (LINQ) Liskov, Barbara, 753-754 List<T> class overview, 731-733 searches, 736-738 Listeners for events, 627, 835-836 Lists collections, 728–733 linked, 749 searching, 736–738 sorted, 745-747

Literal values characters, 57 default, 50-51 overview, 49-50 strings, 59-61 Load() method, 273 Loading with files, 270–273 lazy, 508-510 Local variables anonymous types, 695-701 assigning values to, 24-25 declaring, 22-23 implicitly typed, 89-90 scope, 147-149 thread synchronization, 917-918 types, 23 working with, 25 Localized applications, Unicode standard for, 56 Locals, constant, 137-138 lock keyword thread synchronization, 920-925 value types, 432-434 Locks deadlocks, 821-823, 929-930 thread synchronization, 920–925, 931 value types, 432–434 Logical operators Boolean, 151-153 overriding, 468 working with, 164-167 Lollipops, 395 Long-running tasks, 848–849 long type characteristics, 46 conversions, 72 LongRunning task continuation option delays, 849 description, 832 TPL performance, 900 Loop variables in lambda expressions, 614-616 Loops for, 170-174 foreach, 174-175 parallel iterations, 895–905 while and do/while, 168–170 LowestBreakIteration property, 905

M

Machine code, compilation to, 34-35, 979-981 Main() method async, 867 declaring, 18-19 description, 196–197 Java vs. C#, 19 multiple, 214-216 return values and parameters, 214-216 __makeref keyword, 17 Managed code, 34 Managed execution, 34-35 Manifests in CLI, 986-989 ManualResetEvent class, 934–937 ManualResetEventSlim class, 934-937 Many-to-many relationships in join operations, 679-680 Masks, logical operators for, 165 Matching caller variables with parameters, 218 Max() function, 693 MaxDegreeOfParallelism property, 904 MaybeNull attribute, 307, 309 MaybeNullWhen attribute, 307 Me keyword, 268 Mechanism relationships, 388 Members abstract classes, 357–360 base class overriding, 353–355 class variables, 262 classes, 262 default interface, 398-400 dynamic invocation, 773-779, 781-782 explicit and implicit implementation, 386-390 static. See Static members MemberwiseClone() method, 364 Memory boxing, 428 finalizers, 495 generics, 543 multithreading complexity, 821 objects, 261 reference types, 82-84 Metadata attributes, 306, 783-784 CIL, 991-992 CLI, 35 reflection, 770-773 XML, 33

Method groups for delegates, 596 Method invocations, query expressions as, 724–725 MethodCallExpression expression trees, 623 MethodImplAttribute,925 MethodImplOptions class, 925 MethodInfo class delegates, 598 dynamic invocation, 777 reflection, 788 Methods anonymous, 600, 606-608, 610-611 arguments, 201 attributes, 799 call stacks, 216-217 called during construction, 348-349 casting in, 572-573 constraints, 571-572 constructors. See Constructors declaring, 203-204 description, 18, 196–197 expression bodied, 208 extension, 321-322, 344, 394-395, 411 - 413external, 948-949 generics, 568-573, 779-780 instance, 265-266 interface refactoring, 401 Main(), 214-216 names, 201 namespaces, 198-200, 209-211 overloading, 231-234 overview, 197-198 parameters. See Parameters partial, 330-332 passing as arguments, 590–592, 596 publish-subscribe pattern, 640 recursion, 229-231 refactoring into, 204-205 resolution, 238-239 return values, 202, 206-208 scope, 201 vs. statements, 202–203 static members, 315-316 strings, 62-64 structs, 424 syntax, 18 this keyword, 269–270 type inferences, 569-571 types, 200-201

using directive, 209–214 virtual, 346-349 Microsoft .NET Framework assemblies, 40 CLI implementation, 975–977 description, 39 garbage collection, 489-491 versioning, 40-42 Microsoft Silverlight compiler, 976 Min() function, 693 Minus signs (-) compound assignment, 132 decrement operator, 133 delegates, 632-634, 650 identifier names, 16 overriding, 466-469 precedence, 124 referent member access, 970 subtraction, 123 unary operator, 122–123 Modules attributes, 784–786 CLI, 986-989 dependencies, 992 Monitor class locks, 432 thread synchronization, 918–920, 923-924 Mono compiler, 976 Mono .NET frameworks, 39 Move() method, 321 MoveNext() method duck typing, 662 iterators, 758-759, 764 MoveNextAsync() method, 874 MTAs (multithreaded apartments), 945 Multicast delegates description, 625 internals, 636-637 publish-subscribe pattern. See Publish-subscribe pattern MulticastDelegate class constraints, 558-559 internals, 597-598, 636-637 Multidimensional arrays, 102–106, 108 Multiple constraints, 561-562 Multiple inheritance C++, 345 interfaces, 393 Multiple interfaces for single classes, 545-546

Multiple Iterators, 766–767 Multiple Main() methods, 214-216 Multiple .NET frameworks, 39-43 Multiple searches in lists, 737–738 Multiple selection for query expressions, 722-723 Multiple threads synchronization. See Thread synchronization Multiple type parameters in generics, 549-551 Multiplication binary operator, 123 compound assignment, 132 shift operator, 164 Multithreaded apartments (MTAs), 945 Multithreading asynchronous tasks. See Asynchronous tasks atomic operations, 819-820 canceling tasks, 843–849 deadlocks, 821-822 description, 816 disposability of tasks, 849 issues, 819-822 jargon, 815–816 long-running tasks, 848-849 memory model complexity, 821 overview, 813-815 performance considerations, 818-819 purpose, 816-818 race conditions, 820-821 Threading class, 850-851 Mutable value types, 434 Mutex class, 932-933 MutexSecurity class, 932-933 Mutual exclusion in deadlocks, 930

Ν

\n escape sequence, 58–59 new lines, 66 Name/value pairs for dictionaries, 656, 738, 741 Named arguments, 237–238 Named parameters attributes, 794–795 changing names of, 237 nameof operator arguments, 513 properties, 285 working with, 781–782 Names ambiguity, 267-268 class definitions, 17 collisions, 198 constant values, 137 constructor parameters, 300 constructors, 294 enums, 439 fields, 281-282 identifiers, 15-16 indexers, 751 local variables, 24 methods, 197-198, 201 scope, 147-149 tuples, 95 type parameters, 544 variables, 418 Namespaces aliasing, 213–214 defining, 481-484 methods, 198-200 nesting, 483 using directive, 64-65, 209-211 NaN (Not a Number) value, 131 Native code, 34 NDoc tool, 489 Negation operator (!), 153 Negative infinity value, 131 Negative numbers notation, 163 Negative zero value, 132 Nested items classes. 326-328 delegates, 594-595 generic types, 552-553 if statements, 142–144 iterators, 762-763 namespaces, 210, 483 using directive, 211-212 .NET Compact Framework, 976 .NET Core, 975, 977-978 .NET frameworks description, 993 garbage collection, 489-491, 983-984 multiple, 39-43 overview, 3 standard, 42-43 versioning, 40-42 .NET Micro Framework, 976 Net namespace, 483 .NET Native feature, 993 .NET Standard version, 978-979

new modifier in base class overriding, 349-353 new operator arrays, 100, 103 constructors, 294-295 objects, 260-261 projections, 668-669 value types, 426-427 Newlines escape sequence, 58-59 preprocessor directives, 186 variations, 66 NGEN tool, 980 No preemption condition in deadlocks, 930 NodeType property expression trees, 623 Non-nullable reference type properties, 303-306 None task continuation option, 831 Normal continuation, 829 Normal form for parameters, 227 Normalized data, 682 Not a Number (NaN) value, 131 NOT operators inequality, 150-151 logical, 153 Notifications for thread synchronization, 928-929 NotImplementedException type, 248 NotNull attribute, 307 notnull constraints, 560 NotNullIfNotNull attribute, 307–308 NotNullWhen attribute, 307–308 NotOnCanceled task continuation option, 833 NotOnFaulted task continuation option, 832 NotOnRanToCompletion task continuation option, 832 nowarn preprocessor directive option, 190-191 NuGet packages invoking, 477-479 references, 475-477 referencing, 473 Null character escape sequence, 57 Null-coalescing operator, 157-160 Null-conditional operator dereferencing operations, 513 null checks, 86, 630 thread synchronization, 928 working with, 158-161

Null-forgiving operator (!), 160-161, 634 null modifier, 308-309 null references, dereferencing, 85 null values checking for, 85-86 collections, 753 dereferencing, 87 pointers, 964-965 programming with, 155–157 publish-subscribe pattern, 630–632 strings, 69-70 types allowing, 84–85 Nullable attributes, 306–308 #nullable directive, 88, 187, 193 nullable modifier reference types, 71 strings, 70 type declarations, 84-85 Nullable reference types default values, 548 nullable modifier, 84 overview, 70-71, 87-89 preprocessor directives, 193 Nullable values array initial values, 104 default values, 548 description, 86 example, 538-539 struct constraints, 561 Nullable<T> type, 87, 308, 561 NullReferenceException type delegates, 644 dereferencing null values, 85, 87, 513 description, 248 reference type nullability, 88 thread synchronization, 928 Numeric types decimal, 49 floating-point, 47-49 hexadecimal notation, 52-54 integers, 46-47 literal values, 49–50 round-trip formatting, 54-55

0

Object class derivation from, 363–365 dynamic objects, 805–806 Object-oriented programming encapsulation, 257 inheritance, 257–259

overview, 256-257 polymorphism, 259 Objects. See also Classes associated data, 314 CTS, 990 defined, 260 dynamic programming, 801–802 expression trees, 618-619 filtering, 666-667 identity vs. equality, 456-460 initializers, 296-297 member overriding, 451-464 resurrecting, 507-508 ObsoleteAttribute, 797, 799-800 OfType<T>() operator, 693 One-to-many relationships example, 680–681 inner joins, 686-688 OnlyOnCanceled task continuation option, 832 OnlyOnFaulted task continuation option, 833 OnlyOnRanToCompletion task continuation option, 833 Operands description, 122 evaluation, 126 Operational polymorphism, 232 OperationCanceledException type, 908, 911 operator keyword, 466 Operators assignment, 24-25 associativity, 124-125 binary, 123–124 bitwise, 162–167, 181–182 characters in arithmetic operations, 127-128 compound assignment, 132, 468 concatenation, 126–127 conditional, 154-155 constant expressions and locals, 137–138 constraints, 567-568 decrement, 133-137 delegates, 633-634 description, 121 evaluation, 125 floating-point equality, 129-132 increment, 133 logical, 151-153, 164-167 with null, 155-157

null-coalescing, 157-158 null-conditional, 158-161 null-forgiving, 160-161 overriding, 464-472 overview, 122 precedence, 124-125, 194 relational and equality, 150-151 shift, 163-164 special floating-point characteristics, 128 - 129thread-safe, 137 unary, 122-123 Optional parameters, 234–238 OR operations bitwise operators, 164-165 constraints, 568 enums, 444-445 logical operators, 151-152 orderby clause, 716-717 OrderBy() method, 676-678 OrderByDescending() method, 678 Ordering collections, 735–736 out parameters conversions, 78 properties, 291 out type parameter modifier, 575-577 Outer joins, 679, 688-691 Outer variables in lambda expressions, 611-616 OutOfMemoryException type, 514, 520 Output, console, 28-33 Output parameters, 220-223 Overflow, buffer C# vs. C++, 109-110 managed execution, 986 type safety, 35, 984 unsafe code, 962 Overflow of integers, 528-530 OverflowException type, 73, 529 Overloading constructors, 298-300 methods, 231-234 override keyword, 349-351 Overriding assignment operators, 468 Base class. See Base class overriding binary operators, 466-467 comparison operators, 464-465 conversion operators, 470-472 Equals(), 455-464

GetHashCode(), 453–455, 463–464 logical operators, 468 methods, 349–351 object members, 451–464 operators, 464–472 ToString(), 452–453 unary operators, 468–470

Ρ

P/Invoke. See Platform Invoke (P/Invoke) Packages, invoking, 477–479 Pair<T> type iterators, 760, 764 struct vs. class, 763 Parallel class, 897-898 Parallel iterations loops, 895–905 overview, 895 performance, 899–900 PLINQ queries, 905–911 Parallel LINQ (PLINQ), 814 canceling queries, 908–911 parallel queries, 905-911 running queries, 670-671, 905-908 Parallel loops breaking, 904–905 canceling, 901-903 exception handling, 900-901 for, 895-898 foreach, 898-899 options, 903-904 performance, 899-900 Parallel programming, 818 ParallelEnumerable class, 670, 906-907 ParallelLoopResult class, 905 ParallelLoopState class, 905 ParallelOptions class, 904 ParallelQuery<T> class, 911 ParameterExpression expression trees, 623 Parameterized generic types, 539-540 Parameters anonymous methods, 607-608 arrays, 226-229, 552 catch blocks, 516 constraints. See Constraints constructors, 294, 299-300 declaring, 205 events, 645 extension methods, 322

finalizers, 495 generics, 542, 544-545, 549-551 in.223 indexers, 752 lambda expressions, 606 Main(), 214-216 matching caller variables with, 218 method resolution, 238-239 methods, 197, 201 optional, 234–238 out, 220-223 reference types, 218-220 return by reference, 223-225 statement lambdas, 602-604 types, 949-951 value, 217–220 Parent types, 258, 336 Parentheses () casts, 72, 339 collection initializers, 655 declaration lists, 205 lambda expressions, 603 logical operators, 152 operator precedence, 125 query expressions, 723 tuples, 92 Parse() method conversions, 76, 79 enum, 442 FlagsAttribute, 796-797 metadata, 772-773 Parsing types, 77–79 Partial classes defining, 329–330 methods, 330-332 Partial interface refactoring, 405 Partial methods description, 208 interface refactoring, 405 PascalCase description, 15–16 field names, 281 interfaces, 379 namespaces, 482 properties, 282 tuples, 95 type names, 17 Pass-by-reference, 640 Passed by reference variables, 220 Passed by value arguments, 217

Passing anonymous methods, 607 arrays, 226 command-line arguments, 215 delegates, 509, 597-598, 604 instances, 419 method return values, 202 methods as arguments, 590–592, 596 null values, 85 out parameters, 220 read-only references, 223 this keyword, 270, 426 values to methods, 82, 217 variables by reference, 219 variables to methods, 197 Pattern matching is operator, 365-371 with null, 156 polymorphism, 373 positional, 369 properties, 369-370 recursive, 370-371 switch statements, 179, 371-372 tuples, 368 types, var, and const, 366-368 Peek() method, 747 Percent signs (%) compound assignment, 132 overriding, 466, 468 precedence, 124 remainder operation, 123 Performance CLL 985-986 hash codes, 454 multithreading, 818–819 parallel iterations, 899–900 Periods (.) fully qualified method names, 198 nested namespaces, 210, 483 null-conditional operator, 158 Pi calculations, 895-898 Platform interoperability delegates, 971-972 overview, 947-948 P/Invoke, 948–960 pointers and addresses, 960–970 Platform Invoke (P/Invoke) description, 948 error handling, 953–955 external functions, 948-949, 956-958

function pointers, 960 parameter data types, 949-951 references, 951-952 SafeHandle, 955-956 sequential layout, 952-953 wrappers, 959 Platform portability CLI, 985 managed execution, 35 preprocessor directives for, 188 PLINQ. See Parallel LINQ (PLINQ) Plus signs (+) addition, 123 characters, 127 compound assignment, 132 delegates, 633-634, 650 increment operator, 133 overriding, 464, 466-469 precedence, 124 strings, 126–127 unary operator, 122-123 Pointers assigning, 964-965 declaring, 963-964 dereferencing, 968–970 fixing data, 965-967 function, 960 P/Invoke, 951-952 vs. ref, 951 referent member access, 970 stacks, 967-968 unsafe code, 961–963 Polling tasks, 826–828 Polyfill code, 526 Polymorphism abstract classes, 361-363 interfaces, 380-384 operational, 232 overview, 259 pattern matching, 373 with protected interface members, 406 - 411Pools temporary, 419 threads, 816, 824, 850-851 Pop() method, 534–537, 747–748 Positional pattern matching, 369 Positive infinity value, 131 Positive zero value, 132 Postfix operators, 134-136 #pragma directive, 187-188, 190-191

Precedence of operators, 124-125, 194 Precision of floating-point types, 47-48, 128 - 129Predefined attributes, 797 Predefined types, 45 Predicates delegates, 621, 666-667 filters, 715 lambdas, 593 PreferFairness task continuation option, 832 Prefix operators, 134–136 Prefixes for hexadecimal notation, 53 Preprocessor directives excluding and including code, 188 line numbers, 191 list of, 186-188 nullable references, 193 purpose, 186 symbols, 189 visual code editors, 191-193 private access modifier description, 481 inheritance, 341-342 interface refactoring, 402 nested classes, 328 private internal access modifier, 481 Private members for information hiding, 274-276 private protected access modifier, 402-403 Procedural programming, 195 Process class multithreading, 815 notifications, 885 Processes, description, 815 ProcessExit events, 503-507 Processor-bound latency, 814 Projections anonymous types, 698–699 collections, 668-669 query expressions, 706, 708-711 Projects creating, 9–10 invoking, 477-479 referencing, 473-475 Properties attributes, 783-787 automatically implemented. See Automatically implemented properties

calculated, 287-289 declaring, 277-279 getters and setters, 289–291 guidelines, 281-283 interface refactoring, 401 internals, 291-293 lazy loading, 508 nameof operator, 285 overriding, 346-347 overview, 276-277 pattern matching, 369–370 read-only and write-only, 286-287 retrieving, 771-772 static, 318-319 strings, 66-70 structs, 425-426 unallowed parameter values, 291 with validation, 283-285 PropertyChanged event, 782 PropertyInfo class attributes, 788, 790 dynamic invocation, 777 protected access modifier description, 481 inheritance, 342–344 interface refactoring, 402 protected interface members, encapsulation and polymorphism with, 406–411 protected internal access modifier, 480 - 481public access modifier description, 481 interface refactoring, 402 on type declarations, 479–480 Public constants, 324 publish command, 11–12 Publish-subscribe pattern delegate invocation, 629-632, 634 - 636delegate operators, 633-634 encapsulation, 641 error handling, 637–640 hooking up publishers and subscribers, 628-629 method returns and pass-byreference, 640 multicast delegate internals, 636-637 null checks, 630–632 publishers, 627-628

subscriber methods, 626–627 Pulse() method, 920 Pure virtual functions, 361 Push() method, 534–537, 747

Q

Quantums, 817 Queries, parallel, 670–671, 905–911 Query continuation clauses, 721–722 Query expressions deferred execution, 711-715 distinct members, 723-724 filters, 715-716 grouping, 718–721 introduction, 706-708 as method invocations, 724-725 overview, 705-706 projections, 708-711 query continuation clauses, 721–722 sequences, 722–723 sorting, 716-718 tuples, 710–711 Queryable class delegates, 620 queryable extensions, 694–695 Question marks (?) command-line option, 783 conditional operators, 154-155 null-coalescing operator, 157–158 null-conditional operators, 158-160 nullable modifier, 70, 85 Queue<T> class, 658, 748 Oueues collections, 748 finalization, 298, 500-501 thread synchronization, 920, 939

R

\r
 escape sequence, 58
 newlines, 66
Race conditions
 increment and decrement operators,
 137
 multithreading, 820–821
 thread synchronization, 916
Range type, 112
Range variables in query expressions,
 707–708, 721
Ranges for arrays, 101, 111–112

Rank members, 114-115 Ranks of arrays, 101-102 Read() method console input, 27, 845 interlocks, 927 Read-only automatically implemented property declaring, 325-326 reference-type, 305-306 Read-only pass by reference parameters, 223 Read-only properties defining, 286-287 strings, 67 Read-only structs, 423–424 Read/write non-nullable reference type properties, 304-305 Readability vs. comments, 32-33 delegates, 594 digit separators, 52 enums, 437 generics, 543 if statements, 183 importance, 203 indentation, 146 methods, 18 parentheses, 125 refactoring for, 204-205 switch statements, 179 whitespace, 21-22 ReadAllTextAsync() method, 874 ReadAsync() method, 864 ReadKey() method, 27 ReadLine() method console input, 26–27 invoking, 197–198 readonly modifier, 324-326 Recursion infinite, 231 iterators, 762-763 methods, 229-231 pattern matching, 370-371 Redimensioning arrays, 114 Reentrant locks, 930 ref parameters for properties, 291 Refactoring classes, 336-337 interface features, 401-405 into methods, 204-205

ReferenceEquals() method description, 364 with null, 156 objects, 456-458 References and reference types array initial values, 104 assemblies, 472-479 covariance, 576 default values, 548 garbage collection, 491-493 generic instantiation, 583-584 identity vs. equality, 456-459 invoking, 477-479 libraries, 473-475 new operator, 426 non-nullable properties, 303-306 NuGet packages, 475-477 overview, 81-84 parameters, 218-220 vs. pointers, 951-952 vs. value, 419-421 Referent types member access, 970 pointers, 963-964 Reflection description, 769 dynamic programming, 801–802 generics, 779-781 member invocation, 773-779 metadata, 770-773, 992 overview, 770-771 Reflection class delegates, 598 metadata, 772 __reftype keyword, 17 ___refvalue keyword, 17 #region directive, 187, 191-193 Register() method, 846 Registration assemblies, 989 finalization activities, 503-504 token cancellation, 846 RegularExpressions class, 199 Relational operators, 150-151 ReleaseHandle() method, 956 Remainder operations binary operator, 123 compound assignment, 132 Remove() method delegates, 558, 634, 650-651

dictionary elements, 741 lists, 733 strings, 69 RemoveAt() method, 733 Replace() method, 64, 69 Representation errors for floating-point types, 128-129 ReRegisterFinalize() method, 507-508 Reserved keywords, 15, 17 Reset events for thread synchronization, 934-937 Reset() method, 659 Resize() method, 114 Resolution of methods, 238-239 Resource cleanup description, 493 deterministic finalization, 262, 496–500 exception propagating from constructors, 507 finalizers, 493–496 forcing, 503-507 garbage collection, finalization, and IDisposable, 500–501 guidelines, 501-502 resurrecting objects, 507-508 Results, operator, 122 Resurrecting objects, 507–508 Rethrowing exceptions, 517-518, 522-523, 527-530 Return attributes, 785–786 Return by reference parameters, 223–225 return statement, 206–207 Return values async, 864, 868-870 asynchronous void methods, 877-881 declaring, 206-208 Main(),214-216 methods, 197-198, 202 ReadLine(), 26-27 Reverse accessing arrays, 100 Reverse() method arrays, 112 collections, 693 strings, 116-117 Right-associative operators, 125 Right outer joins, 679 Root references in garbage collection, 490 Round-trip formatting, 54-55 Rounding floating-point types, 48, 128 - 129

Run() method asynchronous tasks, 825-826 preference for, 847-848, 914 RunContinuationsAsynchronously task continuation option, 834 Running source code, 3–4 RunProcessAsync() method, 883 Runtime CLI, 982-984 defined, 35 description, 35 purpose, 974 Runtime callable wrappers (RCWs), 945 Runtime.InteropServices. COMException type, 514 RuntimeBinderException type, 802, 804, 810

S

SafeHandle class, 955–956 sbyte type, 46 Schedulers for tasks, 824, 887-889 Scope captured outer variables, 612 code blocks, 147-149 methods, 201 SDK (software development kit), 3 sealed access modifier base class overriding, 353-354 interface refactoring, 404 sealed classes, 345 Sealed classes, 345 Searching dictionaries, 741 lists, 736–738 Security buffer overflows, 110 code access, 35 exposing holes in, 962–963 hash codes. 454 obfuscation, 36 SEHException type, 514, 519 select clauses in query expressions, 707-708 Select() method anonymous types, 698-699 LINQ queries, 906 outer joins, 691 projections, 668–669 Selecting into anonymous types, 698-699 SelectMany() method outer joins, 688-691 query expressions, 722-723 Semantic relationships, 388 Semaphore class reset events, 937-938 thread synchronization, 934 SemaphoreSlim class, 937–938 Semicolons (;) ending statements, 20 for loops, 171–172 preprocessor directives, 189 SequenceEquals() operator, 693 Sequences in query expressions, 722–723 Sequential invocation, 634–636 Sequential layout, 952-953 Serializable exceptions, 526 SerializableAttribute, 526 SerializationInfo type, 526 set keyword for properties, 278-279 Set() method for thread synchronization, 934 SetResult() method, 885 setters access modifiers, 289-291 properties, 67, 278-279 SetValue() method, 777 Shared collection states, 660 Shared Source compiler, 976 Shift operators, 163–164 Short-circuiting operators asynchronous methods, 868 conditional, 154 logical, 152 null-coalescing, 157 null-conditional expressions, 159 short type, 46 SignalAndWait() method, 933 Signatures constructors, 299-300 deconstructors, 311 interfaces, 396 methods, 147, 231-234 Signed numbers, 162-163 Significant digits in floating-point types, 48 Silverlight compiler, 976 Simultaneous multithreading, 815 Single inheritance, 345 Single-line comments, 32

Single quotes (') characters, 57 escape sequence, 57 Single-threaded programs, 816 Size of arrays, 103-105, 114 Sleep() method, 850-851 Software development kit (SDK), 3 Sort() method arrays, 112 collections, 734-735 lists, 733 Sorted collections, 745–747 SortedDictionary<TKey, TValue> class, 745-747 SortedList<T> class, 745–747 Sorts bubble, 588-602 collections, 734–735 query expressions, 716-718 standard query operators, 676–678 Source code compiling, 3-4, 10-11, 34-35 creating, 3-4 debugging, 8-9 editing overview, 3-4 editing with dotnet CLI, 4-6 editing with Visual Studio 2019, 6-8 essential, 12-13 running, 3-4 Special floating-point characteristics, 128 - 129Specialized types, 258-259 Splitting statements across lines, 20 Square brackets ([]) arrays, 101–103, 108 attributes, 783-784 indexers, 750 null-conditional operators, 158-160 Stack class, 534–537 Stack unwinding, 217 Stack<T> class collections, 658-659, 747 declaring, 581, 779 generics, 542-543 StackOverflowException type, 248, 514, 520 Stacks collections, 747 exception handling, 521 methods, 216-217

pointers, 967-968 rethrowing exceptions, 517-518 thread synchronization, 939 for undo operations, 540-542 value types, 419 Stand-alone executables, 11-12 Standard query operators anonymous types, 695–703 collections, 653-654 deferred execution, 672-676 element counting, 671-672 example code, 691-692 filters, 666-667 join, 678-691 list of, 693 overview, 663-666 parallel queries, 670–671 projections, 668-669 queryable extensions, 694–695 sorting, 676–678 Start() method, 406-407, 826, 829 StartNew() method, 847-849, 914 StartsWith() method, 63 Statement lambdas, 601-604 Statements delimiters, 19-20 vs. methods, 202–203 multiple on one line, 20 splitting across lines, 20 without semicolons, 20 States collections, 660 iterators, 757-759 STAThreadAttribute,945 Static classes, 319-321 Static compilation vs. dynamic programming, 807–808 static keyword, 311-313 Static members associated data, 314 constructors, 316-318 fields, 311-314 interface refactoring, 401 methods, 315–316 overview, 311 properties, 318-319 strings, 62-63 Stop() method, 905 Store() method, 270 Storing with files, 270-273

reference types, 419-421 value types, 418-419 StreamingContext type, 526 StreamReader class async methods, 864 data retrieval, 273 Streams, asynchronous, 870–874 StringBuilder type, 69, 557 Strings as arrays, 115–117 comparing, 56 concatenating, 61, 126–127 conversions, 76-77 description, 59 directives, 64-65 enum conversions, 441-443 format, 29-30 formatting, 65-66 immutability, 26, 67-69, 968-970 vs. integers, 240–241 interpolation, 28-30, 61-62 length, 66–67 literal values, 59-61 locks, 924-925 methods, 62–64 modifying, 69 newlines, 66 null values. 69-70 nullable modifier, 70 nullable reference types, 71 properties, 66-70 reversing, 116–117 void values, 69 Strong references in garbage collection, 491-493 StructLayoutAttribute, 952-953 structs vs. classes, 763 constraints, 560-561 declaring, 422-423 generics, 544-545 initializing, 424–426 readonly, 423 unmanaged, 952-953 Structural equality of delegates, 608-609 Structured programming, 195 Subscribers delegate invocation, 629-632 events, 645 exception handling, 637–640

hooking up, 628-629 methods, 626-627 Subscriptions. See Publish-subscribe pattern Subtraction binary operator, 123 compound assignment, 132 decrement operator, 133 unary operator, 122-123 Subtypes, 258, 336 Suffixes attributes, 786 literal values, 51-52 numeric types, 46 Sum() function, 693 Super types, 258, 336 SuppressFinalize() method, 500-501 Surrogate pairs, 57 switch statements goto in, 184-185 overview, 141 pattern matching, 371–372 working with, 176-179 Symbols, preprocessor, 189 Synchronization lock statement, 432-434 thread. See Thread synchronization Synchronization context with task schedulers, 887-889 Synchronized method, 925 Synchronous delegates, 824 Syntax identifiers, 15-16 iterators, 755 keywords, 13–15, 17 Main(), 18-19 methods, 18 tuples, 92 type definitions, 17 variables, 22–23 System.Action delegates, 592-594 System.ApplicationException type, 247, 514 System.ArgumentNullException type, 247, 285, 513-514 System.ArithmeticException type, 248 System.Array class, 113-114 System.Array.Reverse() method, 112, 116-117 System.ArrayTypeMismatchException type, 248

System.Attribute class, 787 System.AttributeUsageAttribute class, 793-795, 797 System.Boolean class, 56 System.Char class, 56 System.Collections.Generic class linked lists, 749 stacks, 542-543 System.Collections.Generic. ICollection<T> interface collection initializers, 654-655 element counting, 671-672 members, 730-731 System.Collections.Generic. IEnumerable<T> interface. See IEnumerable<T> interface System.Collections.Generic. IEnumerator<T> interface, 658-662 foreach loops, 658–662 iterators, 755-756, 764 yield statement, 767 System.Collections.Generic.List<T> class, 736-738 System.Collections.Generic. Stack<T> type, 658-659 System.Collections.Generics namespace, 199 System.Collections.IEnumerable interface, 760 System.Collections.IEnumerator interface, 658-662 System.Collections.Immutable library, 939 System.Collections.Stack class, 534-537 System.ComponentModel class, 953 System.Console class input methods, 26–27, 197 newlines, 59, 66 output methods, 19, 28-33, 197 round-trip formatting, 54-55 System.Convert type, 76 System.Data namespace, 199 System.Delegate class assignment operators, 634, 650 constraints, 558-559 internals, 597-598, 636-637 System.Diagnostics class debugging with, 799 notifications, 885

nullable attributes, 306-309 processes, 815 System.Drawing class, 199 System.Dynamic.DynamicObject class, 808-811 System.Dynamic. IDynamicMetaObjectProvider interface, 808 System. Enum class, 439, 442 System.Environment class command-line arguments, 19, 216 new lines, 66 thread synchronization, 933 System. EventArgs class, 645-647 System.EventHandler<T> class, 647-648, 650-651 System.Exception type, 511-512, 514 catch blocks, 518-520 description, 247 System.FormatException type, 244, 247 System. Func delegates, 592–594 System.GC class finalization, 500 finalizers, 496 garbage collection timing, 490 resource cleanup, 506–508 System.Index type, 112 System.IndexOutOfRangeException type, 247 System.IntPtr class, 951, 963 System.InvalidCastException type description, 247 generics, 543 using, 472 System.InvalidOperationException type. See InvalidOperationException type System. IO class, 199, 520 System.IO.DirectoryInfo class extension methods, 321 inner joins, 682 System.IO.FileAttributes class, 443 System.IO.FileInfo class inner joins, 682 projections, 668-669, 717-718 query expressions, 710 System.IO.FileStream class, See FileStream class System.Lazy<T> class, 509-510 System.Linq.Async NuGet package, 875

System.Ling class, 199, 684-688 System.Ling.Enumerable class, See Enumerable class System.Ling.Extensions.Enumerable class, 677 System.Linq.ParallelEnumerable class, 670, 906-907 System.Linq.Queryable class delegates, 620 queryable extensions, 694 System.MulticastDelegate class constraints, 558-559 internals, 597-598, 636-637 System namespace, 199 System.Net namespace, 483 System.NotImplementedException type, 248 System.NullReferenceException type. See NullReferenceException type System.Object class derivation from, 363–365 dynamic objects, 805-806 System.ObsoleteAttribute, 797, 799-800 System.OutOfMemoryException type, 514, 520 System.OverflowException type, 73, 529 System.Range type, 112 System.Reflection class delegates, 598 metadata, 772 System.Runtime.CompilerServices. CallSite<T> type, 805-806 System.Runtime.CompilerServices. CompilerGeneratedAttribute, 293 System.Runtime.ExceptionServices class, 517 System.Runtime.InteropServices class SafeHandle, 955-956 unmanaged exceptions, 519 System.Runtime.Serialization type, 526 System.Security.AccessControl. MutexSecurity class, 932-933 System.StackOverflowException type, 248, 514, 520 System.STAThreadAttribute,945

System.String type, 59 System.Text class description, 199 type parameters, 557 System.Text.RegularExpressions class, 199 System.Text.StringBuilder type class, 69, 557 System.Threading class, 199, 850-851 System.Threading.CancellationToken class. See CancellationToken class System.Threading.Interlocked class, 137, 926-928 System.Threading.ManualResetEvent class, 934, 937 System.Threading.Monitor class locks, 432 thread synchronization, 918–920, 923-924 System.Threading.Mutex class, 932–933 System. Threading. Tasks class, 199, 823, 914 System.Threading.Tasks. TaskCanceledException type, 846-847 System.Threading.Tasks. TaskScheduler class, 887 System.Threading.Thread class, 823 System.Threading.WaitHandle class, 933-934 System.Timers class, 944 System.Type class generic parameters, 780 metadata, 770-771 type parameters, 779 System.ValueTuple class, 96-98, 550-551 System.ValueType class, 427, 771 System.Web class, 199, 483 System.Windows class, 200 System.Windows.Forms class, 944 System.Xml namespace, 200

Т

\t escape sequence, 58
Tabs escape sequence, 58
Task-based Asynchronous Pattern
 (TAP), 823
 async/await syntax, 861–867, 890–891
 async return types, 869–870

asynchronous lambdas and local functions, 881-887 asynchronous streams, 870-874 await operator, 892-893 await using statement, 874–875 complexity, 859-861 description, 814 high-latency example, 856–858 IAsyncDisposable, 874-875 LINQ with IAsyncEnumerable, 875-877 overview, 853 return types, 877-881 synchronization context, 887-889 synchronous issue example, 854–856 task schedulers, 887-889 ValueTask<T> returns, 861–867 Windows UI, 889-891 Task class, 823 asynchronous tasks, 825–826 thread synchronization, 914 timers, 944 Task.Factory class, 847-848, 914 Task Parallel Library (TPL) asynchronous complexity, 859-861 asynchronous example, 856-858 cooperative cancellation, 843-847 description, 814 for loop parallel iterations, 897 foreach loop parallel iterations, 898-899 performance, 899–900 purpose, 823-824 thread synchronization, 914 threads pools, 851 TaskCanceledException type, 846-847 TaskCompletionSource<T> class, 884-885 TaskContinuationOptions enums, 831-834 Tasks asynchronous. See Asynchronous tasks canceling, 843-849 continuation, 829-836 description, 816 disposability of, 849 exceptions, 836-840 long-running, 848–849 polling, 826-828 schedulers, 824, 887-889

TaskScheduler class, 887 TaskScheduler property, 904 Temporary storage pools reference types, 421 value types, 419 TemporaryFileStream class, 495-497 Ternary operator, 154 Text class description, 199 type parameters, 557 ThenBy() method, 676–678 ThenByDescending() method, 678 this keyword class members, 266-270 constructors, 300-301 extension methods, 322 locks, 924-925 nested classes, 328 static methods, 316 Thread class, 823, 850–851 Thread pools description, 816 multithreading, 823 Thread-safe code and operations delegate invocation, 632 description, 816, 917 event notifications, 929 increment and decrement, 137 Thread synchronization best practices, 929-931 COM threading model, 945 concurrent collection classes, 938-939 deadlocks, 929-930 event notification, 928-929 Interlocked class, 926-928 local variables, 917-918 locks, 920–925, 931 monitors, 918-920 Mutex class, 932–933 need for, 931 overview, 913-914 purpose, 914-917 reset events, 934-937 semaphores, 937–938 task return, 922–923 thread local storage, 939-943 timers, 943-944 volatile fields, 926 WaitHandle class, 933-934 Threading class, 850-851

ThreadLocal<T> type, 940-941 ThreadPool type, 850-851 Threads description, 816 exceptions, 840-843 local storage, 939–943 multithreading. See Multithreading pools, 850-851 synchronization. See Thread synchronization ThreadStaticAttribute, 941-942 Throw() method, 517-518, 521 throw statements, 249-251, 512 ThrowIfCancellationRequested() method, 847 Throwing exceptions, 512 in catch blocks, 521 error reporting, 249-251 error trapping, 241 stack information in, 517-518 Tildes (~) complement operator, 167 finalizers, 494 list searches, 736 overriding, 468 Time slices, 817-818 Timers class, 944 Timers for thread synchronization, 943-944 ToArray() method, 674-675 ToAsyncEnumerable() method, 876-877 ToCharArray() method, 116 ToDictionary() method, 674-675 ToEnumerable() method, 876 ToList() method, 674-675 ToLookup() method, 674-675 ToLower() method, 64 Torn reads, 917 ToString() method conversions, 77 description, 364 enum, 441, 447 FlagsAttribute,796-797 overriding, 452-453 Total ordering collections, 735–736 ToUpper() method, 64 TPL. See Task Parallel Library (TPL) Trace() method, 799 TRACE preprocessor identifier, 799 Trapping errors, 241–246

Trim() method, 64 TrimEnd() method, 64 TrimStart() method, 64 TrimToSize() method lists, 731-733 queues, 748 True/false evaluations, 55 true operator, overriding, 468–470 Try blocks, 242-244 TryParse() method attributes, 791–793 conversions, 77-79 dynamic invocation, 777 enum, 442 Tuples declaring and assigning, 92-96 generics, 550-552 GetHashCode() and Equals() overriding, 463-464 groups, 720-721 pattern matching, 368 projections, 669 query expressions, 710-711 return values, 207-208, 222-223 System.ValueTuple type, 96–98 Two-dimensional arrays, 102, 104-105 Two's complement notation, 162–163 Type checking, 984 Type class generic parameters, 779-780 metadata, 770-771 type parameters, 779 Type parameters cascading, 552 constraints. See Constraints contravariance, 577-579 covariance, 575-577 generics, 542, 545 lists, 205 multiple, 549-551 names, 544 null modifier, 308-309 obtaining, 780-781 type of, 779 Type safety, 537 anonymous types, 700-701 CLI, 984 generics, 543 managed execution, 35

typeof() method attributes, 789 locks, 924-925 reflection, 771-773 Types anonymous. See Anonymous types arrays. See Arrays Boolean, 55–56 character, 56 conversion overview, 72-77 CTS, 990 decimal, 49 declarations, access modifiers on, 479-480 default, 50-52 definitions, 17 delegates, 590-594, 647 description, 23 dynamic, 803 exceptions, 511–514 floating-point types, 47–49 generics, 540 hardcoding values, 50 hexadecimal notation, 52-54 implicitly typed local variables, 89–90 integers, 46-47 lambda expressions, 605 local variables, 23 methods, 197-198, 200-201 nested, 552-553 null allowed, 84-85 null checks, 85-86 nullable reference, 87-89 nullable values, 86 overview, 45 parameters, 949-951 parsing, 77-79 pattern matching, 366-368 reference, 81-84 retrieving, 771–772 return values, 206-208 strings. See Strings tuples, 92-98 Unicode standard, 56 unmanaged, 963 from unmanaged structs, 952-953 value. See Values and value types verifying, 365–366 well-formed. See Well-formed types

U

\u escape sequence, 58 uint type, 46 ulong type, 46 Unary expression trees, 618–619 Unary operators overriding, 468-470 plus and minus, 122–123 UnauthorizedAccessException type, 527,901 Unboxing operation, 428–431, 434–436 Unchecked conversions, 73–75, 528–530 unchecked keyword, 75, 530 Uncompress() method, 379 #undef directive, 187, 189 Underscores (_) digit separators, 52 field names, 281 identifier names, 16-17 variable names, 24 VB line continuation character, 20 Undo operations generics for, 540-542 stacks for, 534-537 Unhandled exceptions description, 241 parallel loops, 900-901 reporting, 520 tasks, 836-840 threads, 840-843 UnhandledException type, 841 Unicode standard character representation, 56-58 escape sequence, 58 localized applications, 56 Union() operator, 693 Unity .NET frameworks, 39 Unmanaged code and types buffer overflows, 109 calls into, 948-949 constraints, 559-560 description, 34 exceptions, 519 guidelines, 960 parameters, 949-951 performance, 985–986 pointers, 951, 960, 963 resource cleanup, 503–506 stack allocation, 967 structs, 952-953

UnobservedTaskException type, 840 Unreachable end points in methods, 206-207 Unsafe code, 947 delegates, 971-972 platform interoperability. See Platform interoperability pointers, 961-963 unsafe modifier, 961-962 Unwrap() method, 859-860 UserName class, 933 ushort type, 46 using directive aliasing, 213-214 deterministic finalization, 496–500 namespaces, 209–211 nested, 211-212 strings, 64-65 using static directive strings, 64–65 working with, 212-213

V

Validation, properties with, 283-285 value keyword for properties, 278–279 Values and value types boxing, 428-436 CTS, 990 description, 418 enums. See enum values generic instantiation, 582-583 hardcoding, 50 immutable, 424 inheritance and interfaces, 427 from iterators, 755-762 lock statement, 432–434 new operator, 426-427 overview, 81-82, 417 parameters, 217-218 vs. reference, 419-421 structs, 422-427 variables, 418-419 Values property for sorted collections, 746 ValueTask<T> class, 864, 867-869, 876-877 ValueTuple class, 550-551 ValueType class, 427, 771 var keyword pattern matching, 366–368 type declarations, 90

Variable parameters, defining index operators with, 752 Variables anonymous types, 695–701 copying, 418-419 declaring, 23-24 description, 22-23 for loops, 170 foreach loops, 174 immutable, 26 implicitly typed local, 89-90 instance fields, 262-265 lambda expressions, 611-616 parameters, 197 query expressions, 707-708, 721 reference types, 84, 419-421 scope, 147-149 thread synchronization, 917-918 tuples, 92–96 value types, 82, 418–419 working with, 25 Variadic generic types, 552 Variance. See Contravariance; Covariance Variants, 90 Verbatim strings interpolation, 61-62 working with, 59-60 Versioning C# 8.0 and later, 398–400 encapsulation and polymorphism with protected interface members, 406-411 .NET frameworks, 40-42 overview, 396-397 pre C# 8.0, 397–398 refactoring features, 401-405 Vertical bars (|) bitwise operators, 164 compound assignment, 167 logical operators, 151–152 overriding, 466, 468 Vertical tabs escape sequence, 58 Virtual abstract members, 357-360 Virtual Execution System (VES) CLI, 982 description, 994 managed execution, 34, 974 runtime, 35 Virtual functions in C++, 361

Virtual methods overridden, 355-356 overriding, 346-349 virtual modifier base class overriding, 346–349 interface refactoring, 404 VirtualAllocEx() method, 950 VirtualMemoryManager class, 949 Visual Basic language vs. C# global methods, 204 global variables and functions, 311 Imports directive, 210 line-based statements, 20 Me keyword, 268 named arguments, 238 redimensioning arrays, 114 variable declarations, 90 void type, 72 Visual code editors, 191-193 Visual Studio 2019 CLI, 3-4 code building and executing, 13 debugging with, 9 NuGet references, 476–477 preprocessor directives, 192–193 project and library references, 474 - 475working with, 3-4, 6-8 void type asynchronous method returns, 877-880 partial methods, 332 pointers, 969 return values, 207 strings, 69, 71-72 Volatile fields, 926 volatile modifier, 926

W

Wait() method asynchronous requests, 860 asynchronous tasks, 826 reset events, 934, 936–937 WaitAll() method asynchronous tasks, 826 thread synchronization, 933 WaitAny() method asynchronous tasks, 826 thread synchronization, 933 WaitForPendingFinalizers() method, 496,506 WaitHandle class, 933-934 WaitOne() method, 934, 936 #warning directive, 187, 189–190 Warnings method overriding, 349 preprocessor directives, 186-191 Weak references in garbage collection, 491-493 Web class, 199, 483 Well-formed types assembly references, 472-479 encapsulation, 479-481 garbage collection, 489-493 lazy initialization, 508–510 namespaces, 481–484 overriding object members, 451-464 overriding operators, 464-472 overview, 451 resource cleanup. See Resource cleanup XML comments, 485–489 Where() operator, 666-667, 672-676 while loops, 139, 168-170 Whitespace overview, 21-22 in strings, 60 trimming, 284 Win32Exception() method, 953-955 Windows class, 200 Windows Forms, 889, 944 Windows Presentation Foundation (WPF) description, 977 high-latency example, 889–891 Windows UI applications, 889–891 WithCancellation() method, 911 Work stealing, 899 WPF (Windows Presentation Foundation) description, 977 high-latency example, 889–891 Wrapped exceptions, 246, 527–530 Wrappers with API calls, 959 Write() method console output, 29-30 invoking, 197-198

newlines, 59, 66 strings, 62 Write-only properties, 286–287 WriteLine() method console output, 29–30 invoking, 197–198 newlines, 59, 66 round-trip formatting, 54–55 strings, 62

X

x escape sequence, 58 Xamarin compiler, 976, 978 Xamarin .NET frameworks, 39 XAML (Extended Application Markup Language), 977 xcopy deployment, 989 XML (Extensible Markup Language) binding elements, 806-807 comments, 485-489, 770 delimited comments, 32 documentation files, 487-489 namespace, 200 overview, 33 reflection, 770 single-line comments, 32 XmlSerializer class, 771 XOR (exclusive OR) operators bitwise, 164–165 logical, 152-153

Y

yield statements, 15n contextual keyword, 766 requirements, 767–768 yield break, 763–764 yield return, 755–756, 760–762 Yielding values from iterators, 755–762

Z

Zero-based arrays, 99–100 Zeros division by, 131 floating-point types, 132 Zip() method, 875 This page intentionally left blank

Index of 8.0 Topics

A

Abstract classes, 357 Aggregation, 345 async returns, 880–881 Asynchronous streams, 854, 870, 872, 874 await using statement, 874

B

Buffer overflows, 110

C

Constraints, 561 Constructor overloading, 300

D

Delegate invocation, 630

Index from end operator, 99, 107, 108, 110, 112, 118 Interfaces vs. abstract classes, 414 implementation, 377, 379–380, 386, 413–414 versioning, 396–411 is operator, 365 is { } property pattern, 157

N

.NET frameworks, 41 Non-nullable reference types, 293 Null assignment for reference types, 70–71 Null-coalescing assignment, 155, 158 Null-forgiving operator, 634 Nullable reference types default values, 548 introduced, 70–71, 88 nullable modifier, 84

Ρ

Pattern matching types, 366, 368 Positional pattern matching, 369 Property matching, 371

R

Ranges, 101, 111 Read-only struct members, 423 Resource cleanup, 499–500 Reverse accessing arrays, 100

S

String interpolation, 61

T

Task-based Asynchronous Pattern, 863

U

Unmanaged constraints, 560 using statement, 499

This page intentionally left blank

Index of 7.0 Topics

A

Anonymous types, 695, 701 as operator, 374 async Main() method, 867, 922 return types, 864, 868 async/await support, 19

B

Binary values, 53

C

Constructor implementation, 300

D

Deconstructors, 309–310 Default values, 548 Delegate constraints, 558, 567 Delegates, 590 Digit separators, 52–53 dotnet CLI, 474

I

in modifier, 223 is operator, 155, 157, 365–366

L

Local functions, 882

Ν

.NET frameworks, 41 Null assignments to reference types, 88 Null checks, 155–157 Null-coalescing assignment, 155 Nullable reference types, 548

0

Operator overriding, 465 out argument, 78, 222–223

Ρ

Pattern matching is operator, 365–366 is null operator, 156 positional, 369 switch statements, 179, 372 private protected modifier, 481 Properties getters and setters, 279 validation, 283

R

Read-only pass by reference, 223 Return by reference, 223–225 Return types, tuples, 207, 222–223

S

struct declarations, 423 switch statements, 179, 372

Т

throw expressions, 512, 517 Tuples anonymous type replacement, 91 example code, 94 generics, 550–551 introduced, 81 item names, 96, 98 method overriding, 463–464 return types, 207, 222–223 variable assignment, 92

U

Unmanaged constraints, 559

V

Versioning, 397–398

Index of 6.0 Topics

A

Automatically implemented properties, 867 initializing, 281, 319 read-only, 287, 325–326 structs, 423–424, 426 await operator, 875n

C

Catch blocks, 516 Collections, 655–656

D

Delegates, 161 Dictionaries, 740

Ε

Event notifications, 928 Expression bodied methods, 208

G

Generics, 551

N

nameof() operator, 285, 513, 781 .NET frameworks, 41–42 Null checks, 157 Null-conditional operator dereferencing operations, 513 event handlers, 161 null checks, 86, 158–159, 630 Nullable reference types, 548

R

Read-only properties, 284, 286-287

S

Strings formatting, 65 interpolation, 28–30, 61 structs, 423–424, 426

U

using static directive, 64-65

V

Versioning, 397–398