



Penetration Testing and Network Defense

The practical guide to simulating, detecting, and responding to network attacks

ciscopress.com

Andrew Whitaker Daniel Newman



SHARE WITH OTHERS

Penetration Testing and Network Defense

Andrew Whitaker, Daniel P. Newman

Cisco Press

800 East 96th Street Indianapolis, IN 46240 USA

Penetration Testing and Network Defense

Andrew Whitaker and Daniel P. Newman

Copyright© 2006 Cisco Systems, Inc.

Published by: Cisco Press 800 East 96th Street Indianapolis, IN 46240 USA

All rights reserved. No part of this book may be reproduced or transmitted in any form or by any means, electronic or mechanical, including photocopying, recording, or by any information storage and retrieval system, without written permission from the publisher, except for the inclusion of brief quotations in a review.

Printed in the United States of America 5 6 7 8 9 0

Fifth Printing September 2010

Library of Congress Cataloging-in-Publication Number: 2004108262

ISBN: 1-58705-208-3

Warning and Disclaimer

This book is designed to provide information about penetration testing and network defense techniques. Every effort has been made to make this book as complete and as accurate as possible, but no warranty or fitness is implied.

The information is provided on an "as is" basis. The authors, Cisco Press, and Cisco Systems, Inc. shall have neither liability nor responsibility to any person or entity with respect to any loss or damages arising from the information contained in this book or from the use of the discs or programs that may accompany it.

The opinions expressed in this book belong to the authors and are not necessarily those of Cisco Systems, Inc.

Feedback Information

At Cisco Press, our goal is to create in-depth technical books of the highest quality and value. Each book is crafted with care and precision, undergoing rigorous development that involves the unique expertise of members from the professional technical community.

Readers' feedback is a natural continuation of this process. If you have any comments regarding how we could improve the quality of this book or otherwise alter it to better suit your needs, you can contact us through e-mail at feedback@ciscopress.com. Please make sure to include the book title and ISBN in your message.

Trademark Acknowledgments

All terms mentioned in this book that are known to be trademarks or service marks have been appropriately capitalized. Cisco Press or Cisco Systems, Inc. cannot attest to the accuracy of this information. Use of a term in this book should not be regarded as affecting the validity of any trademark or service mark.

We greatly appreciate your assistance.

- Publisher Editor-in-Chief Cisco Representative Cisco Press Program Manager Executive Editor Production Manager Senior Development Editor Project Editor Copy Editor Technical Editors Team Coordinator Book/Cover Designer Compositor Indexer
- John Wait John Kane Anthony Wolfenden Jeff Brady Brett Bartow Patrick Kanouse Christopher Cleveland Marc Fowler Karen A. Gill Steve Kalman, Michael Overstreet Tammi Barnett Louisa Adair Mark Shirar Tim Wright

CISCO SYSTEMS

ահուսդիր

Corporate Headquarters Cisco Systems, Inc. 170 West Tasman Drive San Jose, CA 95134-1706 USA www.cisco.com Tel: 408 526-4000 800 553-NETS (6387) Fax: 408 526-4100 European Headquarters Cisco Systems International BV Haarlerbergpark Haarlerbergweg 13-19 1101 CH Amsterdam The Netherlands www-europe.cisco.com Tel: 31 0 20 357 1000 Fax: 31 0 20 357 1100 Americas Headquarters Cisco Systems, Inc. 170 West Tasman Drive San Jose, CA 95134-1706 USA www.cisco.com Tel: 408 526-7660 Fax: 408 527-0883 Asia Pacific Headquarters Cisco Systems, Inc. Capital Tower 168 Robinson Road #22-01 to #29-01 Singapore 068912 www.cisco.com Tel: +65 6317 7779 Fax: +65 6317 7799

Cisco Systems has more than 200 offices in the following countries and regions. Addresses, phone numbers, and fax numbers are listed on the Cisco.com Web site at www.cisco.com/go/offices.

Argentina • Australia • Austria • Belgium • Brazil • Bulgaria • Canada • Chile • China PRC • Colombia • Costa Rica • Croatia • Czech Republic Denmark • Dubai, UAE • Finland • France • Germany • Greece • Hong Kong SAR • Hungary • India • Indonesia • Ireland • Israel • Italy Japan • Korea • Luxembourg • Malaysia • Mexico • The Netherlands • New Zealand • Norway • Peru • Philippines • Poland • Portugal Puerto Rico • Romania • Russia • Saudi Arabia • Scotland • Singapore • Slovakia • Slovenia • South Africa • Spain • Sweden Switzerland • Taiwan • Thailand • Turkey • Ukraine • United Kingdom • United States • Venezuela • Vietnam • Zimbabwe

Copyright © 2003 Cisco Systems, Inc. All rights reserved. CCIP, CCSP, the Cisco Arrow logo, the Cisco Powered Network mark, the Cisco Systems Verified logo, Cisco Unity, Follow Me Browsing, FormShare, iQ Net Readiness Scorecard, Networking Academy, and ScriptShare are trademarks of Cisco Systems, Inc.; Changing the Way We Work, Live, Play, and Learn, The Fastest Way to Increase Your Internet Quotient, and iquick Study are service marks of Cisco Systems, Inc.; and Aironet, ASDT, BPX, Catalyst, CCDA, CCPR, CCLE, CCMA, CCRP, CGLE, Cosco, the Cisco Certified Internetwork Expert logo, Cisco IOS, the Cisco IOS logo, Cisco Press, Cisco Systems, Cisco Systems Capital, the Cisco Systems logo, Empowering the Internet Generation, Enterprise/Solver, EtherChannel, EtherSwitch, Past Step, GigaStack, Internet Quotient, IOS, IPTV, Qi Expertise, the Qi Qogo, Ligh/Stream, MGX, MICA, the Networkers logo, Network Registrar, *Packet*, PN, Poet-Nouting, Pre-Routing, RateMUX, Registrar, SlideCast, SMARTnet, StrataView Plus, Stratm, SwitchProbe, TeleRouter, TransPath, and VCO are registered trademarks of Cisco Systems, Inc. and/or its affiliates in the U.S. and certain other countries.

All other trademarks mentioned in this document or Web site are the property of their respective owners. The use of the word partner does not imply a partnership relationship between Cisco and any other company. (0303R)

Printed in the USA

About the Authors

Andrew Whitaker has been working in the IT industry for more than ten years, specializing in Cisco and security technologies. Currently, he works as the Director of Enterprise InfoSec and Networking for TechTrain, an international computer training and consulting company. Andrew performs penetration testing and teaches ethical hacking and Cisco courses throughout the United States and Europe. Prior to teaching, Whitaker was performing penetration tests for financial institutions across the southeastern United States. He also was previously employed as a senior network engineer with an online banking company, where he was responsible for network security implementation and data communications for e-finance websites. He is certified in the following: CCSP, CCNP, CCNA, CCDA, InfoSec, MCSE, CNE, A+, CNE, Network+, Security+, CEH, and CEI.

Daniel P. Newman has been in the computer industry for more than twelve years specializing in application programming, database design, and network security for projects all over the world. Daniel has implemented secure computer and network solutions to a wide variety of industries ranging from titanium plants, diamond mines, and robotic-control systems to secure Internet banking. Working across four continents, he has gained expertise providing secure computer network solutions within a wide range of systems. Daniel is currently working as a freelance penetration tester and a senior technical trainer teaching Cisco and Microsoft products. In addition, Newman specializes in practicing and training certified ethical hacking and penetration testing. In his pursuit of increased knowledge, he has become certified in the following: A+, Network+, I-Net+, Server+, Linux+, Security+, MCDST, MCSA, MCSE (NT, 2000, 2003); Security, MCDBA, MCT, CCNA, CCDA, CSS1, CCSP, InfoSec, CEH, CEI, and CISSP. In his off time, Newman has authored books on PIX Firewall and Cisco IDS and worked as technical editor for books on the Cisco SAFE model.

About the Technical Reviewers

Stephen Kalman is a data security trainer. He is the author or tech editor of more than 20 books, courses, and CBT titles. His most recent book is *Web Security Field Guide*, published by Cisco Press. In addition to those responsibilities, he runs a consulting company, Esquire Micro Consultants, that specializes in network security assessments and forensics.

Kalman holds CISSP, CEH, CHFI, CCNA, CCDA, A+, Network+, and Security+ certifications and is a member of the New York State Bar.

Michael Overstreet is a delivery manager for Cisco Advanced Services within World Wide Security Practice. He is responsible for the delivery of security assessment and implementation services with a focus on Security Posture Assessments (SPA). He has worked for Cisco for six years delivering the security services. He is a graduate of Christopher Newport University with a Bachelor of Science in Computer Science. Michael holds CISSP and CCNP certifications.

Dedications

Andrew Whitaker:

I dedicate this book in memory of Dr. Bill R. Owens and Dr. Charles Braak. Your legacies continue to inspire me to pursue higher levels of excellence.

And to my amazing wife, Jennifer. -BFF-

Daniel Newman:

I dedicate this book to my beautiful wife, Clare. No matter how close you are, there is never a moment that you are not in my thoughts and never a time that my heart is not missing you. You are the light of my life that never stops shining brighter and brighter as time goes on. I just wish forever were not so short, because I'll miss you when it comes.

-Your husband, Daniel

Acknowledgments

Andrew Whitaker:

Many people were involved in the creation of this book. First, I must thank my forever supportive wife, whose encouragement kept me focused and motivated to complete this project. You haven't seen much of me this past year, and I thank you for your sacrifice so that I could pursue this book. I will always love you.

To Dan Newman, my coauthor: I can only say thank you for being a great friend and colleague. Despite the long distance between us, you still remain a good friend, and I look forward to working with you on future projects. The dawn is coming!

Two people who deserve special mention are Brett Bartow and Chris Cleveland. You both have saint-like patience to allow for our habitual tardiness.

Acknowledgements must also be given to our two technical editors, Steve Kalman and Michael Overstreet. Steve, without you, this book never would have happened. We are lucky to have you as an editor. Michael, thank you for holding such a high standard to ensure that this book is of quality material.

Several others must be mentioned for their assistance with certain chapters. Jonathan Irvin and Robert Hall at Defcon-5 both shared their social engineering tactics for Chapter 4. For our chapter on buffer overflows, I am very grateful for SolarIce at #CovertSystems, who chatted online with me at 4:00 a.m. one Saturday morning to discuss his exploit techniques. Susan Brenner at the University of Dayton helped with the discussion on cybercrime and ethics in Chapter 2. Susan, your students are lucky to have you.

Still others had an indirect involvement with this book. I'd like to thank John Almeter at NetTek, a man of great integrity who got me started in this field. I also must thank Rick Van Luvender at InfoSec Academy for teaching me so much about penetration testing. Thanks also to the Indian River Starbucks for providing me with a second office.

Finally, I must thank God, for without you, there would be no ethics or morality.

Daniel Newman:

I would like to thank Brett Bartow and Christopher Cleveland for their encouragement, drive, and push to help us keep this massive project on schedule and on time. Thanks, guys!

To our technical editors, Michael Overstreet and Steve Kalman, for double-checking all our facts and helping us fix all our minor typos.

To Andrew, with whom I coauthored this book. Thank you for your never-ending patience with busy work schedules, time zones, and deadlines that plagued us. If only there were 25 hours in the day, we could accomplish so much more. You are the best of friends, and I would like to thank you for the opportunity to work with you on this project—I can't wait to do 167.

I would also like to thank Hannah "Wee" for putting up with Mom and I while we string the den with cables and hammer away on computer keyboards attacking systems for hours on end. You always seem to find a way to still be involved, whether it be getting coffee or just staying close by watching movies on the laptop. Thanks, Wee!

Lastly and most importantly, I would like to thank my wife, Clare. Thank you, honey, for your never-ending patience, technical editing, case study testing, reference checking, and moral support on this book. You are my best friend, my peer, my partner, and my soul mate for life. For without you, this book never would have been possible. I love you, my wonderful partner.

Contents at a Glance

Introduction xxiii Part I Overview of Penetration Testing 3 Understanding Penetration Testing 5 Chapter 1 Legal and Ethical Considerations 21 Chapter 2 Chapter 3 Creating a Test Plan 35 Part II Performing the Test 47 Performing Social Engineering 49 Chapter 4 Chapter 5 Performing Host Reconnaissance 77 Chapter 6 Understanding and Attempting Session Hijacking 127 Performing Web Server Attacks 177 Chapter 7 Performing Database Attacks 247 Chapter 8 Chapter 9 Password Cracking 279

Foreword xxii

- Chapter 10 Attacking the Network 321
- Chapter 11 Scanning and Penetrating Wireless Networks 349
- Chapter 12 Using Trojans and Backdoor Applications 367
- Chapter 13 Penetrating UNIX, Microsoft, and Novell Servers 439
- Chapter 14 Understanding and Attempting Buffer Overflows 461
- Chapter 15 Denial-of-Service Attacks 481
- Chapter 16 Case Study: A Methodical Step-By-Step Penetration Test 501
- Part III Appendixes 533
- Appendix A Preparing a Security Policy 535
- Appendix B Tools 547
- Glossary 571
- Index 583

Contents

Content	S
	Foreword xxii
	Introduction xxiii
Part I	Overview of Penetration Testing 3
Chapter 1	Understanding Penetration Testing 5 Defining Penetration Testing 5 Assessing the Need for Penetration Testing 8 Proliferation of Viruses and Worms 9 Wireless LANs 9 Complexity of Networks Today 10 Frequency of Software Updates 10 Availability of Hacking Tools 10 The Nature of Open Source 11 Reliance on the Internet 11 Unmonitored Mobile Users and Telecommuters 12 Marketing Demands 12 Industry Regulations 12 Administrator Trust 13 Business Partnerships 13 Hacktivism 13 Attack Stages 13 Choosing a Penetration Testing Vendor 14 Preparing for the Test 16 Summary 17
Chapter 2	 Legal and Ethical Considerations 21 Ethics of Penetration Testing 21 Laws 23 U.S. Laws Pertaining to Hacking 24 1973 U.S. Code of Fair Information Practices 25 1986 Computer Fraud and Abuse Act (CFAA) 25 State Laws 27 Regulatory Laws 28 1996 U.S. Kennedy-Kasselbaum Health Insurance Portability and Accountability Act (HIPAA) 28 Graham-Leach-Bliley (GLB) 29 USA PATRIOT ACT 30 2002 Federal Information Security Management Act (FISMA) 30 2003 Sarbanes-Oxley Act (SOX) 30 Non-U.S. Laws Pertaining to Hacking 31

	Logging 31 To Fix or Not to Fix 32 Summary 32
Chapter 3	Creating a Test Plan 35 Step-by-Step Plan 35 Defining the Scope 36 Social Engineering 36 Session Hijacking 36 Trojan/Backdoor 37 Open-Source Security Testing Methodology Manual 37 Documentation 40 Executive Summary 40 Project Scope 42 Results Analysis 42 Summary 44 Appendixes 44 Summary 44
Part II	Performing the Test 47
Chapter 4	Performing Social Engineering 49 Human Psychology 50 Conformity Persuasion 50 Logic Persuasion 51 Need-Based Persuasion 52 Authority-Based Persuasion 53 Reciprocation-Based Social Engineering 53 Similarity-Based Social Engineering 54 Information-Based Social Engineering 54 What It Takes to Be a Social Engineer 55 Using Patience for Social Engineering 56 Using Confidence for Social Engineering 57 Using Trust for Social Engineering 58
	Using Inside Knowledge for Social Engineering 59 First Impressions and the Social Engineer 60 Tech Support Impersonation 61 Third-Party Impersonation 62 E-Mail Impersonation 64 End User Impersonation 69 Customer Impersonation 69

	Reverse Social Engineering 70 Protecting Against Social Engineering 71 Case Study 72 Summary 75	
Chapter 5	Performing Host Reconnaissance 77 Passive Host Reconnaissance 78 A Company Website 79 EDGAR Filings 87 NNTP USENET Newsgroups 87 User Group Meetings 88 Business Partners 88 Active Host Reconnaissance 89	
	NSLookup/Whois Lookups 89 SamSpade 92 Visual Route 95	
	Port Scanning 96 TCP Connect() Scan 98 SYN Scan 99 NULL Scan 99 FIN Scan 100 ACK Scan 100 Xmas-Tree Scan 101 Dumb Scan 101 NMap 102	
	NMap Switches and Techniques 103 Compiling and Testing NMap 105 Fingerprinting 106 Footprinting 107	
	Detecting a Scan 109 Intrusion Detection 109 Anomaly Detection Systems 109 Misuse Detection System 109 Host-Based IDSs 110 Network-Based IDSs 110 Network Switches 111 Examples of Scan Detection 112 Detecting a TCP Connect() Scan 113 Detecting a SYN Scan 114 Detecting FIN, NULL, and Xmas-Tree Scans	115
	Detecting OS Guessing 117	115

	Case Study 118
	Summary 122
Chapter 6	Understanding and Attempting Session Hijacking 127
	Defining Session Hijacking 127
	Nonblind Spoofing 128
	Blind Spoofing 129
	TCP Sequence Prediction (Blind Hijacking) 130
	Tools 131
	Juggernaut 131
	Hunt 134
	TTY-Watcher 136
	T-Sight 136
	Other Tools 137
	Beware of ACK Storms 137
	Kevin Mitnick's Session Hijack Attack 139
	Detecting Session Hijacking 143
	Detecting Session Hijacking with a Packet Sniffer 145
	Configuring Ethereal 145
	Watching a Hijacking with Ethereal 147
	Detecting Session Hijacking with Cisco IDS 153
	Signature 1300: TCP Segment Overwrite 156
	Signature 3250: TCP Hijack 157 Signature 3251: TCP Hijacking Simplex Mode 162
	Watching a Hijacking with IEV 164
	Protecting Against Session Hijacking 167
	Case Study 168
	Summary 173
	Resources 174
Chapter 7	Performing Web Server Attacks 177
	Understanding Web Languages 177
	HTML 179
	DHTML 181
	XML 183
	XHTML 184
	JavaScript 185
	JScript 186
	VBScript 186
	Perl 187

ASP 188 191 CGI PHP Hypertext Preprocessor 192 ColdFusion 193 Java Once Called Oak 193 Client-Based Java 194 Server-Based Java 194 Website Architecture 196 E-Commerce Architecture 198 Apache HTTP Server Vulnerabilities 199 IIS Web Server 199 Showcode.asp 200 Privilege Escalation 201 Buffer Overflows 202 Web Page Spoofing 203 Cookie Guessing 205 Hidden Fields 207 Brute Force Attacks 209 Brutus 211 HTTP Brute Forcer 211 Detecting a Brute Force Attack 212 Protecting Against Brute Force Attacks 215 Tools 217 NetCat 217 Vulnerability Scanners 218 IIS Xploit 221 execiis-win32.exe 221 CleanIISLog 222 IntelliTamper 222 Web Server Banner Grabbing 223 Hacking with Google 224 Detecting Web Attacks 225 Detecting Directory Traversal 226 Detecting Whisker 228 Protecting Against Web Attacks 232 Securing the Operating System 232 Securing Web Server Applications 234 IIS 234 Apache 236

Securing Website Design 236 Securing Network Architecture 237 Case Study 238 Summary 244 **Chapter 8** Performing Database Attacks 247 Defining Databases 249 Oracle 250 Structure 250 SQL 250 MySQL 251 Structure 251 SOL 251 SQL Server 252 Structure 252 SQL 253 Database Default Accounts 253 Testing Database Vulnerabilities 253 SQL Injection 256 System Stored Procedures 257 xp_cmdshell 259 Connection Strings 259 Password Cracking/Brute Force Attacks 260 Securing Your SQL Server 261 Authentication 261 Service Accounts 263 Public Role 263 Guest Account 264 Sample Databases 264 Network Libraries 264 Ports 265 Detecting Database Attacks 266 Auditing 266 Failed Logins 268 System Stored Procedures 269 SQL Injection 270 Protecting Against Database Attacks 270 Case Study 272 Summary 277 References and Further Reading 277

Chapter 9	Password Cracking 279
	Password Hashing 280
	Using Salts 282
	Microsoft Password Hashing 282
	UNIX Password Hashing 284
	Password-Cracking Tools 284
	John the Ripper 285
	Pwdump3 287
	L0phtcrack 289
	Nutcracker 298
	Hypnopædia 299
	Snadboy Revelation 300
	Boson GetPass 302
	RainbowCrack 303
	Detecting Password Cracking 305
	Network Traffic 306
	System Log Files 306
	Account Lockouts 307
	Physical Access 308
	Dumpster Diving and Key Logging 308
	Social Engineering 308
	Protecting Against Password Cracking 309
	Password Auditing 309
	Logging Account Logins 309
	Account Locking 311
	Password Settings 311
	Password Length 312
	Password Expiration 312
	Password History 313
	Physical Protection 313
	Employee Education and Policy 315 Case Study 316
	•
	Summary 319
Chapter 10	Attacking the Network 321
	Bypassing Firewalls 321
	Evading Intruder Detection Systems 323
	Testing Routers for Vulnerabilities 324
	CDP 324
	HTTP Service 326

Password Cracking 328 Modifying Routing Tables 329 Testing Switches for Vulnerabilities 333 VLAN Hopping 333 Spanning Tree Attacks 334 MAC Table Flooding 335 ARP Attacks 335 VTP Attacks 336 Securing the Network 337 Securing Firewalls 337 Securing Routers 338 Disabling CDP 338 Disabling or Restricting the HTTP Service 338 Securing Router Passwords 338 Enabling Authentication for Routing Protocols 339 Securing Switches 341 Securing Against VLAN Hopping 341 Securing Against Spanning Tree Attacks 341 Securing Against MAC Table Flooding and ARP Attacks 341 Securing Against VTP Attacks 342 Case Study 342 Summary 347 Chapter 11 Scanning and Penetrating Wireless Networks 349 History of Wireless Networks 349 Antennas and Access Points 350 Wireless Security Technologies 351 Service Set Identifiers (SSIDs) 351 Wired Equivalent Privacy (WEP) 352 MAC Filtering 352 802.1x Port Security 352 IPSec 353 War Driving 353 Tools 354 NetStumbler 354 StumbVerter 354 DStumbler 355 Kismet 355 GPSMap 356 AiroPeek NX 357

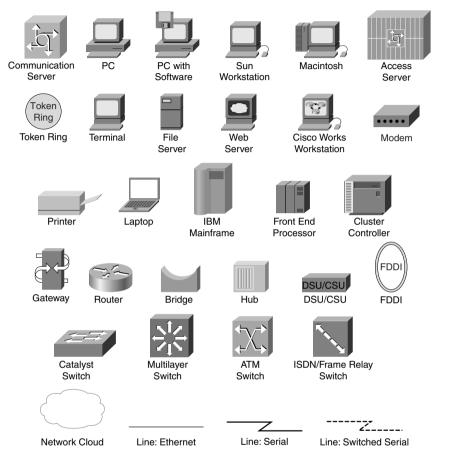
AirSnort 357 WEPCrack 357 Detecting Wireless Attacks 357 Unprotected WLANs 357 DoS Attacks 358 Rogue Access Points 358 MAC Address Spoofing 358 Unallocated MAC Addresses 359 Preventing Wireless Attacks 359 Preventing Man-in-the-Middle Attacks 361 Establishing and Enforcing Standards for Wireless Networking 362 Case Study 362 Summary 365 Chapter 12 Using Trojans and Backdoor Applications 367 Trojans, Viruses, and Backdoor Applications 367 Common Viruses and Worms 368 Chernobyl 369 I Love You 370 Melissa 371 BugBear 372 MyDoom 373 W32/Klez 373 Blaster 375 SQL Slammer 376 Sasser 377 Trojans and Backdoors 378 Back Orifice 2000 378 Tini 389 Donald Dick 390 Rootkit 395 NetCat 395 SubSeven 398 Brown Orifice 411 Beast 412 Beast Server Settings 412 Beast Client 417 Detecting Trojans and Backdoor Applications 423 MD5 Checksums 424 Monitoring Ports Locally 424

Netstat 426 fport 428 TCPView 429 Monitoring Ports Remotely 429 Anti-virus and Trojan Scanners Software 430 Intrusion Detection Systems 431 Prevention 432 Case Study 433 Summary 436 Chapter 13 Penetrating UNIX, Microsoft, and Novell Servers 439 General Scanners 440 Nessus 440 SAINT 441 SARA 442 ISS 444 NetRecon 445 UNIX Permissions and Root Access 445 Elevation Techniques 446 Stack Smashing Exploit 446 rpc.statd Exploit 446 irix-login.c 447 Rootkits 447 Linux Rootkit IV 447 Beastkit 448 Microsoft Security Models and Exploits 448 Elevation Techniques 449 PipeUpAdmin 449 HK 449 Rootkits 450 Novell Server Permissions and Vulnerabilities 450 Pandora 451 NovelFFS 451 Detecting Server Attacks 452 Preventing Server Attacks 452 Case Study 456 Summary 458

Chapter 14	Understanding and Attempting Buffer Overflows 461
	Memory Architecture 461
	Stacks 461
	Heaps 464
	NOPs 464
	Buffer Overflow Examples 465
	Simple Example 465
	Linux Privilege Escalation 466
	Windows Privilege Escalation 471
	Preventing Buffer Overflows 473
	Library Tools to Prevent Buffer Overflows 475
	Compiler-Based Solutions to Prevent Buffer Overflows 475
	Using a Non-Executable Stack to Prevent Buffer Overflows 475
	Case Study 476
	Summary 479
Chapter 15	Denial-of-Service Attacks 481
	Types of DoS Attacks 483
	Ping of Death 483
	Smurf and Fraggle 484
	LAND Attack 485
	SYN Flood 486
	Tools for Executing DoS Attacks 486
	Datapool 486
	Jolt2 488
	Hgod 489
	Other Tools 489
	Detecting DoS Attacks 489
	Appliance Firewalls 490
	Host-Based IDS 490
	Signature-Based Network IDS 490
	Network Anomaly Detectors 493
	Preventing DoS Attacks 493
	Hardening 494
	Network Hardening 494
	Application Hardening 496
	Intrusion Detection Systems 497
	Case Study 497
	Summary 499

Chapter 16 Case Study: A Methodical Step-By-Step Penetration Test 501 Case Study: LCN Gets Tested 503 Planning the Attack 503 Gathering Information 504 Scanning and Enumeration 510 External Scanning 511 Wireless Scanning 511 Gaining Access 512 Gaining Access via the Website 512 Gaining Access via Wireless 522 Maintain Access 524 Covering Tracks 524 Writing the Report 524 DAWN Security 525 Executive Summary 525 Objective 525 Methodology 525 Findings 526 Summary 526 Graphical Summary 526 Technical Testing Report 527 Black-Box Testing 527 Presenting and Planning the Follow-Up 530 Part III Appendixes 533 **Appendix A** Preparing a Security Policy 535 Appendix B Tools 547 Glossary 571 Index 583

Icons Used in This Book



Command Syntax Conventions

The conventions used to present command syntax in this book are the same conventions used in the IOS Command Reference. The Command Reference describes these conventions as follows:

- **Boldface** indicates commands and keywords that you enter literally as shown. In actual configuration examples and output (not general command syntax), boldface indicates commands that are manually input by the user (such as a **show** command).
- Italic indicates arguments for which you supply actual values.
- Vertical bars (l) separate alternative, mutually exclusive elements.
- Square brackets [] indicate optional elements.
- Braces { } indicate a required choice.
- Braces within brackets [{ }] indicate a required choice within an optional element.

Foreword

Pen testing, ethical hacking, posture assessment, vulnerability scans... the list of names goes on and on. There are as many names for simulating an attack and testing the security of an information system as there are approaches and techniques to be utilized in this endeavor.

While it is quite simple to log onto the web and gain access to tools, information, scripts, etc. to perform these types of tests, the key to doing this work responsibly, and with desirable results, lies in understanding how to execute a pen test the right way. Case studies have shown that a testing exercise designed to identify and improve security measures can turn sour and result in obvious or inaccurate recommendations, or in the worst case scenario, become disruptive to business operations.

This book goes to great lengths to explain the various testing approaches that are used today and gives excellent insight into how a responsible penetration testing specialist executes his trade.

Penetration testing is very dynamic field and requires a continuous investment in education and training to ensure that the tester has the requisite knowledge to do this well. And there is a certain elegance to the analysis involved in a truly successful test. While considered a science steeped in the world of technology, the highest form of penetration testing contains quite a lot of art. By applying creativity in the interpreting and analysis of results, then determining the optimal next steps, often by intuition and feel, the sophisticated pen tester creates a new level of evaluation and brings a stronger, more valuable result to the exercise.

There was a time 10-15 years ago when this type of exercise was questioned as to its validity, its value, and its interpretation. In today's modern technology-driven world, where we experience a ceaseless number of threats, vulnerabilities, DDOS attacks, and malicious code proliferation, penetration tests are one of many standard best practices essential to strong security governance. Most sound security approaches highlight these tests as an integral component of their programs. They are viewed as essential to understanding, evaluating, measuring, and then most importantly, establishing a cost effective set of remediation steps for improving the security of information assets.

What is of particular note and interest in this book is the extensive time devoted to the many new and innovative techniques required to properly test and evaluate new advanced technologies. It's an ever changing field and you will find great value in delving into these new domains, expanding your scope, and understanding the possibilities. There does not seem to be any limit to the potential damage that those with malicious intent can invoke. Deep exploration of their techniques helps us to establish proactive preventive and detective measures – and help in the ongoing tasks of staying a step ahead.

So when you do become involved in penetration testing projects – whether that be in contracting for services, overseeing their execution, reviewing their results, or even executing them yourself – it is essential to understand the concepts described within to ensure you have an evolved and sophisticated view of the world of penetration testing. Or was that ethical hacking?

Bruce Murphy Vice President, World Wide Security Services Cisco Systems, Inc. September 2005

Introduction

The first "hackers" emerged from the Massachusetts Institute of Technology (MIT) in 1969. The term originally described members of a model train group who would "hack" the electric trains to increase the speed of their trains.

Today, the term has quite a different meaning. When people think of computer hackers, they think of computer experts who are adept at reverse engineering computer systems. They might think of malicious hackers who aspire to break into networks to destroy or steal data, or of ethical hackers who are hired to test the security of a network. Often, these ethical hackers, or penetration testers, mimic the same techniques as a malicious hacker.

The need for penetration testing is simple. The best way to stop a criminal is to think the way a criminal thinks. It is not enough to install burglar alarms and fences and assume that you are safe from burglary; to effectively stop a burglar, you must predict the moves a burglar would make. Likewise, to prevent against malicious hackers, you must think like a malicious hacker. One of the best ways that companies are assessing their security against attacks is by hiring outside security firms to attempt to penetrate their networks.

Companies are no longer falling victim to the "Titanic" syndrome. When the Titanic was built, its engineers never thought the ship would sink; companies now realize that just because their staff stamps their approval that the network is secure, you just do not know for sure until it is tested.

This book arises out of this need to know how to perform a thorough and accurate assessment of the network security for an organization. Although other books describe some of the tools that malicious hackers use, no book offered a definitive resource for penetration testers to know how to perform a full security assessment of a computer network for an organization. This book is written to fill this need.

Who Should Read this Book

The scope of this book is to provide a guide for those who are involved in the field of penetration testing, and for security professionals who daily face the need to know how to detect and protect against network attacks. It is specifically targeted toward three audiences:

- Those interested in hiring penetration testers
- Those employed as penetration testers
- Those responsible for securing their network against malicious hackers

Ethical Considerations

It should be noted at the onset that this book is designed as a guidebook for ethical hacking. This book does not endorse unethical or malicious use of the tools and techniques mentioned. Many of the techniques described in this book are illegal without prior written consent from an organization. The authors of this book want you to curb any curiosity you might have to try out these techniques on live systems without legitimate and ethical reasons. Used properly, the tools and techniques described in this book are an excellent resource for anyone who is involved in securing networks.

How This Book Is Organized

This book aids you in securing your network by examining the methods of penetration testing as a means of assessing the network of an organization. It also shows how to detect an attack on a network so that security professionals can spot an intruder and react accordingly. This book offers suggestions on how to go about protecting against the exploits discussed in each chapter. Numerous case studies are included throughout the book, and a complete case study chapter outlines a step-by-step example of the entire process.

This book is divided into three parts:

• Part I: Overview of Penetration Testing

Before you can begin penetration testing, you must first comprehend the definition, purpose, and process of penetration testing. The first three chapters are devoted to meeting this objective.

- Chapter 1: Understanding Penetration Testing

This introductory chapter defines the scope and purpose behind penetration testing. Through the numerous examples of real-world security breaches coupled with statistics on the rise of security concerns, you learn the urgent need for this type of testing.

- Chapter 2: Legal and Ethical Considerations

Here you learn of the ethics, laws, and liability issues revolving around penetration testing. Mimicking the behavior of an attacker is a dangerous assignment; testers should understand what is permissible so that they do not step over the boundaries into unethical or illegal behavior.

- Chapter 3: Creating a Testing Plan

Because penetration testing requires such caution, it is imperative that the tester develop a stepby-step plan so that he can stay within his contracted boundaries. This chapter outlines the basic steps in performing a penetration test, which is further explained throughout the remainder of this book. Chapter 3 culminates with documentation guidelines for writing a synopsis report.

• Part II: Performing the Test

The second part of this book focuses on the particulars of testing. Because the purpose of penetration testing is ultimately to assist administrators in securing their network, chapters include three essential components. First, the steps are given to perform a simulated attack using popular commercial and open-source applications. Only through a live test can one assess whether company security measures are effective. Second, when applicable, each chapter illustrates how to detect the attack through the use of the Cisco Intrusion Detection Sensor. Finally, each chapter concludes with some brief suggestions on how to go about hardening a system against attacks. All three components are essential in grasping the methods behind security breaches and how to prevent them from happening.

- Chapter 4: Performing Social Engineering

Social engineering is a component of testing that is often overlooked. It is the human element of the security assessment. Topics in this chapter include impersonations of technical support representatives, third-party companies, and e-mail messages.

- Chapter 5: Performing Host Reconnaissance

Host reconnaissance is the stake-out portion of testing. Often, a burglar patrols a street for several nights before his crime to determine which house might be the easiest to burglarize. During his stake-out, he examines each house closely, peeking in the windows. He is watching the behavior of its residents and evaluating the worth of goods inside. In the same way, a hacker performs reconnaissance to discover the hosts on a network and what applications and services are running.

In this chapter, you learn various reconnaissance techniques and software tools, besides how to spot and prevent a scan from being done on a network using the Cisco Intrusion Detection Sensor.

- Chapter 6: Understanding and Attempting Session Hijacking

In some secure environments, employees must swipe a card into a reader before being admitted through a door into their building. Although an intruder could certainly attempt to break in via a window, it would be easier to walk directly behind another employee as she walks into the building, thus bypassing its security.

Computer hacking has a similar technique called session hijacking. Here, a hacker monitors the traffic on a network and attempts to hijack a session taking place between a host and a server. By impersonating the identity of the host, the hacker is able to take over the session. As far as the server knows, it is still an authorized user accessing its services.

This chapter details the various methods that an attacker would use to hijack a session and how to detect and prevent session hijacking on a network.

- Chapter 7: Performing Web-Server Attacks

Nowadays it is rare for a company not to have some type of web presence. Whether it is just a simple static web page or a complex e-commerce site, companies know that if they want to compete in the market today, they must be accessible on the World Wide Web. Such a presence comes at a cost, however, because it leaves a potential opening for an attacker to enter a network of a corporation. Even if a malicious hacker cannot penetrate past the web server, he might be able to deface the website. If a customer sees that the website has been hacked, he might decide that he cannot trust the security of the company and take his business elsewhere.

This chapter walks you through exploiting web server vulnerabilities and how to detect and prevent against such attacks.

- Chapter 8: Performing Database Attacks

Before the age of computers, company files were often stored in locked file cabinets. Now they are stored in electronic databases. Unlike a locked file cabinet, however, a database is often not protected against curious intruders. Many times, databases are built with little or no security. The aim of this chapter is to show how to detect an attempt to breach database security through intrusion detection systems. It also instructs you on how to test the vulnerability of a database by emulating an intruder.

Chapter 9: Cracking Passwords

Face it: Passwords are everywhere. You have to remember passwords for voice mail, e-mail, Internet access, corporate access, VPN access, and ATMs. With the number of passwords users

have to remember, it is no wonder that they choose simple passwords and use the same one for multiple purposes. When users make the passwords simple, though, crackers (people who cracks passwords) can guess them easily through password-cracking tools. When users employ passwords repeatedly, if a cracker is able to crack one password, he then has access to all the services using the same password.

By the end of this chapter, you will know how to use some of the more popular password crackers to assess any easily guessed passwords on a network. You also will learn how to spot the signs of someone performing password cracking, and methods to prevent against it.

- Chapter 10: Attacking the Network

Historically, malicious hackers went after hosts on a network. Nowadays, the network itself can be a target, too. You can circumvent intrusion detection systems (IDSs), penetrate and bypass firewalls, and disrupt the service of switches and routers. This chapter covers these topics and provides a detailed examination of how to protect against such attacks through Cisco technology and proper network design.

- Chapter 11: Scanning and Penetrating Wireless Networks

Wireless networks are being implemented at a faster pace than ever before. The ease of being able to take your computer anywhere in an office building is attractive to most people, except, of course, the one in charge of IT security. Wireless networks, if not protected adequately, pose significant security threats. To secure a wireless network, an administrator should know the process by which an attacker would breach a wireless network, how to detect breaches, and how to prevent them. This chapter covers these topics.

- Chapter 12: Using Trojans and Backdoor Applications

It seems like every month, a new virus comes out. Virus protection software companies make a fortune in helping users protect against lethal viruses. Yet how do these viruses actually work? How do they enter a network? This chapter discusses Trojan horses, viruses, and other back-door applications from the angle of a penetration tester who tries to mimic an attacker. It also points out preventative measures and how to detect suspicious behavior on a network that might reflect the existence of these malware programs on a network.

- Chapter 13: Penetrating UNIX, Microsoft, and Novell Servers

Administrators are fighting a never-ending war over which operating system is the most secure. Yet the inherent security in a default installation of popular server operating systems is not the real concern; the real concern is educating administrators on how to breach such operating systems. This chapter aids in this cause, taking a neutral stance among vendors and educating its readers in how to test their servers for vulnerabilities and protect against intruders.

- Chapter 14: Understanding and Attempting Buffer Overflows

A cargo ship only has so much capacity. If you have more items to transport than your cargo ship can handle, you may exceed its weight capacity and sink the ship. A buffer stack overflow operates in the same way. If an attacker is able to exceed the buffer's allocated memory, the application will crash. This chapter explains what a buffer overflow is, how to cause them, and methods for preventing them.

- Chapter 15: Denial-of-Service Attacks

An attacker does not always want to read or alter confidential information. Sometimes an attacker wants to limit the availability of a host or network. He commonly does this through denial-of-service (DoS) attacks. This chapter describes some of the more common methods of performing such attacks, how to detect them, and how to prevent them.

- Chapter 16: Case Study: A Methodical Step-By-Step Penetration Test Example

Using a mock organization, this concluding chapter outlines the steps that a penetration tester takes as he performs reconnaissance, gains access, maintains that access, and captures valuable intellectual property. The fictitious tester then covers his tracks by erasing logs to prevent detection.

• Part III: Appendixes

The final part of this book includes supplementary material that covers the next step to take after completing a penetration test.

- Appendix A: Preparing a Security Policy

Any security weaknesses discovered during testing are not a reflection on poor technology, but on weak security policies. This appendix provides a basic example of a security template that you can use as a template for developing your own policy.

- Appendix B: Tools

Every ethical hacker has a favorite software "toolkit" containing his preferred applications used in testing or auditing. Numerous commercial and noncommercial software tools are mentioned throughout this book. This appendix consolidates all descriptions of the prominent tools in one easy location. Each tool is referenced alphabetically by chapter and contains a website reference for the software. You can also find a hyperlinked PDF version of this appendix at http://www.ciscopress.com/title/1587052083 to easily launch your web browser to the URLs listed.

Glossary

The glossary defines a helpful list of terms used commonly in various facets of penetration testing practice.

We believe you will find this book an enjoyable and informative read and a valuable resource. With the knowledge you gain from studying this book, you will be better fit to secure your network against malicious hackers and provide a safer place for everyone to work.

Failing to prepare is preparing to fail.

-John Wooden (Former head coach, UCLA men's basketball team)



Creating a Test Plan

As with all great projects, success comes with having a solid methodical plan. Penetration testing is not about jumping into a security assessment project by running several tools at random. Penetration testing is about creating a methodical, step-by-step plan that details exactly what you are going to do, when you are going to do it, and how.

This chapter outlines the steps needed to create a methodical plan, from narrowing the scope of the project, to using the Open-Source Security Testing Methodology Manual (OSSTMM), and finally to writing up the testing report.

Step-by-Step Plan

Every good penetration test involves the following steps:

- 1 Reconnaissance—The initial stage of collecting information on your target network
- 2 Enumeration—The process of querying active systems to grab information on network shares, users, groups, and specific applications
- 3 Gaining access—The actual penetration
- 4 Maintaining access—Allowing the tester a backdoor into the exploited system for future attacks
- **5** Covering tracks—The process of deleting log file entries to make it appear that you were never on the exploited system

Chapter 5, "Performing Host Reconnaissance," addresses the reconnaissance step. The last four steps, which are typically done in sequence, are covered in the remaining chapters.

Before you can perform the first step, however, you and the client (or management, if you are doing an internal test) must do the following:

- Narrow the scope of the project
- Determine if social engineering will be employed
- Decide if session hijacking attempts will be allowed
- Agree on the use of Trojan and backdoor software

Defining the Scope

Penetration testing is a lot like a pirate looking for buried treasure. The pirate does not know exactly where the buried treasure is, but he knows it is valuable enough to go looking for it. A pirate has a treasure map full of clues all geared to direct him toward the buried treasure. In the same way, penetration testers are on a quest to infiltrate a client network. The testers do not know in advance how they are to go about infiltrating the network, but in the end, the results of the test have to be worthwhile to the client. If a client is most concerned with the security of their Internet presence, then you should not devote your time to trying to break into the internal network. Likewise, if the client is concerned only about the security of his accounting department, it does not make sense to devote your time to other departments.

The first step, then, is to narrow the scope of your test to what is meaningful to the client. Ask the client what he hopes to achieve through this testing. Perhaps he only wants to assess whether he is vulnerable to having account information stolen, or the scope might extend to any type of attack. Ideally, all possible means of attacks should be allowed to provide the most realistic scenario of a real malicious attack, but this is seldom the case. Budget constraints, concerns over denial of service (DoS) attacks disrupting daily information, and the protection of employee privacy are often deterrents that prevent organizations from authorizing all forms of attacks.

Social Engineering

Social engineering, described in more detail in Chapter 4, "Performing Social Engineering," is the process of human-based manipulation to achieve access. Some organizations permit the use of social engineering, and some do not. You need to discuss this with the client (and have it in writing) before you begin testing.

Session Hijacking

Session hijacking, described in more detail in Chapter 6, "Understanding and Attempting Session Hijacking," is the process of taking over a TCP session between two machines to gain access to an unauthorized system, as illustrated in Figure 3-1.

In Figure 3-1, the penetration tester is listening to network traffic being sent from User A to the server. The penetration tester takes over the session and appears to the server as that user. To make this work, the penetration tester has to drop User A off the network (usually through sending a TCP reset packet). This can be disruptive to day-to-day operations and it is often not permissible to perform these tests.

An alternative is to create a lab environment that contains equivalent network equipment.

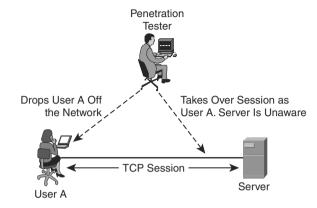


Figure 3-1 Session Hijacking

Trojan/Backdoor

Another factor requiring authorization before performing tests is whether the use of Trojans or other backdoor software is to be allowed. Encourage the client to allow this. Many of the more cunning attacks use backdoor applications and Trojans. If you want to have accurate results, you need authorization to use these applications.

If you do agree on the use of Trojan applications and other backdoor applications, be careful about what tools you use. Some websites give you the option of downloading Trojan and backdoor tools such as Netcat, but they contain their own virus embedded in the program. These viruses, when put on a client machine, can propagate throughout the network, causing havoc on servers and end user computers.

Open-Source Security Testing Methodology Manual

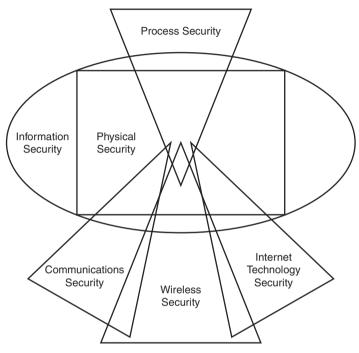
As you know, it is pointless to reinvent the wheel if it has already been made. Peter Herzog, at the Institute for Security and Open Methodologies (http://www.isecom.org), along with 30 contributors from various security organizations, has created the Open-Source Security Testing Methodology Manual (OSSTMM) so that penetration testers do not have to reinvent the wheel when designing a methodology for security auditing.

The OSSTMM addresses the following areas of security assessment, as illustrated in Figure 3-2:

- Information security
- Process security
- Internet technology security
- Communications security

- Wireless security
- Physical security





©2000–2003 Peter Herzog, ISECOM

NOTE A Spanish version of the OSSTMM is available for free download at http:// www.osstmm.org.

Each of the areas of security assessment is further broken down into specific modules. For example, the wireless security area (page 71 in the OSSTMM document) is broken down into eleven modules:

- Electromagnetic radiation testing
- 802.11 wireless network testing
- Bluetooth testing
- Wireless input device testing

- Wireless handheld testing
- Cordless communications testing
- Wireless surveillance device testing
- Wireless transaction device testing
- RFID testing
- Infrared testing
- Privacy review

Each of these modules is further broken down to detail what a security auditor should test. For example, under Bluetooth testing (page 75), the auditor should do the following:

1. Verify that there is an organizational security policy that addresses the use of wireless technology, including Bluetooth technology.

2. Perform a complete inventory of all Bluetooth wireless devices.

3. Perform brute force attacks against Bluetooth access points to discern the strength of the password. Verify that passwords contain numbers and special characters. Bluetooth access points use case-insensitive passwords, which makes it easier for attackers to conduct a brute force guessing attack due to the smaller space of possible passwords.

4. Verify the actual perimeter of the Bluetooth network.

5. Verify that the Bluetooth devices are set to the lowest power setting to maintain sufficient operation that will keep transmissions within the secure boundaries of the organization.

The OSSTMM, although broader than just penetration testing, serves as a good framework to start with.

NOTE Anyone can contribute to the OSSTMM project. If you want to contribute to it, go to http://www.isecom.org/contact.shtml.

After you have collected the data, you can begin your assessment. Figure 3-3 illustrates the complete process from the point of signing the contract to the point of writing the report.

Figure 3-3 Penetration Testing Life Cycle

Contract Signed
Reconnaissance Begins
Enumeration-Gaining Access- Maintaining Access-Covering Tracks
Data Gathering Ends, Analysis Begins
Report and Present
Report Is Written

After you have collated and analyzed all data, it is time to write your report.

Documentation

A penetration test is useless without something tangible to give to a client or executive officer. A report should detail the outcome of the test and, if you are making recommendations, document the recommendations to secure any high-risk systems.

The report should contain the following sections:

- Executive Summary
- Project Scope
- Results Analysis
- Summary
- Appendixes

Executive Summary

The Executive Summary is a short high-level overview of the test. It is written for key executives who want to know the bottom line about how this affects their company but

probably do not care much about the technical details. A sample Executive Summary would read as follows:

Executive Summary

This report details a recent intrusion test on <client name> as performed by <testing firm> between the dates of <dates>. <Client> contracted <testing firm> on <date of signed contract> to assess the security of <client>'s [public/private] network by emulating the techniques of a malicious attacker. A combination of tests was executed against <client name> [public/private] network, including port scans, exploit tests, ICMP scans, and other means to be detailed later in the report.

After reviewing the results of the tests, <testing firm> recommends the following to improve network security:

<bulleted list of suggestions>

Included in this report is a brief introduction about intrusion testing and an explanation of the scope of tests performed. This is followed by the complete results of the test and assessments of the results.

As the sample demonstrates, you should keep the Executive Summary brief. It is usually only a page long. You might encounter executive officers who stay only long enough for a brief five-minute introduction and overview of the Executive Summary followed by a question and answer period. Therefore, you should keep your Executive Summary brief and to the point within the context of how the results impact the business as a whole.

Your Executive Summary should also include a business case detailing the impact of your findings and any associated costs in fixing discovered vulnerabilities. You can use charts to support your case and make the report easier to read.

As a penetration tester, you are considered a specialist. You are hired to give not just your findings but also an analysis. You should include in your Executive Summary information on how your client compares with other companies you have performed tests on. To preserve confidentiality, you should not offer the names of any other clients, but instead provide generic statements as to whether the security of the company falls short or excels when compared to other companies in the same industry.

TIP

Because some of the officers might be unfamiliar with the need or purpose of penetration testing, the best practice is to include a one-page description after the Executive Summary explaining why penetration testing is important and what it entails. Include statistics and define common terms that you will use throughout the remainder of the report. This piques the interest of the readers and illustrates the importance of your work.

Project Scope

The Project Scope should include the IP address range tested against and the boundaries defined in the contract. The boundaries include such things as whether you employed social engineering, whether you tested the public (Internet-facing) or private networks, and whether you permitted Trojans and backdoor software applications such as Back Orifice. Although the timeframe for the test is included in the Executive Summary, you should include it here, too, because it relates to the Project Scope.

You should also include an estimate of the number of exploits attempted and their type. For example, the report might say this:

More than 230 tests were performed against hosts. These included, but were not limited to, the following:

- Backdoor application vulnerabilities
- CGI vulnerabilities
- FTP server vulnerabilities
- Game server vulnerabilities
- Mail server vulnerabilities
- Other server vulnerabilities
- Network-based services vulnerabilities
- Firewall vulnerabilities
- Remote administration vulnerabilities
- Web server vulnerabilities
- CERT/CC advisory testing
- BugTraq advisory testing
- Dictionary attacks
- CGI scanner
- Port scanner
- ICMP tests

Results Analysis

The Results Analysis is the meat of the report. The length of this section can vary from as few as ten pages to as many as several hundred pages, depending on the scope and detail of the tests. You should use a base template for this section, including the following:

- IP address and domain name of host
- Listening TCP and UDP ports

- Service description
- Tests performed
- Vulnerability analysis

The following is a sample results analysis.

IP: 172.16.22.199 Name: CorpWebSrvr1

Port	Service	Description
80	HTTP (Web)	Host appears to be running Microsoft Internet Information Server 5.0. Attempts to penetrate included the following: 1) msadc exploit, 2) codebrw.asp exploit, 3) showcode.asp exploit, 4) cgi exploits, 5) webhits.dll / webhits.htw exploits, 6) \$data exploit, 7) ASP dot bug exploit, 8) ISM.dll buffer truncation exploit, 9) .idc and .ida exploits, 10) +htr exploits, 11) adsamples exploit, 12) /iisadmnpasswd, 13) dictionary password cracking, 14) brute force password cracking, and 15) SQL injection.
443	HTTPS (Secure Web)	A 1024-bit digital certificate is used that will expire December 15, 2005. The certificate is encrypted using RSA Sha1 encryption and is signed by VeriSign.

Vulnerability Analysis

Vulnerability: Unicode Directory Traversal

Risk: High

Description: A flaw in IIS allows for a malicious hacker to execute code on a target system. During testing, the following was entered into the URL string in a Microsoft Internet Explorer web browser:

```
http://www.hackmynetwork.com/scripts/..%co%af%../..%co%af%../..%co%af%../
..%co%af%../..%co%af%../..%co%af%../..%co%af%../winnt/system32/
cmd.exe?/c+dir+c:
```

This resulted in getting a complete directory listing of the target server. You can use this same syntax to execute code on a target system. Attackers can use this exploit to steal confidential information, launch another attack, or perform DoS attacks on the target network.

Vulnerability: IIS Sample Codebrws.asp

Risk: Medium

The codebrws.asp sample file is shipped with Microsoft IIS server and can be used to remotely read arbitrary files. This might reveal sensitive information or code that can be used for further exploits.

Summary

The Executive Summary at the beginning of the report is directed toward key decision makers; the final Summary is directed toward technical personnel. This section should contain a bulleted list of technical recommendations for the client.

Appendixes

Finally, your report should include appendixes that include the following:

- Contact information
- Screen shots
- Log output

Screen shots and log output are especially important. You should document everything you do during the test to prove your work to the client.

When you present your client with the report, he should sign a receipt for it to acknowledge that you have turned over your only copy of it and that you cannot be expected to reproduce copies of the report without doing the work again. Your report should be digitally signed and presented in a form that prevents editing, such as PDF files. The footer of each page should state that the information is confidential.

After you have presented your report, you need to agree with your client as to what to do with your copy of it. Recommended practice is to shred any hard copies you have and delete any soft copies using disk wiping software such as PGP.

Summary

This chapter presented an introduction to the process of creating a test plan for performing a penetration test. Penetration testing includes the following steps:

- 1 Reconnaissance
- 2 Enumeration
- 3 Gaining access
- 4 Maintaining access
- 5 Covering tracks

Before you get started, you should devise a methodical plan on how you are to perform your test. You can use the Open-Source Security Testing Methodology Manual (OSSTMM) as a starting guide.

After you finish the test, you construct a report. The report should contain each of the following:

- Executive Summary
- Project Scope
- Results Analysis
- Summary
- Appendixes

After you present the report, the next step is to discuss policies. Any vulnerability that exists on a network of an organization is either because the organization is not following its security policies or because an important component is missing from its security policy. You can read more about security policies in Appendix A, "Preparing a Security Policy." This page intentionally left blank

I N D E X

Numerics

802.1x port security, 352

A

access auditing, enabling, 266 access points, 350 account lockouts, 311 detecting password-cracking attacks, 307 account logins, logging, 309-310 ACK scan, discovering firewall configuration, 321 ACK scans, 100 ACK storms, 137–138 acting classes, developing social engineering skills, 57 active host reconnaissance, 89 NSLookup/Whois lookups, 89-92 SamSpade, 92-94 Visual Route, 95 active session hijacking, 127 AD (active directory) model, 448 admin account (Novell), 451 AiroPeek NX, 357 AirSnort, 357 Allaire, J.J., 193 ALOHANET, 9 anomaly detection systems, 109 anomaly-based IDSs, evading, 324 antennas, 350 antivirus scanners, 430-431 **Apache HTTP Servers, 11** securing, 236 vulnerabilities, 199 appendixes, 44 appliance firewalls, detecting DoS attacks, 490 application hardening, 496 DoS attacks, preventing, 497 APs (access points), detecting rogue APs, 358 **ARP** attacks hardening switches against, 341 testing switches for vulnerabilities, 335 ASA (Adaptive Security Algorithm), 337 ASP. 188-190 assets threats to, identifying, 537 cost of protecting, identifying, 537-538

assigning permissions to root user, 445 Atkins, Steve, 93 attacks D.A.D. attacks, 7 DoS. 21 hacktivist attacks, 13 mutating, 324 on databases, protecting against, 270-271 stages of erasing evidence, 14 maintaining access, 14 obtaining access, 14 reconnaissance stage, 13 scanning stage, 14 zero-day. 8 auditing passwords, 309 auditing tools AiroPeek NX. 357 AirSnort, 357 DStumbler, 355 GPSMAP. 356 Kismet, 355 NetStumbler, 354 StumbVerter, 354 WEPCrack, 357 authentication, 210 on Microsoft SQL Server, sysxlogins, 261-262 authority-based persuasion, 53 authorship of security policies, 540 availability of hacking tools, 10 availability threats, 7

В

backdoor applications, 37, 560, 562 detecting, 423 preventing, 432–433 backup policies, 543 bandwidth attacks, 481 banner grabbing, 223 basic authentication bypass attacks, 199 basic HTTP authentication, 210 Beast, 412 client configuration, 417–419, 423 gaining access with, case study, 433–436 server settings, 412–416 Beastkit, 448 behavioral profiling, 55 behavior-based virus detection, CSA, 456 Berners-Lee, Tim, 180 black-box tests, 6 black-hat hackers, 5 Blaster worm, 375–376 blind hijacking, 130–131 blind spoofing, 129 BO2K (Back Orifice 2000), 378-384, 388 plug-ins, 380-382 Borghard, Peter, 27 **BoSniffer program, 67** Boson GetPass, 302-303 **Boson RIP Route Generator, 330** breaching internal networks, case study, 238-244 Brown Orifice, 411–412 Brumleve, Dan, 411 brute force attacks, 209 Brutus, 211 detecting, 212, 215 HTTP Brute Forcer, 211 on SOL servers case study, 272, 275-277 detecting, 268 protecting against, 215-216 testing database vulnerability to, 260 Brutus, 211 buffer overflows case study, 476-478 heap buffers, 464 Linux privilege escalation, 466-471 on IIS web servers, 202-203 preventing, 473-475 simple buffer overflow example, 465 stack smashing exploit, 446 stacks, 461 tools for attempting, 566 Windows privilege escalation, 471 BugBear virus, 372-373 bypassing firewalls, 322 ICMP tunneling, 323 Loki ICMP tunneling, 322 bytecode, 466

С

calculating cost of protecting assets, 537–538 candy networks, 49

case studies buffer overflows, 476-478 DoS attacks, 497-499 gaining access with Beast, 433-436 internal networks, breaching, 238-244 password cracking, 316-318 port scanning, 118, 121-122 remotely accessing networks, 342, 345-347 rootkits, 456-457 session hijacking, 168-169, 172-173 SQL server brute force attacks, 272, 275-277 wireless network security, 363-365 cDc (Cult of the Dead Cow), 378 **CDP** (Cisco Discovery Protocol) disabling on routers, 338 testing for vulnerabilities, 324-326 **CERT** (Computer Emergency Response Team), 8 CFAA (Computer Fraud and Abuse Act), 25 **CFML (ColdFusion Markup Language)**, 193 CGI (Common Gateway Interface), 191 character traits of social engineers confidence, 57-58 patience, 56-57 possessing inside knowledge, 59 trust, 58 characteristics of open source software, 11 Chernobyl virus, 369 CIA (confidentiality, integrity and availability), 7 Cisco Guard XT. 493 Cisco IDS 4200 series, detecting session hijacking, 153-156, 160-164 Cisco passwords, cracking, 302-303 **Cisco PIX Firewalls** Flood Defender, 490 securing, 337 **Cisco Traffic Anomaly Detector XT** appliance, 493 CleanIISLog, 222 clear-text passwords, 280 client-based Java, 194 **Code of Fair Information Practices, 25** ColdFusion, 193 commands, SOL, 249 commercial vulnerability scanners, 219 company websites, downloading for offline viewing, 79-80 compiler-based solutions, preventing buffer overflows, 475

compiling NMAP, 105 **Computer Ethics Institute, Ten Commandments** of Computer Ethics, 22-23 Computer Misuse Act of 1990 (U.K.), 24, 31 confidence as social engineer trait, 57-58 confidentiality threats, 7 configuring Ethereal, 145 password settings, 311-312 conformity persuasion, 50 connection strings, testing vulnerability to, 259 connnections, embryonic, 140 conscientious behavior classification (D.I.S.C.), 55 cookie guessing, 205-206 cracking encrypted passwords, 281 tools, 556 creating security policies, 544 spoofed e-mail messages, 65-67 crystal-box tests, 6 CSA (Cisco Security Agent), 455 customer impersonation, 69-70 cybercrime, 23

D

D.A.D. (disclosure, alteration, and destruction) attacks, 7 D.I.S.C. profile, 55 data dictionary, 250 database attacks detecting, 266 tools for performing, 556 databases Microsoft SQL Server, 252 querying, 253 structure of, 252 MySQL, 251 Oracle, 250 protecting against attacks, 270-271 RDBMSs. 249 vulnerabilities, testing, 254-260 susceptibility to attacks, 249 Datapool. 486 **DAWN Security Systems, fictitious penetration** test of LCN, 505 covering tracks, 524

follow-up, 530 gaining access, 512-517, 520, 523 information gathering, 504, 507-510 maintaining access, 524 planning the attack, 503 sample report, 524-529 scanning and enumeration, 510-512 **DDoS (Distributed Denial of Service) attacks, 482 DDoSPing tool**, 492 default SSIDs as security risk, 351 defending against social engineering attacks, 71 defining scope of testing, 6, 36 detecting backdoor applications, 423 brute force attacks, 212, 215 database attacks, 266 directory traversals, 226-228 DoS attacks, 489 with appliance firewalls, 490 with host-based IDSs. 490 with signature-based network IDSs, 490, 492 password-cracking attacks, 305-307 from physical access, 308 within system log files, 306 scans, 109 server attacks, 452 session hijacking, 143-144 with Cisco IDS 4200 series sensors, 153-156. 160-164 with packet sniffers, 145 Trojans applications, 423 web attacks, 225 directory traversals, 226–228 Whisker attacks, 228–231 wireless network attacks DoS attacks, 358 MAC address spoofing, 358 on unprotected WLANs, 357 rogue APs, 358 unallocated MAC addresses, 359 devices, 324, 333 routers, testing for vulnerabilities, 324-332 switches, 111–112 testing for vulnerabilities, 333-337 DHTML (Dynamic HTML), 181 DilDog, 378 dipole antennas, 350

directory traversals, detecting, 226-228 disabling unnecessary router services, 338 disaster recovery policies, 543 discovering firewall configurations through firewalking, 321 with ACK scan, 321 DMZ (demilitarized zone), securing network architecture, 237 documentation Appendixes, 44 Executive Summary, 40, 44 sample, 41 Project Scope, 42 Results Analysis, 42-43 domain model. 448 dominant behavior classification (D.I.S.C.), 55 Donald Dick, 390-393 DoS (denial of service) attacks, 21, 481 case study, 497-499 DDoS. 482 detecting, 489 with appliance firewalls, 490 with host-based IDSs. 490 with signature-based network IDSs, 490-492 detecting on wireless networks, 358 Fraggle attacks, 485 LAND attacks, 485 Ping of Death, 483-484 preventing, 493 through application hardening, 497 through network hardening, 494-496 protocol exceptions, 481 Smurf attacks, 484 SYN floods, 486 tools for executing, 486, 566-569 Datapool, 486 Hgod, 489 Jolt2. 488 downloading websites for offline viewing, 79 **DSSS (Direct Sequence Spread Spectrum), 350** DStumbler, 355 DTD (Document Type Definition), 183–184 dumb scans, 101 dumpster diving, 308 obtaining company information, 59

Ε

EAPOW (Extensible Authentication Protocol over Wireless), 352 e-commerce, 198 EDGAR (Electronic Data Gathering, Analysis, and Retrieval), 78, 87 educating employees about password cracking, 315-316 EIP (extended instruction pointer), 202 elements (HTML), 180 elevation techniques, 446 for Microsoft Windows, 449 irix-login.c exploit, 447 rpc.statd exploit, 446-447 stack smashing exploit, 446 Elkern virus, 373 e-mail impersonation, 64-68 malware attachments, 67 e-mail policies, 541 embryonic connections, 140 employees impersonating, 60 tech support, impersonating, 61-62 telecommuter phone numbers, obtaining, 61 enabling access auditing, 266 encrypted passwords, 281 end-user impersonation, 69 enforcing standards for wireless networks, 362 EPHI (electronic public health information), 29 erasing evidence stage of attacks, 14 passwords, 280 ESP (extended stack pointer) registers, 462 Ethereal configuring, 145 monitoring session hijacking attacks, 147, 151 - 153ethical hackers, 5 **European Council Convention on Cybercrime, 23** evading IDSs, 323 example penetration test, LCN, 501-517, 520, 523-530 examples of buffer overflows Linux privilege escalation, 466-471 Windows privilege escalation, 471 of scan detection, 112 FIN scans, 115

NULL scans, 115 OS guessing scans, 117–118 SYN scans, 114 TCP Connect() scans, 113 Xmas tree scans, 115 of simple buffer overflows, 465 execiis-win32.exe, 221 executing DoS attacks, 486 Datapool, 486 Hgod, 489 Jolt2, 488 Executive Summary, 40-41, 44 expanding number of security threats, reasons for administrator trust, 13 availability of hacking tools, 10-11 business partnerships, 13 complexity of networks, 10 frequency of software updates, 10 hacktivism, 13 industry regulations, 12 marketing demands, 12 nature of open source, 11 proliferation of viruses and worms, 9 reliance on Internet, 11 unmonitored telecommuters and mobile users, 12 WLANs, 9 expiration dates of passwords, modifying, 312 exploits hidden fields, 207-209 zero-day, 8 extended stored procedures, 258, 272 external JavaScript, 185 extra fun tab (SubSeven), 411

F

fictitious penetration test of LCN, 503, 505 covering tracks, 524 follow-up, 530 gaining access, 512–517, 520, 523 information gathering, 504, 507–510 maintaining access, 524 planning the attack, 503 sample report, 524–529 scanning and enumeration, 510, 512 file extensions for web languages, 178 file permissions, UNIX, 445 FIN scans, 100 fingerprinting, 106 firewalking, discovering firewall configuration, 321 firewalls bypassing, 322 ICMP tunneling, 323 Loki ICMP tunneling, 322 discovering configuration through firewalking, 321 securing, 337 **FISMA (Federal Information Security** Management Act), 30 Flood Defender, 490 footprinting, 108, 501 form-based authentication, 216 form-based HTTP authentication, 210 four-factor security, 279 fport, 428 Fraggle attacks, 485 fun manager tab (SubSeven), 411 FuX0red, 398 fuzzy matching, 107

G

general-purpose registers, 462 GetPass, 302–303 GLB (Graham-Leach-Bliley) act of 1999, 29 GNU (GNUs not UNIX), 11 Google.com as hacking tool, 224 Gosling, James, 193 GPSMAP, 356 grading passwords with L0phtcrack, 295 gratuitous ARPs, 138 gray-box testing, 6, 31 guest accounts (Microsoft SQL Server), 264

Η

hacking, 5 laws. See legislation non-U.S. laws pertaining to, 31 Novell NetWare, 451 script-kiddies, 11 tools, availability of, 10 hacktivism, 13 hardening switches against ARP attacks, 341 against MAC table flooding attacks, 341

against STP attacks, 341 against VLAN hopping, 341 against VTP attacks, 342 hashing algorithms, 281 Hassell, Riley, 202 heap buffers, 464 Hedley, David, 447 Herzog, Peter, 37 Hgod, 489 hidden field exploit, 207-209 Hide Server. 266 high-gain omni-directional antennas, 350 highly directional antennas, 350 HIPAA (Health Insurance Portability and Accountability Act), 12 history of passwords, modifying, 313 history of wireless networking, 349-350 HK exploit, 449 hoaxes, BugBear virus hoax, 373 honeypots, 17 host reconnaissance, tools, 547, 550-553 host-based IDSs, 110 detecting DoS attacks, 490 HTML, 179 НТТР basic authentication, 210 form-based authentication, 210 tunneling, 323 web server vulnerabilities Apache, 199 IIS, 199–203 **HTTP Brute Forcer, 211 HTTP service** disabling on routers, 338 testing for vulnerabilities, 326 human psychology, behavioral profiling, 55 human-based social engineering, 50 customers, impersonating, 69-70 defending against, 71 e-mail impersonation, 64-68 employees, impersonating, 60 tech support, 61-62 end-users, impersonating, 69 persuasion, types of authority-based, 53 conformity-based, 50 information-based, 54-55 logic-based, 51-52

need-based, 52 reciprocation-based, 53–54 similarity-based, 54 RSE, 70 third parties, impersonating, 62–64 traits of social engineers confidence, 57–58 patience, 56–57 possessing inside knowledge, 59 trust, 58 wetware, 50 Hunt, 134–135 hijacking Telnet sessions, 135 HyperText PreProcessor, 192 Hypnopædia, 299

"I Love You" worm, 370 **ICMP** Ping of Death attacks, 483-484 Smurf attacks, 484 tunneling, 322-323 identifying threats to assets, 537 IDSs (intrusion detection systems), 109, 431 evading, 323 IEV (IDS Event Viewer), viewing session hijacking, 164–165 **IIS Lock Down, 235 IIS web servers** securing, 234-236 vulnerabilities, 199-200 buffer overflows, 202-203 privilege escalation, 201 showcode.asp, 200-201 **IIS Xploit**, 221 impersonating company employees, 60 tech support personnel, 61-62 customers, 69-70 end-users, 69 third parties, 62-64 implementing employee education on password cracking, 315-316 physical protection, 313-314 improvisation, developing social engineering skills, 57

industry regulations as cause for expanding number of security threats, 12 influential behavior classification (D.I.S.C.), 55 **INFORMATION SCHEMA views, 251** information-based persuasion, 54-55 inside knowledge, importance of possessing, 59 integrity threats, 7 IntelliTamper, 222 internal networks, breaching, case study, 238-244 **Internet policies**, 541 interpreted languages, Perl, 187 IPSec, deploying on wireless networks, 353 IPv6 URI parsing heap overflows, 199 irix-login.c exploit, 447 **ISS (Internet Security Scanner), 444** Ivgi, Rafel, 208 I-worm, 373

J

Java, 193 client-based, 194 server-based, 194–195 JavaScript, 185–186 John the Ripper, 285–287 johnny.ihackstuff.com, 224 Jolt2, 488 JScript, 186 Juggernaut, 131–133

K-L

key logging, 308 Kismet, 355 Klez worm, 373 Kouznetsov, Pavel, 194 Krauz, Pavel, 134 Kwyjibo, 371

L0phtcrack, 289–290, 294, 298 LAND attack, 482 LANMAN hashing, 283 LCN (Little Company Network), example penetration test, 501–505 covering tracks, 524 follow-up, 530

gaining access, 512-523 information gathering, 504, 507-510 maintaining access, 524 planning the attack, 503 sample report, 524-529 scanning and enumeration, 510-512 legislation CFAA.25 Code of Fair Information Practices, 25 Computer Misuse Act (U.K.), 24 FISMA.30 Graham-Leach-Bliley act of 1999, 29 non-U.S., 31 Sarbanes-Oxley Act, 30 USA PATRIOT Act, 30 length of passwords, modifying, 312 Lerdorf, Rasmus, 192 library tools, preventing buffer overflows, 475 Linux DoS attacks, executing Spendor Datapool, 486 elevation techniques irix-login.c exploit, 447 rpc.statd exploit, 446-447 stack smashing exploit, 446 **MACOF**, 129 privilege escalation, example of, 466-471 rootkits, 447 Litchfield, David, 260 LiveScript, 185 Local System account (SQL Server), 263 locking out user accounts, 311 logging account logins, 309-310 actions during penetration testing, 31-32 logic attacks, 482 logic persuasion, 51–52 Loki ICMP tunneling, 322 Long, Johnny, 224

Μ

MAC address spoofing, detecting on wireless networks, 358 MAC filtering on wireless networks, 352 MAC table flooding attacks hardening switches against, 341 testing switches for vulnerabilities, 335 **MACOF, 129** maintaining access stage of attacks, 14 malware, 67, 368 markup languages CFML, 193 DHTML, 181 HTML, 181 **XHTML**, 184 XML, 183-184 master database, 252 **MBSA** (Microsoft Baseline Security Analyzer), 270 MD5 checksums, 424 Melissa virus, 371 memory, buffers heap buffers, 464 stacks, 461 memory consumption DoS attacks, 199 Microsoft AD model, 448 domain model, 448 password hashing, 282 LANMAN hashing, 283 Windows hashing, 282 SOL Server, 252 authentication, sysxlogins, 261-262 guest accounts, 264 network libraries, 264-265 ports, 265 Public role, 263 querving, 253 sample databases, 264 service accounts, 263 structure of, 252 Windows elevation techniques, 449 rootkits, 450 mirror technique for gaining employee trust, 58 misuse detection systems, 109 MITM (man-in-the-middle) attacks, 128 preventing on wireless networks, 361 session hijacking blind spoofing, 129 case study, 168-169, 172-173 nonblind spoofing, 128 TCP sequence prediction, 130-131 Mitnick, Kevin, 71, 139–140 session hijacking of Tsutomu Shimomura's computer, 139-140, 143

modifying password settings, 311–312 monitoring ports, 424–426, 429 session hijacking with packet sniffer, 145 morphing attacks, 324 mutating attacks, 324 MyDoom worm, 373 MySQL, 251 databases structure, 251 INFORMATION_SCHEMA views, 251 structure of, 251

Ν

NASL (Nessus Attack Scripting Language), 440 NAT (Network Address Translation), configuring, 347 NDS (Novell Directory Services), 450 need for penetration testing, 8-9 need-based persuasion, 52 Nessus, 440 NetCat, 217-218 shoveling remote shells, 395-397 surreptitious installation of, 74 NetRecon, 445 Netstat, 426-427 NetStumbler, 354 network architecture, securing, 237 network attacks, tools for performing, 557 network hardening, preventing DoS attacks, 494-496 network libraries, 264–265 network-based IDSs, 110 networks, remote access, case study, 342, 345-347 newsgroups, 87 NICNAME, 91 NMAP, 22, 102 compiling, 105 switches, 103-105 nonblind spoofing, 128 non-executable stack, preventing buffer overflows, 475 non-U.S. laws pertaining to hacking, 31 NOPs (No Operation) commands, 464 NovelFFS (Novel Fake File Server), 451 Novell NetWare, 450 hacking, 451 NDS.450 rights, 450-451

NSLookup, 89–92 NT/2000 Rootkit, 395 NULL scans, 99–100 Nutcracker, 298–299

0

O'Keefe, Brett, 27 Oak. 193 obtaining access stage of attacks, 14 obtaining telecommuter phone numbers, 61 **OECD** (Organization for Economic **Co-Operation and Development)**, 24 offline viewing of websites, 79 omni-directional antennas, 350 one factor authentication, 279 opcode, 466 open source software characteristics, 11 **OpenBSD** systems, inadvertant DoS attacks on. 22 open-source vulnerability scanners, 219 operating systems fingerprinting, 106 securing, 232-234 stack fingerprinting, 106 UNIX, salts, 282 Oracle databases, 250 **Orphan pages**, 79 **OSSTMM (Open-Source Security Testing** Methodology Manual), 35–39, 503 out-of-sequence packets, 130

Ρ

packet sniffers, 281 detecting session hijacking, 145 Ethereal, monitoring session hijacking attacks, 147, 151–153 packets, out-of-sequence, 130 Pandora, 451 Passive reconnaissance, 78 passive scanners, Kismet, 356 passive session hijacking, 127 password cracking attacks, detecting, 305–308 brute force attacks *Brutus, 211*

detecting, 212, 215 HTTP Brute Forcer, 211 protecting against, 215–216 case study, 316-318 employee education, implementing, 315-316 protecting against, 309-314 salts, 282 utilities. 556 Boson GetPass. 302–303 Hypnopædia, 299 John the Ripper, 285-287 L0phtcrack, 289-290, 294, 298 Nutcracker, 298-299 pwdump, 277 pwdump3, 287-288 RainbowCrack, 303-304 Snadboy Revelation, 300 password hashing, 280 on Microsoft systems, 282-283 on UNIX systems, 284 password policies, 542 passwords. See also password cracking brute force attacks, 209 detecting on SQL servers, 268 encrypted, 281 erasing, 280 hidden field exploit, 207, 209 securing on routers, 338-340 testing for vulnerabilities, 328 patience as social engineer trait, 56–57 penetration tests preparing for, 16-17 vendors, selecting, 14-16 Perl (Practical Extraction and Report Language), 187-188 permissions, UNIX, 445 assigning to root user, 445 elevation techniques, 446-447 persuasion authority-based persuasion, 53 conformity persuasion, 50 information-based persuasion, 54-55 logic persuasion, 51-52 need-based persuasion, 52 reciprocation-based persuasion, 53-54 similarity-based persuasion, 54 phishing, 67, 203-205 phone numbers of telecommuters, obtaining, 61

PHP (Hypertext Preprocessor), 251 PHP (Personal Home Page), 192 Phrack Magazine, 131 physical access policies, 543 physical protection, implementing, 313-314 PictureClock.class, 194 Ping of Death attacks, 483-484 PipeUpAdmin, 449 plain-text passwords, 280 plug-ins, BO2K, 380-382 port scanning, 96-97 ACK scans, 100 case study, 118-122 dumb scans, 101 FIN scans, 100 inadvertant DoS attacks, 22 NMAP, 102 NULL scans, 99-100 SYN scans, 99 TCP connect() port scans, 98 Xmas-Tree scans, 101 ports monitoring, 424-426, 429 on Microsoft SQL Server, 265 preparing for penetration testing, 16-17 security policies, 544 preventing attacks on wireless networks, 359, 362 MITM attacks, 361 backdoor applications, 432-433 buffer overflows, 473-475 DoS attacks, 493 through application hardening, 497 through network hardening, 494-496 server attacks, 452-455 Trojan horse applications, 432–433 privilege escalation on IIS web servers, 201 privileged exec mode, 302 **Project Scope**, 42 protecting against brute force attacks, 215-216 against database attacks, 270-271 against password-cracking attacks, 309-312 against session hijacking, 167 against social engineering attacks, 71 protocol exceptions, 481 PS/SQL (Procedural Language/Structured Query Language), 250

Public Role (Microsoft SQL Server), 263 pwdump, 277 pwdump3, 287–288

Q-R

querying Microsoft SOL Servers, 253 Oracle databases, 250 rainbow tables, 303 RainbowCrack, 303-304 RAT tools, Tini, 389 **RDBMSs (Relational Database Management** Systems), 249 Microsoft SQL Server, 252 authentication, 261-262 guest accounts, 264 network libraries, 264-265 ports. 265 Public Role, 263 querying, 253 sample databases, 264 Service Accounts, 263 structure of, 252 MySQL, 251 Oracle, 250 vulnerabilities, testing, 254 brute force attacks, 260 connection strings, 259 SQL injection, 256 system stored procedures, 257 reassessment principle, 24 reciprocation-based persuasion, 53-54 reconnaissance attacks, 13 active host reconnaissance NSLookup/Whois lookups, 89–92 SamSpade, 92–94 Visual Route, 95 footprinting, 108 registers, 462 ESP registers, 462 general-purpose, 462 special-purpose application, 464 regression testing, 7 regulatory laws, 28 remote access to networks, case study, 342, 345-347

remote administration Trojans, Beast, 412 client configuration, 417-419, 423 server settings, 412-416 remote port monitoring, 429 remote shell utilities NetCat, 217-218 shoveling, 395-397 remote-access policies, 542 remote-access Trojans, Donald Dick, 390, 393 remote-administration trojans, detecting, 423 required topics in security policies, 538 **Results Analysis**, 42–43 **Revelation**, 300 rights (Novell NetWare), 450-451 **RIP Route Generator, 330** risk analysis, 12 risk assessment, performing, 536 company acceptance, gaining, 538 cost of protecting assets, calculating, 537-538 threats to assets, identifying, 537 rogue APs, detecting on wireless networks, 358 root access, obtaining on Linux-based machines irix-login.c exploit, 447 rpc.statd exploit, 446-447 stack-smashing exploit, 446 root user permissions, assigning, 445 rootkits, 395, 447 case study, 456-457 for Microsoft Windows, 450 routers, 324 CDP disabling, 338 testing for vulnerabilities, 324-326 HTTP service disabling, 338 testing for vulnerabilities, 326 passwords securing, 338–340 testing for vulnerabilities, 328 routing protocols, testing for vulnerabilities, 329-332 securing, 338 routing protocols, testing for vulnerabilities, 329-332 rpc.statd exploit, 446-447 RSE (reverse social engineering), 70 Russinvoch, Mark, 429

S

SAINT (Security Administrators Integrated Network Tool), 441 salts, 282 SAM file, 276 sample databases on Microsoft SQL Server, 264 sample Executive Summary, 41 sample penetration test report, 524-529 SamSpade, 92-94 Sanfilippo, Salvatore, 101 Sapphire worm, 376–377 SARA (Security Auditor's Research Assistant), 442-443 Sarbanes-Oxley Act, 30 Sasser worm, 9, 377 scan detecting, 109 examples, 112 FIN scans, 115 NULL scans. 115 OS guessing scans, 117–118 SYN scans, 114 TCP Connect() scans, 113 Xmas tree scans, 115 scanners, 430-431 scanning stage of attacks, 14 scope of testing, defining, 6, 36 scripting languages ASP. 188-190 JavaScript, 185-186 JScript, 186 Perl. 187-188 PHP. 192 VBScript, 186-187 script-kiddies, 11 securing firewalls, 337 network architecture, 237 operating system, 232-234 routers, 338-340 web server applications Apache, 236 IIS, 234-236 website design, 236 security policies, 7 authorship, 540 backup policies, 543 cost of protecting assets, calculating, 537-538

creating, 544 disaster recovery policies, 543 e-mail policies, 541 gaining company acceptance, 538 Internet policies, 541 password policies, 542 physical access policies, 543 remote access policies, 542 required topics, 538 threats to assets, identifying, 537 trust model, 540 types of, 541 selecting penetration testing vendor, 14-16 semi-directional antennas, 350 server attacks detecting, 452 preventing, 452-455 server penetration, tools for performing, 562–565 server-based Java, 194-195 servers, honevpots, 17 service accounts, on Microsoft SQL Server, 263 session hijacking, 36, 127 ACK storms, 137-138 blind spoofing, 129 case study, 168-169, 172-173 detecting, 143-145 with packet sniffers, 145 detecting with Cisco IDS, 153-156, 162-164 Kevin Mitnick's attack on Tsutomu Shimomura's computer, 139-140, 143 monitoring with Ethereal, 147, 151-153 nonblind spoofing, 128 protecting against, 167 TCP sequence prediction, 130-131 utilities, 553 Hunt, 134-135 Juggernaut, 131-133 T-Sight, 136 watching, 164-165 TTY-Watcher, 136 session replays versus session hijacking, 128 Shimomura, Tsutomu, 139 shoveling remote shells, 395-397 showcode.asp, 200-201 signature-based IDSs, evading, 323 detecting DoS attacks, 490-492 signatures, detecting session hijacking, 155-156, 160, 164 similarity-based persuasion, 54

Simon, William, 71 simplex connection hijacking, 132 single-server e-commerce architecture, 198 Site Security Handbook, 535 Slammer worm, 376-377 SMBdie, 498 Smith, David, 27 Smurf amplifiers, 485 Smurf attacks, 484–485 **Snadboy Revelation, 300** social engineering, 6, 36, 308 behavioral profiling, 55 case study, 72-75 defending against, 71 e-mail impersonation, 64-68 employees, impersonating,60 tech support, 61-62 end-users, impersonating, 69 human-based, 50 customers, impersonating, 69-70 persuasion, types of authority-based persuasion, 53 conformity persuasion, 50 information-based persuasion, 54–55 logic persuasion, 51–52 need-based persuasion, 52 reciprocation-based persuasion, 53-54 similarity-based persuasion, 54 **RSE**, 70 technology-based, 49 third parties, impersonating, 62-64 traits necessary for confidence, 57-58 patience, 56-57 possessing inside knowledge, 59 trust, 58 user group meetings, 88 web page spoofing, 203-205 wetware, 50 witness consultants as coaches, 58 sockets, 196 software, open source characteristics of, 11 SOX (Sarbanes-Oxley) Act, 30 spacefiller viruses, 369 SPAN (Switched Port Analyzer), 129 special-purpose application registers, 464 Spendor Datapool, 486 spoofed e-mail messages, 64

SOL (Structured Ouery Language), 247 brute force server attacks, case study, 272, 275 - 277commands, 249 master database, 252 servers brute force attacks, detecting, 268 system stored procedures, 269 SQL injection, 236, 270 testing vulnerability to, 256 SOL Slammer worm, 265, 376-377 SQLPing2, 256 SSIDs (service set identifiers), 351 SSL infinite loops, 199 stack fingerprinting, 106 stack smashing exploit, 446 stacks, 461 non-executable, preventing buffer overflows, 475 stages of attacks erasing evidence, 14 maintaining access, 14 obtaining access, 14 reconnaissance, 13 scanning, 14 standards for wireless networks, enforcing, 362 stored procedures, 257, 269 extended, 272 STP (Spanning Tree Protocol) hardening switches against attacks, 341 testing switches for vulnerabilities, 334 structure of Microsoft SQL Servers, 252 of MySQL databases, 251 of Oracle databases, 250 StumbVerter, 354 SubSeven, 398, 401-403, 406, 409-410 superusers, assigning permissions to, 445 susceptibility of databases to attack, 249 switches, 111-112 ARP attacks, hardening against, 341 MAC table flooding attacks, hardening against, 341 NMAP, 103-105 STP attacks, hardening against, 341 testing for vulnerabilities, 333 via ARP attacks, 335 via MAC table flooding, 335 via STP, 334

via VLAN hopping, 333–334 via VTP attacks, 336–337 VLAN hopping, 341 VTP attacks, hardening against, 342 symptoms of session hijacking, 143–145 SYN floods, 481, 486 SYN scans, 99 system log files, detecting password-cracking attacks, 306 system stored procedures, 257–258 system tablespace, 250 sysxlogins, 261–262

Т

tablespaces, 250 TCP embryonic connections, 140 sequence prediction, 130-131 session hijacking, 36 TCP Connect() scans, 98 TCPView, 429 tech support personnel, impersonating, 61-62 technology-based social engineering, 49 telecommuters, remote access policy, 542 **Teleport Pro, 81** Telnet sessions, hijacking example, 135 temporal response analysis, 107 Ten Commandments of Computer Ethics, 22-23 testing **RDBMS** for vulnerabilities, 254 brute force attacks, 260 connection strings, 259 SQL injection, 256 system stored procedures, 257 routers for vulnerabilities, 324 CDP. 324-326 HTTP service, 326 passwords, 328 routing protocols, 329–332 switches for vulnerabilities. 333 via ARP attacks, 335 via MAC table flooding, 335 via STP, 334 via VLAN hopping, 333-334 via VTP attacks, 336-337 testing reports Appendixes, 44

Executive Summary section, 41, 44 Project Scope section, 42 Results Analysis section, 42-43 tests black-box tests, 6 crystal-box, 6 gray-box, 6 white-box tests, 6 third-party impersonation, 62-64 threats, 7 availability threats, 7 confidentiality threats, 7 integrity threats, 7 tiered e-commerce architecture, 198 tiger teams, 5 time bomb viruses, 369 Tini, 389 **Titanic syndrome**, 8 TMRC (Tech Model Railroad Club), 5 TOE (target-of-evaluation), 6 tools backdoor applications, 560-562 for attempting buffer overflows, 566 for attempting DoS attacks, 566-569 Datapool, 486 Hgod, 489 Jolt2, 488 for performing database attacks, 556 for performing network attacks, 557 for performing server penetration, 562-565 for performing web server attacks, 554-555 for wireless network penetration, 559 hacking tools, availability of, 10 host reconnaissance, 547, 550-553 password cracking, 556 session hijacking, 553 vulnerability scanners ISS. 444 Nessus, 440 NetRecon, 445 SAINT, 441 SARA, 442-443 traits of social engineers confidence, 57-58 patience, 56-57 possessing inside knowledge, 59 trust, 58

Trojan applications, 37, 67, 367, 560-562 Beast, 412 client configuration, 417-419, 423 gaining access with, case study, 433–436 server settings, 412–416 BO2K, 378-388 plug-ins, 380-382 Brown Orifice, 411-412 detecting, 423 Donald Dick, 390, 393 scanner software, 430-431 SubSeven, 398-403, 406, 409-410 trust as social engineer trait, 58 trust model, 540 T-Sight, 136 T-SOL (Transact-SOL), 253 **TTY Watcher**, 136 tunneling ICMP tunneling, 323 Loki ICMP tunneling, 322 two-factor security, 279 Type-1 wireless, 353

U

unallocated MAC addresses, detecting on wireless networks, 359 unethical practices, free penetration testing, 32 UNIX elevation techniques, 446 irix-login.c, 447 rpc.statd exploit, 446-447 stack smashing exploit, 446 password-cracking utilities, Nutcracker, 298-299 password hashing, 284 permissions, 445 assigning to root user, 445 rootkits, 447 salts, 282 UrlScan, 235-236 **USA PATRIOT act, 30 USENET newsgroups**, 87 user accounts, locking out, 311 user exec mode, 302 user group meetings, 88 utilities

backdoor applications, 560, 562 CleanIISLog, 222 execiis-win32.exe, 221 for attempting buffer overflows, 566 for attempting DoS attacks, 566-569 for attempting network attacks, 557 for server penetration, 562-565 for wireless network penetration, 559 fport, 428 host reconnaissance, 547, 550-553 IIS Xploit, 221 IntelliTamper, 222 NetCat, 217-218 Netstat, 426-427 packet sniffers, 281 password-cracking Boson GetPass. 302-303 Hypnopædia, 299 John the Ripper, 285-287 L0phtcrack, 289-290, 294, 298 Nutcracker, 298–299 Pwdump3, 287-288 RainbowCrack, 303-304 Snadboy Revelation, 300 session hijacking, 553 TCPView, 429 vulnerability scanners, 218 commercial, 219 open-source, 219 Xprobe2, 107

V

VBScript, 186–187 vendors of penetration testing, selecting, 14–16

views (MySQL), INFORMATION_SCHEMA, 251 viruses, 9, 368. See also worms BugBear, 372–373 Chernobyl, 369 construction kits, 369 Melissa, 371 Sasser virus, 9 scanner software, 430–431 Visual Route, 95 VLAN hopping hardening switches against, 341 testing switches for vulnerabilities, 333-334 VTP attacks hardening switches against, 342 testing switches for vulnerabilities, 336-337 vulnerabilities, 7 of Apache HTTP Web Servers, 199 of databases to attack. 249 of IIS web servers, 199-200 buffer overflows, 202-203 privilege escalation, 201 showcode.asp, 200-201 of RDBMSs, testing, 254-260 vulnerability scanners, 218, 439 commercial, 219 ISS, 444 Nessus, 440 NetRecon, 445 open-source, 219 SAINT, 441 SARA, 442-443 tests performed, 440 Whisker attacks, detecting, 228-231

W

W32.CIH.Spacefiller, 369 W32.Slammer worm, 376–377 W32/BugBear virus, 372-373 W32/Klez worm, 373, 375 war dialing, 86 war driving, 353 war flying, 353 war pedaling, 353 war sailing, 353 war walking, 353 web attacks detecting, 225 directory traversals, detecting, 226-228 web languages ASP, 188-190 CGI, 191 ColdFusion, 193 DHTML, 181 file extensions, 178 HTML, 179

Java, 193 client-based, 194 server-based, 194-195 JavaScript, 185-186 JScript, 186 Perl, 187-188 PHP, 192 VBScript, 186-187 **XHTML**, 184 XML, 183-184 web pages hidden fields, exploiting, 207-209 spoofing, 203-205 tools for performing, 554-555 web servers Apache, 11 applications, securing, 236 vulnerabilities, 199 attacks on, tools for performing, 197, 554-555 IIS applications, securing, 234-236 vulnerabilities, 199-203 web-based authentication attacks, 197 websites, 196-197 configuring NAT, 347 downloading for offline viewing, 79 Google.com as hacking tool, 224 **OECD**, 24 orphan pages, 79 securing, 236 sockets, 196 WEP (Wired Equivalency Protocol), 9, 352 WEPCrack, 357 wetware, 50 Wget, 79 Whisker attacks, detecting, 228-231 white-box tests, 6 white-hat hackers, 5 Whois lookups, 89–92 Windows elevation techniques, 449 HK exploit, 449 PipeUpAdmin, 449 hashing, 282 password-cracking utilities, Hypnopædia, 299 privilege escalation, example of, 471 rootkits, 450 wireless networks 802.1x port security, 352

access points, 350 attacks detecting, 357 preventing, 359-362 DoS attacks, detecting, 358 DSSS, 350 history of, 349-350 IPSec, 353 MAC address spoofing, detecting, 358 MAC filtering, 352 penetration testing tools, 559 AiroPeek NX, 357 AirSnort, 357 DStumbler, 355 GPSMAP, 356 Kismet, 355 NetStumbler, 354 StumbVerter, 354 WEPCrack, 357 rogue APs, detecting, 358 security, 351 case study, 363-365 SSIDs. 351 standards, enforcing, 362 Type-1, 353 unallocated MAC addresses, detecting, 359 war driving, 353 WEP, 352 witness consultants as social engineering coaches, 58 WLANs (wireless LANs), 9 worms, 9, 368 "I Love You," 370 Blaster, 375-376 MyDoom, 373 Sasser, 377 W32/Klex, 373-375

X-Y-Z

XHTML, 184 Xmas-Tree scans, 101 XML, 183–184 Xprobe2, 107

zero-day exploits, 8 zones, 90